
VALDOSTA STATE

FOOTBALL 1991





Football Coaching Staff	1
Football and Athletic Staff	1
Valdosta State at a Glance	1
The Coaches	3
Blazers on the Road	11
1991 Outlook	_12
Cavan Assesses the 1991 Blazers	_14
Valdosta State Depth Chart	_16
The Players	_17
1991 Rosters	_30

1991 Signees	31
The Blazer Girls	32
Valdosta State Lettermen	34
The Opponents	35
A Look Back	41
The Records	47
The Gulf South Conference	53
Valdosta State College	56
1991 Schedule of Opponents	IBC



DAVID McKNIGHT Asst. Head Coach 0: (912) 333-5844 H: (912) 242-5577





STEVE ROBERTS SID 0: (912) 333-5890



Faculty Rep

H: (912) 242-7413

BOBBY TUCKER



H: (912) 244-6560



MARLIOU BUTLER Football Secretary

THE STAFF


ATHIFTIC STAFF

ATHLETIC ST	AFF	
	Telep	
Position/Name	Office	Home
Faculty Athletic Rep		
Bobby Tucker	_333-7161	794-3649
Athletic Director,		
To Be Named	_333-5890	
Secretary,		
Kathie Gardner	_333-3890	247-7247
PE/Athletics		
Department Head		
Dr. John Merriman	_333-7161	242-8612
Secretary, Gayle Brooks	_333-7161	247-0389
Baseball, Tommy Thomas _	333-5890	242-2577
Assistant, Bart Shuman	_333-7161	
Basketball (Men)		
James Dominey	_333-5890	242-0752
Assistant, Rick Stukes	_333-5890	244-4790
Basketball (Women)		
Charles Cooper	_333-5890	244-5979
Assistant,		
Sherry Schumann	_333-7161	241-7804
Cross Country, Brett Martin	333-5890	245-8411
Equipment, Film		
Larry Lampert	_3335844	244-7188
Football, Mike Cavan	_333-5844	247-5117
Secretary, Marilou Butler		242-4726
Golf, Nicky Balanis	_247-0430	247-4033
Softball, Ron Durante	_333-5461	244-9401
Sports Information		
Steve Roberts	_333-5890	244-6560
Tennis, John Hansen	_333-5890	244-4790
Ticket Manager		
Marilou Butler (football) _	_333-5844	242-4726
Kathie Gardner		
(basketball, baseball)	_333-5890	244-7247
Trainer, Jim Madaleno	333-7161	241-0516
Assistant, Bobby Tucker _	333-7161	794-3649

FOOTBALL STAFF

Head Coach	Mike Cavan
Alma Mater Collegiate Record	Georgia, 1972
Collegiate Record	31-19-1, 5 years
Office Phone	(912) 333-5844
Home Phone	(912) 247-5117
Best Time to Call	
Administrative Assistant	Bill England
Assistant Coaches	
David McKnight,	
Georgia 1970	Offensive Coordinator
Bill Hyde,	
Samford, 1967	Defensive Coordinator
David Elsenrath,	
Missouri-Rolla 1985	Offensive Line
Eric Schumann,	
Alabama 1977	Secondary
David Napert,	
Troy State 1982	Defensive Line
David Dean,	
Georgia State 1987	Wide Receivers
Jim Dye,	
Georgia Southern 1986	Offensive Line
Marvin McGhee,	
Lenoir-Rhyne, 1987	Linebackers
Sports Information Director	Steve Roberts
Graduate Assistant	
Athletic Trainer	Jim Madaleno
Assistant Trainer	
Equipment Manager	Larry Lampert
Football Secretary	Marilou Butler

Valdosta State head coach Mike Cavan is surrounded by the 1991 senior class in this year's cover photo. They are Dexter Holiday, #7, Will O'Steen, #61, Reginald Davis, #21, Danny Metcalf, #45, John Kenny, #56, Scott Long, #84, Eric Luke, #6, Brian Chestnutt, #15, and Ramon Allen, #29.



Greg McIlvain Valdosta Times sports P.O. box 968 Valdosta, GA 31603 912/244-1880

Mike Grubb Valdosta Times sports P.O. Box 968 Valdosta, GA 31603 912/244-1880

Sports Director WVGA-TV Sports P.O. Box 1588 Valdosta, GA 31603 912/242-4444

Vernon Arnold WJEM Sports P.O. Box 368 Valdosta, GA 31603 912/242-1565

College Writer Sports Department P.O. Box 1949-F Jacksonville, FL 32231 904/359-4246

Sports Editor The Spectator Valdosta State College Valdosta, GA 31698 912/333-5685

Bill Muntz Communication Arts Valdosta State College Valdosta, GA 31698 912/333-7156

Earnest Reese Sports Department P.O. Box 4689 Atlanta, GA 30302 404/526-5794

College Writer Sports Department P.O. Box 4167 Macon, GA 31213 912/744-4302

Scott Atwell WCTV-TV Sports P.O. Box 3048 Tallahassee, FL 32303 904/893-2126

Sports Editor Times-Enterprise Sports P.O. Box 650 Thomasville, GA 31792 912/226-2400

Wayne Grandy Observer Sports P.O. Box 889 Moultrie, GA 31776 912/985-4545

Mark Holland Gazette Sports P.O. Box 708 Tifton, GA 31794 912/382-4321

Paul McCorvey Herald Sports P.O. Box 48 Albany, GA 31703 912/888-9305

Jim Wallace WALB-TV Sports P.O. Box 3130 Albany, GA 31708 912/883-0154

PRESS BOX

Martin Stadium, the football home of Valdosta State's Blazers, is topped on the west side by a long, narrow press row with adequate seating for writers, broadcasters, game officials and film crews. Some game filming may be done from a platform at the top of the east stands.

opponents are charged a \$50 fee. The visiting radio phone number as well as a trouble number will be given on request.

SCOUTS

Requests for scouting credentials should be made directly to Steve Roberts, SID, early during the week of the game to be scouted.

TO THE WORKING MEDIA

PRESS BOX SERVICES

Standard services are provided for media personnel—flip cards, cumulative statistics, media guides, programs, play-by-play accounts at the conclusion of each quarter, abbreviated statistics at halftime and complete final statistics as soon as possible at the end of the game. Ample telephone service is available. Soft drinks and a sandwich will be served.

MEDIA CREDENTIALS

Contact Steve Roberts, SID, for press passes as far in advance as possible. Passes will be mailed if time permits. If not, they will be left at the Will Call table at the northwest corner of Martin Stadium. The passes will be at the Will Call table an hour and a half before kickoff.

MEDIA PARKING

Parking for the media is available near the west and northwest gates at Martin Stadium. No parking sticker is necessary.

RADIO

Valdosta State has a spot reserved along press row for the Blazer Football Network. A modular plug phone line on press row is provided the official broadcast team of the opponent for each game. The visiting radio crew should obtain permission and credentials in advance from Steve Roberts, SID. Gulf South Conference opponents are provided the phone line at no charge. Other

OFFICES

Offices of all football coaches are located in the old gymnasium, which also houses the football fieldhouse and ticket office. All other athletic offices, including the sports information office, are located in the physical education complex.

Sports Information Mailing Address:

Steve Roberts
Sports Information Director
Athletic Department
Valdosta State College
Valdosta, GA 31698

CREDITS

Writer/Editor ____

Design & Type _____Vision Marketing, Inc. Tallahassee, FL ___Colson Printing Co. Printing _____ Valdosta, GA Derek Pickup Photographers ___ (Valdosta State) Paul Leavy and Mike Tanner (Valdosta Daily Times) Perry McIntyre (freelance, Atlanta) Ken Klanicki (freelance, Valdosta) Action Sports of America Bill England

Steve Roberts

(VSC football office)

Many thanks to all the photographers for their time and talent which produced the photos in this media guide.





Mike Cavan, Head Football Coach

avan Thumbuais

Born: April 15, 1948 (age 43) Hometown: Thomaston, Ga. Education: Robert E. Lee High School, Thomaston, Ga.; University of Georgia (B.S. Ed.) Coaching Experience: University of Georgia, freshman assistant, 1973-74; offensive backfield 1975-85; coach, Valdosta State College, associate athletic director and head football coach, 1986. Reli-Affiliation: gious Methodist. Hobbies: Golf, hunting, fishing. Family: Wife, Becky; two children, Michael, 16, Mima, 13.

The Cavans: Michael, Becky and Mike (sitting), and Mima.



MIKE CAVAN

Mike Cavan is preparing for his sixth season as head football coach at Valdosta State, and he has taken some steps that could make it a banner year for a program about to complete its first decade.

He has compiled a solid 31-19-1 record over five years. Of those 51 games only 23 have been played at home, and Cavan believes the road has taken its toll in some instances. For only the second time in VSC football history the Blazers will play at home more than on the road, a lot more. Seven home games dot the 1991 schedule, and even if Cavan can find an 11th game for this year's slate his club will travel only four times.

have a shot at the national title you have to be one of the top 16 at the end of the year."

A native of Thomaston, Cavan was an all-round athlete at Robert E. Lee High School where he played for his father, Jim, one of the all-time great high school coaches in the state. His senior season he made all-state and was named the Atlanta Touchdown Club's player of the year.

His 20-year association with the University of Georgia began when he joined the Bulldogs in the fall of 1967 as a quarterback. As the starting signal caller in 1968, 1969 and 1970, Cavan led the Bulldogs to the Southeastern Conference championship as a sophomore and was named to the all-SEC

HEAD COACH

Cavan is looking for a Sept. 7 game because as the schedule now stands the Blazers will open with I-AA Central Florida at home on Sept. 14, and the VSC boss would like to play one time before that.

"For the first time since I've been here I believe we have a schedule that is favorable. Central Florida is a very tough opener and they play twice before coming here which makes it even tougher. That's the reason we're looking for another game. But even if we don't find one we will have four straight home games to start the season, which should be to our advantage."

Cavan's impact on the Gulf South Conference, which has produced four national champions in football since it was founded in

1971, has been impressive. His five teams have finished second, third and fourth three times, winning 25 of 40 games in that span. Although he has made the Blazers a consistent upper division team, he is yet to win a championship or advance to the playoffs.

"Sure, the conference championship is what it's all about. Winning the conference gets you an automatic bid to the playoffs, and to Sophomore team by The Associated Press and was chosen SEC Sophomore of the Year by the Jacksonville Journal, outpolling such stars as Archie Manning of Ole Miss and Scott Hunter of Alabama. He also made the Atlanta Constitution All-South team.

In that great sophomore season, Cavan piled up over 1700 yards in total offense, leading Georgia to an 8-0-2 regular season finish, the SEC crown and a bid to the Sugar Bowl. He passed for nine touchdowns, completing 56 percent of his passes, and ran for four TDs. In his career, Cavan gained almost 3400 yards in total offense and was responsible for 26 touchdowns.

Following his playing career, Cavan worked in real estate in Athens for two years before joining the Georgia coaching staff as a graduate assistant on the freshman team. He was elevated to full-time status as offensive backfield coach in 1975.

An excellent recruiter, Cavan lured all-SEC performers Lindsay Scott, Tommy Thurson, Donald Chumley and Greg Waters to Georgia. His most famous recruit, however, was three-time all-American and Heisman Trophy winner Herschel Walker.

Cavan is married to the former Becky Pittard of Duluth, and they have two children, Michael, 16, and Mima, 13. His sister, Joanie, is a 1968 graduate of Valdosta State.

CAVAN IN THE GEORGIA RECORD BOOK

SEASON RECORDS


Pass Attempts: 207, ranks 5th all-time. Pass Completions: 116, ranks 2nd all-time. Passing Yards: 1619, ranks 2nd all-time. Completion Percentage: 56, ranks 6th all-time. Touchdown Passes: 9, ranks 8th all-time. Most Plays: 309, ranks 6th all-time. Total Offense: 1710, ranks 6th all-time.

CAREER RECORDS

Pass Attempts: 448, ranks 4th all-time. Pass Completions: 229, ranks 4th all-time. Passing Yards: 3216, ranks 4th all-time. Completion Percentage: 51.1, ranks 6th all-time. Touchdown Passes: 20, ranks 5th all-time. Most Plays: 673, ranks 7th all-time. Total Offense: 3381, ranks 6th all-time.



the sidelines; meets the press with Herschel Walker who he recruited Morris, a Blazer defensive end from





DAVID McKNIGHT Assistant Head Coach, Offensive Coordinator

David McKnight
has been on the job
at Valdosta State almost
as long as head coach
Mike Cavan. That's because one of the first
moves Cavan made after taking over a struggling VSC program was

to lure his former Geor-

gia roommate away from the head coaching job at Glynn Academy in Brunswick to coordinate the Blazer offense.

The personable McKnight, who had enjoyed seven winning seasons at Glynn, accepted Cavan's challenge to start from the ground up building an exciting and productive offense, something the Blazers had lacked in three of their first four seasons.

His first four offensive teams rolled up impressive statistics, especially in the passing department and were at or near the top of the conference in passing offense and total offense. But last year's offense struggled, finishing the season eighth in total offense and sixth in the important scoring offense category, prompting McKnight and his staff to go back to the drawing board.

The result last spring was a more option-oriented offense built around a mobile quarterback. The quarterback is Joey Brett, who transferred to VSC last winter from the University of South Carolina. The Blazers had run some option in the past, and Brett simplified the installation of an expanded option offense.

On the field McKnight works primarily with the quarterbacks, and he came away from spring practice very enthusiastic about the play of the new VSC quarterback.

"Joey is a remarkable athlete who is perfect for the option game because he makes good decisions," McKnight said. "Even though we didn't run it great every time in the spring, I can safely say Joey never made the wrong decision. And that comes not from teaching but from dealing with a really fine athlete."

Because the Blazers are blessed with quality and depth at running back, McKnight believes the new offense has the potential to be explosive. "We by no means are going to abandon the passing game," he said. "What we're striving for is more offensive balance, and I think by improving our running game we can accomplish that.

"We won't be as predictable as in the past because with the option we'll use our tailbacks, fullbacks and quarterback to run the ball and we'll still throw the ball. We want to be multidimensional and really spread out the field and make the defense cover us sideline to sideline.

"For the first time in several years we have some depth and experience on offense. That's not to say we don't have some holes to fill, but I think the nucleus is there for this to be a solid offensive football team."

"I'm really excited about this season."


McKnight's Glynn Academy teams averaged seven wins a year during his tenure with the 1985 club going 10-2, setting several offensive records in the process.

A native of Hampton, Va., McKnight was an all-American high school player at Hampton High School before enrolling at Georgia in 1965. He was a three-year starter at defensive end. Following a tour of duty as an officer in the Army, he returned to Georgia to work on his graduate degree in physical education, which he received in 1973.

He held coaching positions at Tennessee Tech and Appalachian State before taking over the Glynn Academy program in 1979.

McKnight is married to the former Beth Perry of Bristol, Va., and they have two sons, Ross, 9, and Perry, 7.

The McKnights: David and son Ross standing beside Perry and Beth.





BILL HYDE Defensive Coordinator

When Valdosta State's defensive coordinator's job came open following the 1988 season, Mike Cavan turned to a veteran of Gulf South Conference football wars, hiring Bill Hyde as the new architect of the Blazers' defensive scheme.

Hyde, 55, has

turned out solid defensive units in 1989 and 1990, finishing third and fourth in the conference in total defense and setting school records for fewest yards passing allowed (1255) in 1989 and fewest total yards allowed (2807) last year. But Hyde is far from satisfied because the team record each of those two seasons has been an average 5-5.

"I was really disappointed by our play on defense at the end of last season and I take full responsibility," Hyde said. "We can't let that happen again, and I think we started back in the right direction this spring. I was pleased with what we accomplished during spring drills.

"Going into the spring we had two main objectives, to improve our pursuit and to become better tacklers. Our pursuit definitely improved and we did a good job of gang tackling, but we've still got a long way to go before we're good tacklers."

Hyde and his defensive staff stressed mental toughness during the spring, which he felt was lacking toward the end of last season. And he thinks his players have learned the defense after the hours of repetition this spring.

"This is our second year of using what I call the Michigan State stunting 4-3, and I think the players are very comfortable with it now. The defense suits our personnel because our strength is our front four. This defense allows them to be on the move, and we have the athletes along the defensive line to make things happen.

"We obviously have a lot of work to get done in the preseason to be where we need to be by the time the season starts, but I think we laid a fairly solid foundation this spring."

Hyde's hard-nosed defenses earned an enviable reputation when he was coordinator at North Alabama from 1976 to 1987. His units annually ranked among the best in Division II and were instrumental in the Lions great success during that decade.

Under Hyde, UNA led the conference in scoring defense for five consecutive seasons and led the league in all four defensive categories in 1985, the year the Lions reached the national championship game.

In his 11 seasons at North Alabama, Hyde directed his

units to first place finishes in total defense and scoring defense five times, but he downplays that success. "I was fortunate to have some great athletes during those years, and they responded to the challenge. I think there are a lot of players here who can become great athletes. My job, and my defensive staff's job, is to help these players reach their full potential."

Hyde began his coaching career at Samford University, his alma mater, in 1962, working with receivers, defensive ends, linebackers and serving as defensive coordinator. He directed the defense which helped take Samford to the Division II national championship in 1971.

After Samford dropped its football program in 1973, Hyde went to Delta State as defensive coordinator for three seasons before taking charge of the North Alabama defense in 1976.

Following his tenure at UNA, Hyde became head coach at Red Bay (Ala.) High School in 1988. He led Red Bay to a 7-4 record and into the state playoffs for the first time in 12 years. He was named Alabama's AAA coach of the year.

An outstanding quarterback during his playing days at Haleyville High School, Hyde played two years of college football at Itawamba Junior College in Fulton, Miss.

Hyde is married to the former Yvonne Lowery of Phil Campbell, Ala.

Yvonne and Bill Hyde.



Eric Schumann, who coached at Valdosta State for three seasons during the mid-80s, rejoined the Blazer staff as secondary coach in the spring of 1990. He returned to VSC from conference rival Livingston, where he coached the secondary in 1989.

In his previous tour at VSC Schumann coached the secondary and was also defensive coordinator his final year when the Blazers were ranked third in the GSC in scoring defense and passing defense. After leaving Valdosta State following the 1985 season, Schumann

coached at New Mexico for one year before becoming the head coach at Pierce County High School in Blackshear. He coached two years there before going to Livingston.

His other coaching experience

was gained as a high school assistant at McAdory near Birmingham and as a graduate assistant at Troy State.

A native of Blue Island, Ill., Schumann walked on at Alabama in 1973 and earned a football scholarship in 1974. He was a defensive back on four Southeastern Conference championship teams including the 1973 national championship squad. He holds both an undergraduate and graduate degree in

health and physical education fram Alabama.

Schumann, 36, is married to the former Sherry Haskin who is the assistant women's basketball coach at VSC. Their first child, Glenn Barrett, was born in March 1990.



ERIC SCHUMANN Defensive Assistant, Secondary



The Schumanns: Sherry, Eric and their son Glenn Barrett.



The Naperts: Jackie, Claire and David.



DAVID NAPERT Defensive Assistant, Line

David Napert is the "old man" on the Valdosta State football staff, beginning his seventh season this fall. He has coached defensive ends, defensive line and the outside linebackers and rovers. This year he will again concentrate on the defensive line. He also designed and

administers the strength program and the off-season conditioning program for the Blazers

Napert, 31, came to VSC from Panama City, Fla., where he coached football, basketball and track at Rutherford

High School for two years. A native of Rockledge, Fla., he was an outstanding football player at Rockledge High School, making all-conference as a tight end and linebacker. He also ran track in high school.

He was recruited by Troy State to play football and was a four-year letterman for the Trojans at defensive end. He graduated from Troy State in 1982 with a B.S. in education, physical education and biology.

Napert, who completed work on his master's degree in physical education in the summer of 1986, is married to the former Jackie Patelidas of St. Simons. The couple had their first child, Claire, last January.

David Dean is entering his fourth season as wide receivers coach and will be working with a talented group of players, led by seniors Dexter Holiday and Reginald Davis and sophomore Calvin Walker.

Dean was a versatile high school football player at Avondale, playing both defensive back and quarterback. He was selected to the all-

county team as a defensive back and was the second ranked quarterback in passing effi-



DAVID DEAN Offensive Assistant, Receivers

ciency. He was named his team's most outstanding offensive and defensive back and won the coaches award in his senior season.

After walking on as a freshman at Georgia Tech in 1982, Dean earned a scholarship and played for the Yellow Jackets for three seasons, winning the Guts Award in 1984 and 1985. He coached wide receivers at Avondale in 1986 and was a graduate assistant at Georgia Tech in 1987.

Dean, who is 27 and single, received a B.B.A. degree in business management from Georgia State in 1987.

David Elsenrath is beginning his fourth season on Mike Cavan's staff after joining the Blazers in time for spring practice in 1988. After coaching the tight ends for two years, he took over the offensive line in the spring of 1990 and will be in charge of those positions again this fall.

Elsenrath also heads up the Valdosta State recruiting efforts and

is in charge of organizing and directing the Blazer Girls, a crew of more than 40 VSC coeds



DAVID ELSENRATH Offensive Assistant, Line

which support the Blazer football program. Under his leadership the group has more than doubled in size since its inception in 1986.

Elsenrath, 29, came to Valdosta State from Auburn where he was a graduate assistant, coaching both the offensive and defensive lines for two seasons. In 1985 he was the offensive and defensive line coach and strength coach at Cooper City High School in Fort Lauderdale, Fla.

A native of St. Peters, Mo., he played college football at Missouri-Rolla, where he was an offensive guard. He was an all-conference prep lineman at Francis Howell High School in St. Charles, Mo.

Elsenrath, who is single, received his B.S. degree from Missouri-Rolla in 1985 and his M.Ed. degree from Auburn in 1987.



Sherry and Jim Dye.



JIM DYE Offensive Assistant, Line

Back for his second season as an assistant offensive line coach is Jim Dye, who joined the Blazers in time for spring practice in 1990. The nephew of Pat Dye, head coach at Auburn, Dye will again assist David Elsenrath with the offensive line.

A native of Augusta, Dye played high school football at Hephzibah before beginning his college career at Georgia. He transferred to Georgia Southern when the

Eagles reinstituted football and was a tight end on the 1982 team and the center on the 1983 squad.

He coached the offensive line in 1984 and defensive scout team in 1985 at South-

ern before graduating with a degree in health and physical education. He went to Auburn for graduate work, coaching the defensive scout team in 1986 and the offensive scout team in 1987, the year he received his master's degree in health and physical education.

He was head coach at Hephzibah in 1988 and 1989. Dye, 30, is married and his wife Sherry is a teacher. Marvin McGhee returned last spring for his second tour of duty with the Valdosta State coaching staff following a year on the staff of Nevada-Las Vegas as a graduate assistant. McGhee first coached at VSC in 1989, coming to the Blazer camp from Georgia Southwestern where he worked with the defensive line.

He coached outside linebackers

for defensive coordinator Bill Hyde two years ago and will continue in that capacity this fall.



MARVIN McGHEE Defensive Assistant, Outside Linebackers

A native of Gastonia, North Carolina, McGhee was an outstanding linebacker at Ashbrook High School where he was an all-conference choice as a junior and senior. He played college football at Lenoir-Rhyne College in North Carolina, starting at inside linebacker for two seasons.

After a one-year high school coaching stint, McGhee entered the private sector for two years before joining Jimmy Hightower at Georgia Southwestern for the 1988 season.

McGhee, who is 27 and single, received a degree in physical education and sports management from Lenoir-Rhyne in 1987. He is completing work on his master's degree in physical education at VSC.

Jim Madaleno returned for his second tour of duty at Valdosta State in September 1989 following a fiveyear absence during which he worked for the New York Giants and the Hughston Sports Medicine Clinic in Columbus.

In addition to his head trainer duties, Madaleno directs the curriculum of the popular sports medicine major which was instituted by the Depart

men't of Health, Physical

Education and Athletics in the fall of 1986.



JIM MADALENO Asst. Athletic Director for Sports Medicine

Madaleno oversees a staff of 15 people and maintains two fully-equipped training rooms, one in the football fieldhouse and another in the physical education complex.

Initially, Madaleno, 33, came to VSC in time for spring practice in 1982 from Florida State where he was working as an assistant trainer with the football team after receiving his master's degree in movement science in 1981. The Dearborn, Mich., native received his undergraduate degree from Michigan State where he was a student trainer for four years.

He moved into the professional ranks after three years at VSC, joining the New York Giants staff as assistant trainer in 1985. He was with the Giants for three seasons, including the Super Bowl year of 1986, before returning South to work for the Hughston Clinic in 1987.

Madaleno is married and he and his wife Paddy have a daughter, Kiley, born in February 1990.



Bill and Ashli England.



BILL ENGLAND Administrative Assistant

Bill England joined the Valdosta State staff as a public relations specialist in 1984 following 19 years in the newspaper business. He became Coach Cavan's administrative aide on a full-time basis in the summer of 1988 and is responsible for tickets, marketing, budgeting, broadcasting and financial aid.

An Atlanta native, he received a B.A. degree in

English from LaGrange College in 1967 and began his newspaper career there as sports editor of the LaGrange Daily News. He later worked for papers in Petersburg, Va., Laurel, Miss., and Valdosta. He was general manager and publisher of the latter two publications.

England joined the Blazer Football Network as color analyst in 1986 and this fall will begin his fifth season as the voice of the Blazers, providing play-by-play reports on the eight-station radio network.

England, 45, is divorced and has a daughter, Ashli, a sophomore at Valdosta State.



LARRY LAMPERT Equipment Manager

Every football program must have a behind-the-scenes person who takes care of all the every day, run of the mill, unglamorous duties which must be done if the program is going to run smoothly.

Valdosta State is fortunate to have Larry Lampert heading up that job, and the Air Force veteran does it to perfection. Lampert came on the

job as a volunteer helper when football was initiated in 1982 and was later hired as equipment manager.

Taking care of the football equipment is just one of a myriad of

assignments the personable Lampert handles. He is in charge of the Blazers' managerial staff and takes care of the game filming for football as well as men's and women's basketball.

An Illinois native, Lampert retired from the Air Force after serving 22 years. His last assignment was at Moody Air Force


Base near Valdosta, and he decided to make his home here. He is married, and he and his wife Dottie, an avid Blazer fan, have two sons, Mark and John. John was a student trainer for five Blazer football teams.



Blazer Managers (from left to right): Susan Ann McCarty, Ricky Carter, Jennifer Haskell, Rick Windell.



ON THE ROAD



"We've got a chance to be a better football team," Cavan continued. "We found a quarterback who appears to be perfect for the new wrinkles we put in on offense. And I think the moves we made got people in the places they need to be to best help this football team."

Tailback Chad Tanner, 24, and linebacker Danny Metcalf, 45, are important pieces to the Blazer football puzzle in 1991. When head coach Mike Cavan and his staff evaluated the 1991 Valdosta State football team at the end of spring practice, the marks were high overall, perhaps higher than at any time since Cavan's first year in 1986.

"Getting back some contact days in the spring was a tremendous help and an absolute necessity for this football team," Cavan said following the three weeks of work last April. "We wanted to look at a new offense and we had to find a quarterback to run it. We made some personnel moves from one side of the ball to the other and we needed

the No. 1 quarterback job during spring drills. Brett can run the football, making the Blazers more of an option-oriented team, and he repeatedly challenged the No. 1 defense with his running ability.

"We're going to be a different type offensive team than we've been the last few years, and I say that with all the respect in the world for Tye Cottle because he won some big games for us. But Joey Brett's ability to run the football gives our offense more flexibility than it has had since I've been here. We should be able to put much more pressure on opposing defenses."

1991 **OUTLOOK**

to find out if they were going to work out. Contact allowed us to do that.

"We've got a chance to be a better football team," Cavan continued. "We found a quarterback who appears to be perfect for the new wrinkles we put in on offense. And I think the moves we made got people in the places they need to be to best help this football team."

The Blazers picked up a quarterback transfer from the University of South Carolina to fill the void left by the graduation of four-year starter Tye Cottle. Joey Brett, who prepped at Westfield Academy in Perry, came on board winter quarter and took over

Depth at quarterback is a concern, and Cavan is looking at the new class of recruits to provide it. VSC signed six players who played quarterback in high school, and all ran option-based offenses. Cavan believes this team will have more quarterback depth than ever, albeit young depth.

The Valdosta State running game could be the strongest it's been in years because of its depth. Cavan can call on three tailbacks and two fullbacks without a drop in quality. Senior Ramon Allen, who has 2583 career rushing yards, leads the trio of tailbacks. Sophomore Chad Tanner ran for 411 yards as Allen's backup last year, and junior Herbert Mingo, who transferred from Northeast Oklahoma JC, jumped into the thick of the tailback picture during spring drills. At fullback, junior Blake Duncan, who has excelled on special teams and as a power back for two years, should move into the starting job with Tyrone Rogers, another Northeast Oklahoma transfer, right behind.

"I really feel good about our running back situation," Cavan said. "Those positions should be better than we've ever had."

The receiving corps should be more than adequate if senior Dexter Holiday fully recovers from a knee injury he suffered in the eighth game last season. Holiday, who led last year's receivers with 25 catches, will be joined on the flank by senior Reginald Davis, sophomore Calvin Walker and JC transfer Tim Lewis. Duncan, with 24 catches in 1990, is also a very reliable receiver out of the





backfield.

The starting tight end will be senior Scott Long, a steady performer who has started the last 15 games for the Blazers. Depth is a problem, but redshirt freshman Steve Greer performed well in the spring.

"I think we're okay in the receiver area, but I would like to get some backup help on the outside and at tight end from the recruiting

class," Cavan said.

The offensive line has a chance to be the best it's been since 1986 because of a solid mixture of experience, depth and youth. Senior center Will O'Steen, 6-1, 247 and a two-year starter, anchors a big front wall that also features junior tackle Jody Dowda, 6-5, 285, sophomore tackle Chuck Stamey, 6-4, 275, senior guard John Kenny, 6-2, 255, and sophomore guard Bo Houston, 6-4, 245. Kenny, who played defensive tackle the last two years, was one of the successful personnel moves made during the spring. Depth along the front will be provided by sophomores Matt Alexander and Tommy Clark along with redshirt freshmen Mike Tuggle, Brian Barnhill, George Ball and Bobby Walden.

"I think the offensive line improved during the spring and will continue to improve. Blocking is hard work and you've got to have those blue collar types to get the job done. I think this group has that kind of makeup."

Defensively the Blazers are blessed with a lot of big play athletes who have "come of age" and should be ready to make a great impact. The defensive front four is as talented a group of players ever to work the trenches for Valdosta State. Junior Antonio Edwards, a first team all-conference performer in 1990, and junior Marcus Walker, both two-year starters, will be the ends with juniors Harold McClain and Darren Turner lining up beside them at the tackles. McClain is a two-year starter and Turner is a JC transfer who was a dominant player in spring drills.

Sophomore Anthony Thornton, a backup tight end last season, moved across the line in the spring and performed well at defensive end, and transfer Richard Popkin and redshirt freshmen Mark Dugar and Justin Clark shared time at tackle.

"We may be the best we'll ever be along the defensive front," Cavan said. "Edwards, Walker and Thornton are all impact players who can disrupt an offense in a hurry, and McClain and Turner are solid inside. I'm a little concerned about depth, but I think we'll be okay."

The linebacker corps is also a little shy in numbers, but the quality is high led by senior Danny Metcalf in the middle and junior Chris Davenport and sophomore Calvin Davis on the outside. Sophomore Paul Hall can be a spot player inside and sophomore John Gladden is a solid backup outside. More depth will have to come from the recruiting class

"Fortunately we signed a couple of kids who I think can step in and offer some immediate help," Cavan said. "And Andre Hampton, who was a great player at Valdosta High, transferred in after spring drills, and I think he can help us. If we get a little lucky the linebacker position could turn out to be a

strong one for us."

The secondary also has the athletes and the experience to be a strong part of the VSC attack. It's a matter of finding the right combination of the talent which is available. Junior Chris Dupree had perhaps the best spring of anyone in the secondary and nailed down the strong safety job. Sophomore Gary Thornton made the move from wide receiver to free safety, and although he made some mistakes he has the ability to do a solid job. Redshirt freshman Robert Williams will back up Thornton, and sophomore Mike Baldwin was set to spell Dupree and fill the nickel back role until an off-season knee injury put his status in question.

The corners will come from the group of senior Eric Luke, juniors Derick McCant and Eric Thompson and freshmen Antonio Hill, Travis Bembry and Walt Foy. "It's a matter of getting the right people on the field together," Cavan said. "I think we have the athletes in the secondary to do a good job."

Special teams will need attention in the fall with only the placekicking job settled. Junior Don Kelly will fill that role after serving as all-league kicker Jack McTyre's understudy the last two years. Redshirt freshman Trey Green has the inside track on the important long snapper job, but the punting game is in limbo and a holder must be found as do return specialists. Senior Brian Chestnutt, who handled the punting chores last year, will be back but will be challenged by a couple of recruits.

Overall, Cavan is optimistic. "I like what I saw in the spring. We have a chance, with hard work and the right kind of attitude among the players and coaches, to be a good football team."









Reginald Davis



Jody Dowda



Blake Duncan



Ramon Allen

THE OFFENSIVE LINE

"This is an area where I think we really got better in the spring and I believe that group will continue to get better as the year progresses. Will O'Steen at center is a big key there. He's a senior and a two-year starter. And Jody Dowda at tackle has got to perform up to his potential. He missed a lot of spring work with injuries so he's got to get well and be a leader for us. We moved some

Reginald Davis who has been so steady for us the last three years. We're also counting on Calvin Walker who picked up some experience last year as a freshman and followed that up with a very good spring. Tim Lewis, who has sprinter speed, transferred in from junior college and has a chance to help, and I hope we will get some help from a couple of our signees."

CAVAN ASSESSES THE 1991 BLAZERS

people around in the spring and brought John Kenny over from defense to play guard and I think that was a good move. Chuck Stamey and Bo Houston have a year of experience behind them now and are getting better and better, and Matt Alexander played a lot last year as a freshman. Tommy Clark is a solid backup at center and we have several redshirt freshmen like Mike Tugale, George Ball and Brian Barnhill who have a chance to help."

THE TIGHT ENDS

"We're about in the same boat we were in this time last year. We have a solid starter in Scott Long who does a lot of good things for us, but we're really looking for depth behind him. I think Steve Greer (redshirt freshman) will be an adequate backup. He catches the ball extremely well, but his size (6-0, 200) is a problem. We could use some more help there."

THE WIDE RECEIVERS

"We need for Doc Holiday to come back strong from the knee injury he sustained in our eighth game last year. He was our leading receiver with 25 catches and is really a dependable performer. We also need his senior leadership along with

THE QUARTERBACKS

"Joey Brett (transfer from South Carolina) came in and won the quarterback job and probably was the biggest and most pleasant surprise of the spring. I think that Brett along with what we have coming in as young quarterbacks will make us solid. The option offense we put in in the spring is wellsuited for Brett and several of the recruits. I was very impressed with Brett's toughness, his ability to run and throw the football and his decision-making. We recruited several high school quarterbacks who ran the option, and I think they'll be able to plug in to this system and give us more depth at quarterback than we've had in a long time. It will be young depth, but they're kids we really felt good about signing.

THE RUNNING BACKS

"I believe the deepest position we have on the football team is at running back with Ramon Allen, Herbert Mingo and Chad Tanner at tailback and Blake Duncan and Tyrone Rogers at fullback. Ramon and Chad combined for almost 1400 yards rushing last year, and Herbert transferred in from junior college where he was an outstanding runner and he helped himself by having a good spring. Those three are different types of runners who compliment each other very well. Blake has played a lot of football for us the last two years and has great versatility. He's a tough runner, catches the ball well and is a solid blocker. Tyrone showed many of those same attributes this spring after transferring in from junior college. I really like the depth we have here."

THE DEFENSIVE LINE

"We may be as good as we've ever been up front, but we have very little depth. Antonio Edwards, Marcus Walker and Anthony Thornton at defensive end are excellent players. Hopefully they can carry the load at end. At tackle, Darren Turner, who came in this spring from junior college, and Harold McClain are quality football players. We're looking for at least one more solid player inside, and we have a couple of possibilities in Richard Popkin and Mark Dugar. The defensive line should be the strong part of our defense."

THE LINEBACKERS

"We really have a depth shortage here, but I think it's an area where we signed some people who may be able to give us some backup help. We moved Danny Metcalf from the weak side to the middle, and I feel good about that because he is a smart player. He'll be a senior and he has leadership qualities. I'm very comfortable with Calvin Davis on the strong side and Chris Davenport and John Gladden on the weak side, but we're very thin after that. Andre Hampton (former Valdosta High standout) transferred in after spring practice, and he could really help if he learns our system. And I'm optimistic we'll get some help from our new freshman class."

THE SECONDARY

"I think our secondary will be better, I really do. And I say that even though we've got some new people back there. We moved Gary Thornton from offense to free safety and I think he has a chance to be an excellent safety. Chris Dupree had a great spring at strong safety and kind of took over there. At cornerback we've got to come up with the right combination from among Eric Luke, Derick McCant, Antonio Hill, Eric Thompson, Travis Bembry and Walt Foy. I think we have the talent here to be very good; we've just got to come up with the best combina-

tion. We were set with Mike Baldwin as the nickel back, but an off-season knee injury has put his availability in doubt."

THE KICKING GAME

"I think Don Kelly is ready to step in and do a good job for us as our placekicker. He's been around a couple of years and did some kicking as a freshman and was our holder last year. We've got to have a new long snapper, and Trey Green will have the inside track on that job going into the fall. Our punting job is wide open. Brian Chestnutt will be back, but we recruited a couple of punters and I'm hoping for a big battle. We've got to be better in that area."

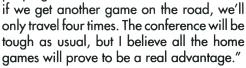
THE RECRUITING CLASS

"Fortunately the areas where we have the least depth, such as linebacker and quarterback, are positions we think are very strong in our recruiting class. It's the largest class we've ever signed, and I feel good about it. Now you never know how a youngster will turn out. We can't really judge this class for four years, but I do know we continued moving in the right direction."

THE SCHEDULE

"The fact we have seven home football

games makes this the most attractive schedule to me since I've been here. I'm hoping we can pick up one more early season game because right now we're opening with I-AA Central Florida, who will play two games before coming here September 14. They were a playoff team last year, and we need to have a game under our belt before jumping on them. Even







Eric Luke



Marcus Walker



Chris Dupree



Danny Metcall

Don Kelly

VALDOSTA STATE **DEPTH CHART**

(END OF SPRING PRACTICE)

OFFENSE

SPLIT END

*1 Dexter Holiday, Sr.

21 Reginald Davis, Sr.

LEFT TACKLE

77 Chuck Stamey, So.

78 Matt Alexander, So.

56 John Kenny, Sr. 52 George Ball, Fr.

RIGHT GUARD

RIGHT TACKLE

*73 Jody Dowda, Jr.

69 Brian Barnhill, Fr.

TIGHT END

*84 Scott Long, Sr. 87 Steve Greer, Fr.

FLANKER

1 Calvin Walker, So.

3 Tim Lewis, Jr.

41 Mike Fitzpatrick, So.

QUATERBACK

11 Joey Brett, So.

FULLBACK

LEFT GUARD

67 Bo Houston, So.

70 Mike Tuggle, Fr.

22 Blake Duncan, Jr. 5 Tyrone Rogers, Jr. RUNNING BACK

61 Will O'Steen, Sr.

54 Tommy Clark, So.

CENTER

*29 Ramon Allen, Jr. 31 Herbert Mingo, Jr.

24 Chad Tanner, So.

Lettermen Returning (14): T Matt Alexander, RB Ramon Allen, WR Reginald Davis, T Jody Dowda, FB Blake Duncan, WR Mike Fitzpatrick, WR Dexter Holiday, G Bo Houston, G John Kenny, TE Scott Long, C Will O'Steen, T Chuck Stamey, RB Chad Tanner, WR Calvin Walker.

*1990 Starter

DEFENSE

LEFT END

*95 Antonio Edwards, Jr. 80 Anthony Thornton, So. LEFT TACKLE

55 Harold McClain, Jr. 72 Richard Popkin, Jr.

RIGHT TACKLE

74 Darren Turner, Jr. 94 Mark Dugar, Fr.

RIGHT END

*93 Marcus Walker, Jr. 80 Anthony Thornton, So.

OUTSIDE LINEBACKER

46 Calvin Davis, So. 92 Barry Roberson, Jr. MIDDLE LINEBACKER

*45 Danny Metcalf, Sr. 38 Paul Hall, So.

OUTSIDE LINEBACKER

48 Chris Davenport, Jr. 43 John Gladden, So.

CORNERBACK

37 Eric Thompson, Jr. 36 Derick McCant, Jr. FREE SAFETY

4 Gary Thornton, So. 20 Robert Williams, Fr. STRONG SAFETY

26 Chris Dupree, Jr. 23 Mike Baldwin, So. CORNERBACK

*6 Eric Luke, Jr. 33 Walt Foy, Fr.

Lettermen Returning (15): SS Mike Baldwin, LB Chris Davenport, LB Calvin Davis, SS Chris Dupree, E Antonio Edwards, LB John Gladden, LB Paul Hall, CB Eric Luke, CB Derick McCant, T Harold McClain, LB Danny Metcalf, LB Barry Roberson, E Anthony Thornton, FS Gary Thronton, E Marcus Walker.

*1990 Starter

KICKING

PLACEKICKER

8 Don Kelly, Jr.

PUNTER


15 Brian Chestnutt, Sr.

11 Joey Brett, So.

SNAPPER

51 Trey Green, Fr. 73 Jody Dowda, Jr.

Lettermen Returning (2): P Brian Chestnutt, K Don Kelly.



JOEY BRETT





QUARTERBACK 6-1, 185 SOPHOMORE

1991 SPRING: Took over starting quarterback job in the spring after transferring from the University of South Carolina winter quarter. Executes the option with precision and displayed an above

average arm. Gives the Blazers an added dimension with his running ability. Impressed coaches with his decision-making. HIGH SCHOOL: Played for Gordon Powers at Westfield High School in Perry. PERSONAL: Son of Earl and Peggy Brett; majoring in physical education; Born May 30, 1969.

SPRING S	STATISTIC	5			
Rushing	Att	Yds	Avg.	TDs	
	57	159	2.8	0	
Passing	A-C-I	Yds	Pct.	TDs	
	49-28-2	414	.571	3	

RAMON ALLEN





TAILBACK 6-1, 199 SENIOR

Became VSC's all-time leading rusher early last season. A three-year starter who is one of the premier backs in the Gulf South Conference. Ran for a school record 957 yards and scored 12 rushing touch-

downs in 1990. Set another school mark with a 199-yard, four-TD performance at UT Martin last year. Followed that with a 192-yard effort against Jacksonville State the next week. Had four 100-plus yard games, giving him 12 for his career. HIGH SCHOOL: Played for Gary Guthrie at LaGrange High School. PERSONAL: Son of Mr. and Mrs. Charles Allen; majoring in speech communications; born Sept. 23, 1968.

Rushing		Att	Yds	Avg.	TDs
	1988	155	780	5.0	6
	1989	197	846	4.3	3
	1990	211	957	4.5	12
Totals		563	2583	4.6	21

HERBERT MINGO





TAILBACK 5-10, 205 JUNIOR

1991 SPRING: Made an immediate impact after transferring from Northeast Oklahoma A&M Junior College. His addition to the tailback corps gives the Blazers more quality depth at the position than

ever before. Tough inside runner who also has the speed to run outside. HIGH SCHOOL: Played for Don Tison at Clinch County High School in Homerville where he was an all-state performer. PERSONAL: Son of Viola Mingo; undecided on his college major; Born August 3, 1970.

SPRING	STATISTI	CS			
Rushing	Att	Yds	Avg.	TDs	
	33	124	3.8	2	

CHAD TANNER





TAILBACK 5-11, 192 SOPHOMORE

Came into his own as a runner last season, gaining 411 yards including a 97-yard effort against Livingston. Had a solid spring, adding to the quality competition at the tailback position. Has the most

speed of the tailback trio and also runs well inside. HIGH SCHOOL: Played for David Bailey at Brentwood Academy in Sandersville. PERSONAL: Son of Herman and Cheryl Tanner; majoring in business administration; Born June 28, 1971.

CAREER	STAT	ISTIC	CS		
Rushing		Att	Yds	Avg.	TDs
	1990	85	411	4.8	0

Chad Tanner picks up some of his 97 yards against Livingston last season.



BLAKE DUNCAN






FULLBACK 6-1, 203 JUNIOR

Took over the starting fullback job in the spring after two seasons in the backup role. Very versatile player who has excelled on special teams in his career. Second leading receiver in '90 with 24 catches

for 201 yards and one touchdown. Had nine tackles and caused fumble on the kickoff team last year. Excellent blocker. HIGH SCHOOL: Played for Robert Davis at Warner Robins High School. PERSONAL: Son of Ray and Barbara Duncan; majoring in physical education; Born Dec. 5, 1970.

CAREER	STAT	ISTIC	CS			
Rushing		Att	Yds	Avg.	TDs	
	1989	3	4	1.3	0	
	1990	5	17	3.4	0	
Totals		8	21	2.6	0	
Receiving		No.	Yds	Avg.	TDs	
	1989	5	81	16.2	2	
	1990	24	201	8.4	1	
Totals		29	282	9.7	3	

MARC BEACH





WIDE RECEIVER 5-8, 160 FRESHMAN

Was awarded a scholarship after impressing coaching staff during spring drills. Was redshirted last season and will go into the season No. 3 on the flanker depth chart. Also a likely candidate for special

teams. HIGH SCHOOL: Played for Dave Ramey at Spruce Creek High School in Port Orange, Fla. PERSONAL: Son of Jackie Beach; majoring in architecture; Born Sept. 14, 1970.





TYRONE ROGERS





FULLBACK 5-10, 205 JUNIOR

1991 SPRING: Another transfer from Northeast Oklahoma A&M Junior College who made a solid impression during spring work. Very tough runner inside and an outstanding blocker. Gives the Blazers a

solid one-two punch at fullback. HIGH SCHOOL: Played for Bob Herndon at Fitzgerald High School. PERSONAL: Son of Geraldine Rogers; majoring in biology; Born Apr. 1, 1970.

SPRING	STATI	STIC	S		
Rushing		Att	Yds	Avg.	TDs
		12	50	4.5	0

REGINALD DAVIS





WIDE RECEIVER 5-9,177 SENIOR

A steady performer for three years due mainly to his versatility as a receiver, runner and return specialist. Caught eight passes for 93 yards last season and returned 10 kickoffs for 193 yards. Will play

either split end or flanker. HIGH SCHOOL: Played for Lee Murray at Crawford County High School in Roberta. PER-SONAL: Son of Mr. and Mrs. Andrew Davis; majoring in political science; born June 10, 1969.

CAREER	SIA	112111			
Receiving		No.	Yds	Avg.	TDs
	1988	1	9	9.0	0
	1989	10	94	9.4	2
	1990	8	93	11.6	0
Totals		19	196	10.3	2



Sure hands make Dexter Holiday a favorite receiver.

DEXTER HOLIDAY





WIDE RECEIVER 5-6, 146 SENIOR

Missed spring practice recovering from knee injury suffered in eighth game last year. Despite injury, led team in receiving with 25 catches for 393 yards and two touchdowns. Great quickness and tough-

ness. Runs precise routes. Caught six passes for 86 yards against East Tennessee State and five for 62 yards against Mississippi College last year. HIGH SCHOOL: Played quarterback for Max Bass at Newnan High School. PERSONAL: Son of Kenneth and Mary Blandenburg; majoring in speech communications; born July 9, 1968.

Receiving		No.	Yds	Avg.	TDs
Receiving	1989	19	402	21.2	1
	1990	25	393	15.7	2
Totals	1770	46	795	17.3	

TIM LEWIS





WIDE RECEIVER 5-11, 182 JUNIOR

1991 SPRING: Another transfer from Northeast Oklahoma A&M Junior College who will add depth to the wide receiver corps. Possesses sprinter speed, having won the state AA title in the 100-yard dash

twice. Could also see action as a return specialist. HIGH SCHOOL: Played for Bob Herndon at Fitzgerald High School. PERSONAL: Son of Patricia Wilcox; majoring in physical education; born April 12, 1970.

SPRING	STATISTIC	S		
Receiving	No.	Yds	Avg.	TDs
	4	66	16.5	0

CALVIN WALKER





WIDE RECEIVER 5-8, 148 SOPHOMORE

Made a successful jump from high school to college ball, getting a lot of playing time as a freshman. Caught six passes for 131 yards, including a 76-yard touchdown reception against East Tennes-

see State. Had a very good spring practice and is expected to be a top receiver this year. HIGH SCHOOL: Played for Bruce Ollis at Butler High School in Augusta. PERSONAL: Son of Betty Walker; majoring in pre-engineering; Born July 21, 1972.

CAREER	STAT	TISTIC	CS		
Receiving		No.	Yds	Avg.	TDs
	1990	6	131	21.8	1



STEVE GREER





TIGHT END 6-0, 200 FRESHMAN

Redshirt freshman who moved into the picture at tight end with a solid performance during the spring. Size is a problem but added weight during the year and continued to bulk up in the off-season.

Catches the ball extremely well. HIGH SCHOOL: Played for Billy Henderson at Clarke-Central in Athens. PERSONAL: Son of Steve and Susan Greer; undecided on a major; born Nov. 20, 1971.

SCOTT LONG





TIGHT END 6-2, 217 SENIOR

Has started the last 15 games for VSC at tight end and is an extremely capable and reliable receiver. Caught nine passes for 123 yards and one TD in 1990. Has become a mainstay on the offensive line.

One of six returning seniors on offense expected to provide leadership. HIGH SCHOOL: Played for Travis Davis at Dublin High School. PERSONAL: Son of Marvin and Sue Long; majoring in criminal justice; Born Sept. 17, 1969.

CAREER	STAT	TISTIC	S		
Receiving		No.	Yds	Avg.	TDs
	1989	5	41	8.2	0
	1990	9	123	13.7	1
Totals		14	164	11.7	1

MATT ALEXANDER





TACKLE 6-2, 260 SOPHOMORE

Was a big surprise last season, improving to the point that he started part of the time toward the end of the year. Big, mobile lineman who was playing with the second unit at the end of spring practice. HIGH SCHOOL: Played for Bill Kennedy at Riverdale High School. PERSONAL: Son of Paula Johnson; undecided on a major; born March 9, 1972.

GEORGE BALL





GUARD 5-11, 251 FRESHMAN

Redshirt freshman who began developing during spring practice, finishing the spring in a dead heat for a starting guard spot. Very strong and coaches see unlimited potential. HIGH SCHOOL: Played for

Kenny Moore at Jackson High School. PERSONAL: Son of Margaret Newton; undecided on a major; born Jan. 26, 1971.

BRIAN BARNHILL





TACKLE 6-3, 258 FRESHMAN

A redshirt freshman who was working with the second unit at the end of spring practice. One of 14 offensive linemen recruited in 1990. Expected to provide quality depth to the offensive line this season.

HIGH SCHOOL: Played for Mike McGlaun at Tri-County High School in Buena Vista. PERSONAL: Son of Donna Barnes; undecided on a major; born Oct. 30, 1971.

Matt Alexander, 78, is one of several young offensive linemen being counted on to make solid contributions.



21

TOMMY CLARK





CENTER 6-3, 220 SOPHOMORE

Saw some playing time last year in a reserve role after a redshirt year in 1989. Continued to improve last spring to the point that coaches expect him to assume a larger role this year. HIGH SCHOOL:

Played for Bob Williams at Orange Park High School. PER-SONAL: Son of Tom and Cindy Clark; majoring in criminal justice; born July 5, 1971.

JODY DOWDA





TACKLE 6-5, 285 JUNIOR

Started last season after transferring from the University of Alabama last year. Injuries slowed him in the regular season and he missed most of spring practice as well. Has outstanding ability and is a big

key to the success of this year's offensive line. HIGH SCHOOL: Played for Joel Williams at Cherokee County High School in Canton. PERSONAL: Son of Joe and Shirley Dowda; majoring in business management; born Aug. 28, 1969.

BO HOUSTON





GUARD 6-3, 240 SOPHOMORE

Moved into a backup role last season after taking a redshirt year in 1989. Continued to improve in the spring and was No. 1 on the depth chart at left guard at the end of spring practice. HIGH SCHOOL:

Played for Bill McCall at Berrien County High School in Nashville. PERSONAL: Son of Butch and Penny Houston; undecided on a major; born Jan. 3, 1971.

JOHN KENNY





GUARD 6-2, 255 SENIOR

Moved to offense in the spring after two years of reserve duty at defensive tackle. Impressed coaches to the point he was sharing starting duty at right guard at the end of spring drills. Another senior

veteran being counted on to provide leadership this season. HIGH SCHOOL: Played for Robert Griffith at Effingham County in Springfield. PERSONAL: Son of Robert and Elizabeth Kenny; majoring in physical education; born Nov. 7, 1969.

WILL O'STEEN





CENTER 6-1, 247 SENIOR

A two-year starter considered the leader and key piece to the offensive line puzzle. An excellent blocker who should push for all-conference honors this season. The "old man" on the line, he will be

looked to for leadership as well as outstanding play. HIGH SCHOOL: Played for Gene Harper at Gatewood Academy in Eatonton. PERSONAL: Son of Jerry and Sandra O'Steen; majoring in criminal justice; born May 21, 1970.

Will O'Steen, 61, a twoyear starter, is the veteran leader of the Blazer offensive line.



CHUCK STAMEY





TACKLE 6-4, 275 SOPHOMORE

A redshirt freshman last season who saw a lot of playing time, especially toward the end of the year. His solid play continued in the spring and he was listed as the starting left tackle at the end of

spring drills. HIGH SCHOOL: Played for John Drew at Hardaway High School in Columbus. PERSONAL: Son of Dr. and Mrs. Charles Stamey; majoring in political science; born Nov. 13, 1970.

MIKE TUGGLE





GUARD 5-11, 245 FRESHMAN

Was redshirted last year and moved up to the No. 2 left guard during the spring. Expected to push for a lot of playing time this season. Brother of VSC all-America Jessie Tuggle of the Atlanta Fal-

cons. HIGH SCHOOL: Played for Lloyd Bohannon at Griffin High School. PERSONAL: Son of Jessie and Ada Tuggle; undecided on a major; born July 10, 1972.

BOBBY WALDEN





GUARD 6-2, 250 FRESHMAN

Another redshirt freshman who is beginning to mature to the point that he could be a factor on this year's offensive line. Finished spring work as the No. 3 left guard on the depth chart. HIGH SCHOOL:

Played for Ricky Smith at Wilkinson County High School in Irwinton. PERSONAL: Son of Bobby and Shirley Walden; majoring in business administration; born Sept. 23, 1972.

DON KELLY





KICKER 5-8, 150 JUNIOR

Will take over the placekicking duties after two years as all-America Jack McTyre's understudy. Scored 17 points as a freshman, hitting 8-8 extra points and 3-4 field goals. Handled the holding duties

last year. Extremely accurate kicker who improved his range during the spring. HIGH SCHOOL: Played for Mike Hickman at Rickards High School in Tallahassee, Fla. PERSONAL: Son of Don and Nancy Kelly; majoring in business management; born June 8, 1970.

DEFENSE

ANTONIO EDWARDS





END 6-3, 255 JUNIOR

A first team all-conference player at defensive end last year who set a school record with 14 sacks. A dominant player with great quickness. Team's third leading tackler in 1990 with 63, 30 unassisted and

eight for losses to go with the 14 sacks. HIGH SCHOOL: Played for Jim Hughes at Colquitt County in Moultrie. PERSONAL: Son of Lorene Moore; undecided on a major; born March 10, 1970.

CARE	ER S	TATI	STIC	5			
	UT	AT	TOT	LOS	FR	INT	SAK
1989	29	23	52	6	0	0	4
1990	30	33	63	8	0	0	14
Totals	59	56	115	14	0	0	18

ANTHONY THORNTON





END 6-1, 215 SOPHOMORE

Moved to defensive end in the spring after playing last season as the backup tight end. Coaches believe it was one of the most successful experiments of spring drills. Will provide quality depth on both sides of

the defensive line. HIGH SCHOOL: Played for Tommy Perdue at R.E. Lee in Thomaston. PERSONAL: Son of Margaret Thornton; majoring in computer science; born Jan. 25, 1971.

MARCUS WALKER





END 6-1, 247 JUNIOR

A two-year starter who has played inside most of his career. Moved back outside during spring where coaches think he is most effective. Sixth leading tackler last season and second in sacks with five.

Gives Blazers two outstanding bookends on the defensive line. HIGH SCHOOL: Played for Larry Freeman at Warren County High School in Warrenton. PERSONAL: Son of Josephine Walker; undecided on a major; born Nov. 28, 1970.

	_	-	-	_		-			_		-
CA	P	F	E	P	ST	Δ	TI	15	т	ıc	5

	UT	AT	TOT	LOS	FR	INT	SAK
1989	25	13	38	5	1	0	3
1990	19	28	47	6	1	0	5
Totals	44	41	85	11	2	0	8

MARK DUGAR





TACKLE 6-1, 265 FRESHMAN

A redshirt freshman who made some strides in the spring and was working with the first and second unit at the end of spring work. Has ability to provide quality depth in the trenches. HIGH SCHOOL: Played for Dusty Triplett at Aiken (S.C.) High School. PERSONAL: Son of Betty Willis; undecided on a major; born Dec. 28, 1968.

HAROLD McCLAIN






TACKLE 6-1, 248 JUNIOR

Moved to tackle last season after starting at linebacker as a freshman. Slowed by injuries in spring but is expected to be in starting lineup this fall. Had 27 tackles in 1990, including four for losses and two

sacks. Very good quickness. HIGH SCHOOL: Played for Joe Compton at Irwin County High School in Ocilla. PERSONAL: Grandson of Sallie Mae McClain; undecided on a major; born Feb. 16, 1971.

CARE	ER ST	TATI	STIC	S			
	UT	AT	TOT	LOS	FR	INT	SAK
1989	29	24	53	3	0	0	0
1990	12	15	27	4	2	0	2
Totals	41	39	80	7	2	0	2



Harold McClain is expected to be a mainstay on defensive front this season.



Chris Davenport is expected to take charge at the strong side linebacker position.

RICHARD POPKIN





TACKLE 6-3, 265 JUNIOR

Transfer who was very impressive in the spring and was working with the first unit much of the time toward the end of spring drills. Hard-nosed player with good work habits. Will add solid depth to the

defensive line. HIGH SCHOOL: Played for Robert Davis at Warner Robins High School. PERSONAL: Son of Mike and Nancy Popkin; undecided on a major; born July 31, 1968.

DARREN TURNER





TACKLE 6-2, 305 JUNIOR

Transfer from Itawamba Junior College in Mississippi who immediately moved into the starting lineup during spring drills. Tremendous strength and surprising quickness for a player his size. Gives the

Blazers a quality pass rusher from the inside. A solid addition to the defensive front. HIGH SCHOOL: Played for Butch Brooks at Washington-Wilkes High School in Washington. PERSONAL: Son of Rosella Turner; majoring in criminal justice; born Nov. 22, 1969.

CHRIS DAVENPORT





LINEBACKER 6-0, 205 JUNIOR

Missed much of spring work with an injury but is expected to push for the starting job at the outside linebacker on the strong side. Part-time starter last season, recording 23 tackles. Good special teams

player. HIGH SCHOOL: Played for Bob Lord at Berkmar High School in Lilburn. PERSONAL: Son of Jimmy and Annette Davenport; undecided on a major; Born Oct. 2, 1970.

CARE	ER ST	ATI	STIC	S			
	UT	AT	TOT	LOS	FR	INT	BUP
1989	1	3	4	0	0	0	0
1990	10	13	23	0	0	0	1
Totals	11	16	27	0	0	0	1

CALVIN DAVIS





6-1, 230 SOPHOMORE

Played a strong backup role at middle linebacker last season but made a successful move to the strong outside linebacking job in the spring. Played extremely well during spring practice. HIGH SCHOOL:

Played for Dan Ragle at Baker High School in Columbus. PERSONAL: Son of Gail Arnold; undecided on a major; born March 2, 1972.

CAREE	R ST	ATIS	TICS				
	UT	AT	TOT	LOS	FR	INT	SAK
1990	4	15	19	0	0	1	0



JOHN GLADDEN





6-1, 192 SOPHOMORE

Continued to improve during spring after being used in a backup role as a freshman. Finished spring drills as the No. 1 linebacker on the weak side. Good instincts for the linebacker position. HIGH

SCHOOL: Played for Gene Cox at Leon High School in Tallahassee, Fla. PERSONAL: Son of Mr. and Mrs. Jim Gladden; undecided on a major; born Jan. 13, 1970.

C	A	R	E	E	R	S	T	A	T	ı	S	T	ı	C	S	
---	---	---	---	---	---	---	---	---	---	---	---	---	---	---	---	--

	UT	AT	TOT	LOS	FR	INT	SAK
1990	4	10	14	0	0	0	0

Danny Metcalf will be called on to lead the 1991 defense.



PAUL HALL





LINEBACKER 6-1, 204 SOPHOMORE

A part-time player last season who tacked on a solid spring performance at middle linebacker. Will be counted on to add depth in the middle and will be used on special teams as well. HIGH SCHOOL:

Played for Dexter Wood at Marietta High School. PERSONAL: Son of Rod and Harley Hall; majoring in sports medicine; born March 5, 1971.

CAREER STATISTICS

	UT	AT	TOT	LOS	FR	INT	BUP
1990	2	8	10	0	0	0	0

DANNY METCALF





LINEBACKER 6-1, 215 SENIOR

Took over the starting job in the middle during the spring after starting on the outside for two seasons. Team's second leading tackler last year with 64 playing on the weak side. Very smart player who will be counted on to be a leader on defense. HIGH SCHOOL: Played for J.D. Jones at Wakulla (Fla.) High School. PERSONAL: Son of Danny and Marion Metcalf; majoring in business management; born Nov. 10, 1969.

CAREE	R ST	ATIS	TICS				
	UT	AT	TOT	LOS	FR	INT	BUP
1987	13	5	18	4	0	0	1
1988	28	30	58	0	1	1	2
1990	22	42	64	3	1	1	4
Totals	63	77	140	7	2	2	7

BARRY ROBERSON





6-0, 215 JUNIOR

Played a lot his first two years but missed spring practice playing on the baseball team and will have to earn playing time this season. Team's No. 7 tackler last year with 43, including four for losses

to go with two sacks. Very strong with potential to be a big help at linebacker. HIGH SCHOOL: Played for Mike Pittman at Suwannee County High School in Live Oak, Fla. PERSONAL: Son of Joan Radford; majoring in business; born June 17, 1971.

CAREER STATISTICS UT AT TOT LOS FR INT SAK 1989 26 3 0 0 20 46 1990 4 0 2 17 26 43 0 0 2 37 52 89 Totals

WALT FOY





CORNERBACK 5-11, 174 FRESHMAN

Redshirt freshman who will be a big help to this year's team because of his versatility. Made the move to defense in the spring but continued to work at running back as well. Will also be used on special

teams. HIGH SCHOOL: Played for Danny Williams at Albany High School. PERSONAL: Son of Bill and Rhonda Foy; undecided on a major; born March 30, 1970.

ANTONIO HILL





CORNERBACK 5-10, 183 FRESHMAN

Sat out last season getting his grades in shape and is expected to step in and be a factor in the secondary this fall. Great quickness and instincts for the cornerback position. Will add depth. HIGH SCHOOL:

Played for Bobby Thomas at Warren County High School in Warrenton. PERSONAL: Son of Mr. and Mrs. Robert Fountain; undecided on a major; born Oct. 3, 1971.

ERIC LUKE





CORNERBACK 5-9, 166 SENIOR

Most experienced player in the secondary, having started for two seasons and filling nickel back role as a freshman. Played free safety as a sophomore but moved to the corner last year, where he was a steady performer, intercepting two passes. Also returns kickoffs. HIGH SCHOOL: Played for Butch Brooks at Washington-Wilkes High School in Washington. PERSONAL: Son of Calvin and Mozell Wiggs; undecided on a major; born Dec. 5, 1969.

CARE	ER ST	ATI	STIC	: 5			
	UT	AT	TOT	LOS	FR	INT	BUP
1988	30	19	49	1	0	0	1
1989	21	12	33	0	1	2	0
1990	15	8	23	1	0	2	1
Totals	66	39	105	2	1	4	2

DERICK McCANT






CORNERBACK 5-11, 195 JUNIOR

Missed spring practice after starting at cornerback last season. Was a wide receiver as a freshman but is more at home on defense. Expected to be a leader in the secondary this season. HIGH SCHOOL:

Played for Gene Brodie at Tift County High School in Tifton. PERSONAL: Son of Artis and Geneva McWhorter; majoring in criminal justice; born March 19, 1971.

UT AT TOT LOS FR INT BUP
1990 14 8 22 0 0 2 3



Derick McCant has a year's experience as a starting cornerback.

ERIC THOMPSON





CORNERBACK 5-10, 185 **JUNIOR**

Transfer from Bethune-Cookman who made a positive impression at cornerback during spring drills. Good speed and quickness and a hard hitter. Ended the spring as the starting corner on left side.

HIGH SCHOOL: Played for Paul Maechtle at Southeast High School in Bradenton, Fla. PERSONAL: Son of Mr. and Mrs. Raymond Thompson; majoring in business marketing; born Sept. 28, 1970

CHRIS DUPREE





STRONG SAFETY 6-1, 193 **JUNIOR**

Had one of the best springs of any player on defense, taking over the strong safety job. Smart player who has gained a lot of experience in two years and is ready to be a starter. Very active and aggressive.

HIGH SCHOOL: Played for Tony Fellows at Pebblebrook High School in Mableton. PERSONAL: Son of Len and Barbara Dupree; majoring in business; born July 5, 1970.

CAREER STATISTICS

BUP AT TOT LOS INI 1990 20 3

GARY THORNTON





FREE SAFETY 6-2, 205 **SOPHOMORE**

Another successful spring experiment, moving from wide receiver to free safety where coaches think he will be outstanding once he gains some experience. A tremendous natural athlete with size and

speed. Caught 10 passes for 130 yards and two TDs as a

rookie receiver last season. HIGH SCHOOL: Played for Tommy Perdue at Robert E. Lee in Thomaston. PERSONAL: Son of Margaret Thornton; majoring in computer science; born Jan. 25, 1971.

ROBERT WILLIAMS





FREE SAFETY 6-4, 185 **FRESHMAN**

A redshirt freshman wide receiver who was moved to free safety in the spring. Coaches think he can be a solid backup and will play more and more as he gains experience. Has size and speed to be a

good centerfielder in the secondary. HIGH SCHOOL: Played for Butch Brooks at Washington-Wilkes High School in Washington. PERSONAL: Son of Mr. and Mrs. James Avery; undecided on a major; born Feb. 1, 1972.

BRIAN CHESTNUTT





6-0, 206 **SENIOR**

Handled the punting chores most of the season a year ago, averaging 35.8 yards on 32 punts with a long of 52. Coaches want to see improvement in the punting game, and Chestnutt will have a

lot of competition for the job this fall. HIGH SCHOOL: Played for Gene Brodie at Tift County High School in Tifton. PER-SONAL: Son of Mr. and Mrs. Sam Chestnutt; majoring in biology; born Oct. 6, 1969.

CAREER STATISTICS

No. Yds Avg. Long 1990 32 1146 35.8 52

TREY GREEN






LONG SNAPPER 6-0, 227 FRESHMAN

Has the inside track to fill the important long snapping job in 1991. A redshirt freshman who honed his skills on the sidelines last year and did a solid job in the spring snapping for field goals. HIGH

SCHOOL: Played for Doug Tucker at Lee County High School in Leesburg. PERSONAL: Son of John and Gail Hudgens; undecided on a major; born Oct. 2, 1971.





1991 Valdosta State Alphabetical Roster

NO.	NAME	POS.	нт.	wt.	EXP.	CLASS	HOMETOWN	HIGH SCHOOL
78	Matt Alexander	OT	6-2	260	IL	Soph	Riverdale, GA	Riverdale
29	Ramon Allen	TB	6-1	199	3L	Sr	LaGrange, GA	LaGrange
23	Mike Baldwin	SS	6-1	188	IL	Soph	Woodstock, GA	Cherokee County
52	George Ball	OG	5-11	251		Frosh	Jackson, GA	Jackson
	Cary Balzer	SS	6-1	185		Frosh	Holiday, FL	Gulf
69	Brian Barnhill	OT	6-3	258		Frosh	Ellaville, GA	Tri-County
81	Marc Beach	WR	5-8	160		Frosh	Port Orange, FL	Spruce Creek
35	Travis Bembry	CB	6-1	190		Frosh	Warner Robins, GA	Northside-WR
	John Bennett William Blount	FB C	5-10 6-0	198 250		Frosh Frosh	Jesup, GA Vidalia, GA	Ware County Vidalia
75	Shawn Bostick	OT	6-3	277	IL	Soph	Forsyth, GA	Monroe Academy
11	Joey Brett	QB	6-1	185		Soph	Perry, GA	Westfield Academy
	Randy Carroll	SE	6-0	171		Frosh	Tampa, FL	Chamberlain
15	Brian Chestnutt	Р	6-0	206	IL	Sr	Tifton, GA	Tift County
63	Josten Clark	DT	5-11	268		Frosh	Perry, GA	Perry
54	Tommy Clark	C	6-3	220	lL	Soph	Orange Park, FL	Orange Park
76	John Covert	OT	6-1	280		_ Jr ˌ	Gainesville, FL	Buchholz
68	Billy Cumbess	OT	6-6	295	21	Frosh	Jennings, FL	Hamilton County
48 46	Chris Davenport Calvin Davis	WLB SLB	6-0 6-1	205 230	2L IL	Jr Soph	Lawrenceville, GA	Berkmar Baker
21	Reginald Davis	FL	5-9	177	3L	Sr	Columbus, GA Roberta, GA	Crawford County
21	Justin Dolan	WLB	6-0	207	JL.	Frosh	Jacksonville, FL	Bishop Kenny
73	Jody Dowda -	OT	6-5	285	IL	Jr	Canton, GA	Cherokee County
94	Mark Dugar	DT	6-1	265		Frosh	Augusta, GA	Aiken
22	Blake Duncan	FB	6-1	203	2L	Jr	Warner Robins, GA	Warner Robins
26	Chris Dupree	SS	6-1	193	2L	Jr	Mableton, GA	Pebblebrook
95	Antonio Edwards	DE	6-3	255	2L	Jr .	Moultrie, GA	Colquitt County
41	Mike Fitzpatrick	FL	5-8	156	IL	Soph	Tavernier, FL	Coral Shores
33	Walt Foy	CB	5-11	174	lı.	Frosh	Albany, GA	Albany
43 51	John Gladden	WLB LS	6-1 6-0	192 227	lL	Soph	Tallahassee, FL	Leon
87	Trey Green Steve Greer	TE	6-0	200		Frosh Frosh	Leesburg, GA Athens, GA	Lee County Clarke Central
38	Paul Hall	MLB	6-1	204	IL	Soph	Marietta, GA	Marietta
00	Rod Hausman	P	6-0	195		Frosh	Reynolds, GA	Taylor County
25	Tony Hill	СВ	5-10	183		Frosh	Warrenton, GA	Warren County
7	Dexter Holiday	SE	5-6	146	2L	Sr	Newnan, GA	Newnan
67	Bo Houston	OG	6-4	239	lL	Soph	Nashville, GA	Berrien County
	Jarrat Jordan	DE	6-0	230		Frosh	Orange Park FL	Orange Park
0	John Kaperak	DE	6-1	227	lı.	Frosh	Jacksonville, FL	Bishop Kenny
8	Don Keliy	K OT	5-8 6-3	150	IL	Jr Eh	Tallahassee, FL	Rickards
56	Roger Kennedy John Kenny	OG	6-2	255 255	2L	Frosh Sr	Zephyrhills, FL Guyton, GA	Zephyrhills Effingham County
3	Tim Lewis	SE	5-11	182	ZL	Jr	Fitzgerald, GA	Fitzgerald
84	Scott Long	TE	6-2	217	2L	Sr	Dublin, GA	Dublin
6	Eric Luke	CB	5-9	166	3L	Sr	Washington, GA	Washington-Wilkes
	Eddie Manders	OT	6-2	238		Frosh	Grovetown, GA	Evans
36	Derick McCant	CB	5-11	195	2L	Jr	Tifton, GA	Tift County
55	Harold McClain	DT	6-1	248	2L	Jr	Ocilla, GA	Irwin County
45	Danny Metcalf	MLB	6-1	215	3L	Sr	Panacea, FL	Wakulla County
	Billy Miller Heath Mills	TE CB	6-2 5-8	200 165		Frosh Frosh	Tucson, AZ	Fork Union Academy
31	Herbert Mingo	TB	5-10	205		Jr	Gordon, GA Homerville, GA	Tattnall Square Aca Clinch County
31	Gary Morton	WLB	5-11	200		Frosh	Arcadia, FL	Desoto
61	Will O'Steen	C	6-1	247	3L	Sr	Eatonton, GA	Gatewood
	Rozell Orr	SE	5-10	154		Soph	Valdosta, GA	Lowndes
72	Richard Popkin	DT	6-3	265		Jr	Warner Robins, GA	Warner Robins
	Jack Reeves	DE	6-1	205		Frosh	Arlington, GA	Southwest Georgia A
92	Barry Roberson	SLB	6-0	215	2L	Jr	Live Oak, FL	Suwannee
5	Tyrone Rogers	FB	5-10	205	- 10	Jr	Fitzgerald, GA	Fitzgerald
77	Chuck Stamey	OT	6-4	275	IL.	Soph	Columbus, GA	Hardaway
24 37	Chad Tanner Eric Thompson	TB CB	5-11 5-10	192 185	IL	Soph Jr	Davisboro, GA Bradenton, FL	Brentwood Academy Southeast
80	Anthony Thornton	DE	6-1	215	IL	Soph	Thomaston, GA	R.E. Lee
4	Gary Thornton	FS	6-2	205	ίĽ	Soph	Thomaston, GA	R.E. Lee
_	Joe Tinsley	FB	5-11	210	-	Frosh	Ft. Lauderdale, FL	Stranahan
70	Mike Tuggle	OG	5-11	245		Frosh	Griffin, GA	Griffin
74	Darren Turner	DT	6-2	305		Jr	Washington, GA	Washington-Wilkes
	Dennis Turner	FB	5-10	193		Frosh	Jacksonville, FL	Bourne
71	Bobby Walden	OG	6-2	250	1.	Frosh	McIntyre, GA	Wilkinson County
1	Calvin Walker	SE	5-8	148	IL.	Soph	Augusta, GA	Butler
93	Marcus Walker	DE	6-1	247	2L	Jr E	Warrenton, GA	Warren County
	Shawn Watson Jerry Willard	DB MLB	5-10 5-11	169 208		Frosh Frosh	Comer, GA Lithonia, GA	Madison County Lithonia
20	Robert Williams	FS	6-4	185		Frosh	Washington, GA	Washington-Wilkes
			3.4	. 50				

1991 FOOTBALL NUMERICAL ROSTER



No.	Name	Pos.
1	Calvin Walker	SE
3	Tim Lewis	SE
4	Gary Thornton	
5	Tyrone Rogers	FB
6	Eric Luke	СВ
7	Dexter Holiday	SE
8	Don Kelly	R
11	Joey Brett	QB
15	Brian Chestnutt	P
20	Robert Williams	FS
21	Reginald Davis	FL
22	Blake Duncan	FB
23	Mike Baldwin	SS
24	Chad Tanner	
25	Tony Hill	CB
26	Chris Dupree	SS
29		ТВ
31		
33	Walt Foy	

No.	Name	Pos.
35	Travis Bembry	CB
36	Derick McCant	
37	Eric Thompson	CB
38	Paul Hall	MLB
41	Mike Fitzpatrick	FL
43	John Gladden	WLB
45	Danny Metcalf	MLB
46	Calvin Davis	
48	Chris Davenport	
51	Trey Green	LS
52	George Ball	OG
54	Tommy Clark	C
55	Harold McClain	DT
56	John Kenny	OG
61	Will O'Steen	C
63		
67	Bo Houston	OG
68	Billy Cumbess	

No.	Name	Pos.
69	Brian Barnhill	OT
70	Mike Tuggle	OG
71	Bobby Walden	OG
72	Richard Popkin	DT
73	Jody Dowda	
74	Darren Turner	DT
75	Shawn Bostick	OT
76	John Covert	OT
77	Chuck Stamey	OT
78	Matt Alexander	OT
80	Anthony Thornton	DE
81	Marc Beach	WR
84	Scott Long	TE
87	Steve Greer	TE
92	Barry Roberson	SLB
93	Marcus Walker	DE
94	Mark Dugar	DT
95	Antonio Edwards	DE

1991 SIGNEES

Name	Position Ht.	Wt.	High School	Hometown	Name	Position	Ht.	Wt.	High School	Hometown
Charlie Angrish	DB 5-11	155	Americus	Americus, Ga.	Andy Jones	OL	5-11	260	Bainbridge	Bainbridge, Ga.
Anthony Baker	DB 6-1	180	Worth County	Sylvester, Ga.	Mallory Jones	WR	5-10	165	Crisp County	Cordele, Ga.
Keith Boggs	QB 6-0	165	South Cobb	Austell, Ga.	Phil Kennedy	K	5-9	165	Westfield	Perry, Ga.
Joey Brett*	QB 6-0	185	Westfield	Perry, Ga.	Tim Lewis#	WR	5-9	1 <i>7</i> 5	Fitzgerald	Fitzgerald, Ga.
Willie Byrd	DL 6-3	240	Southwest	Macon, Ga.	Cameron Long	DL	6-1	230	Tattnall Square	
Rueben Chandler	OL 6-3	235	Gatewood	Eatonton, Ga.	Herbert Mingo#	RB	5-10	205	Clinch County	Homerville, Ga.
Clay Clark	OL 6-2	250	Camden County	St. Marys, Ga.	Chadwick Mosley	Р	6-4	210	Briarwood	
Vidal Colson	RB 5-7	155	Crisp County	Cordele, Ga.	Nicholas Mrvos	OL	5-10	230	Cedar Shoals	Athens, Ga.
John Covert*	OL 6-1	305	Buccholz	Gainesville, Fla.	Chris Norris	QB	6-0	190	Thomson	Thomson, Ga.
Kevin Crosby	RB 5-11	190	Jefferson	Jefferson, Ga.	Ken Rakestraw	DB	5-9	150	Jackson County	Jefferson, Ga.
Stanley Flanders	WR 5-11	175	Bainbridge	Bainbridge, Ga.	Tyrone Rogers#	RB	5-10	200	Fitzgerald	Fitzgerald, Ga.
Dusty Gunn	QB 6-0	180	Cedar Shoals	Athens, Ga.	Cornelius Seymou	r DB	5-11	185	Pelham	Pelham, Ga.
Scott Hancock	DB 5-11	180	Cedar Shoals	Athens, Ga.	Jeffrey Simmons	DL	5-11	250	Crisp County	Cordele, Ga.
Alan Hardy	OL 6-1	240	Gatewood	Eatonton, Ga.	Etris Snow	WR	5-9	170	Worth County	Sylvester, Ga.
Ernest Harris	QB 6-2	190	Peach County	Fort Valley, Ga.	Brad Tate	LB	5-10	200	Clarkson	Clarkson, Ga.
Jonathan Harris	QB 6-2		West Hall	Gainesville, Ga.	Eric Thompson ^{&}	DB	5-10	185	Tampa, Fla.	
Erasmus Harvey	LB 5-11	205	Sumter County	Americus, Ga.	Darren Turner®	DL	6-2	275	Washington-Wilkes	Washington, Ga.
Chris Hatcher	QB 5-11	175	Mt. De Sales	Macon, Ga.	Angelo Williams	WR	5-7	160	Early County	Blakely, Ga.
Tom Hopkins	TE 6-1	190	Washington-Wilkes	Washington, Ga.	Shay Williams	LB	5-11	205	Peach County	Fort Valley, Ga.
James Hubbard	OL 5-11		Albany	Albany, Ga.	Tyrone Williams	DL	6-3	250	Baker	Columbus, Ga.

^{*} Transfer from South Carolina, * Transfer from College of the Sequoias (California), * Transfer from Northeast Oklahoma Junior College, * Transfer from Bethune-Cookman,

[®] Transfer from Itawamba (Miss.) Junior College



Valdosta State head coach Mike Cavan is surrounded by the Blazer Girls, a group of beautiful VSC coeds who serve as the official recruiting hostesses for the Blazers. The girls are further identified in their head shots surrounding this photo and on the opposite page.

THE BLAZER GIRLS

1991-92 OFFICERS Stacie Stott, President Carla Carter, Vice-President Leigh Ann Kirkland, Secretary Niki Armstrong, Treasurer



Stacie Stott Leary, Ga.





Carla Carter Valdosta, Ga.



Leigh Ann Kirkland Douglas, Ga.



Niki Armstrong



Andrea Dominey Valdosta, Ga.



Monica Franklin Thomasville, Ga.



Pollyanna Boykin Valdosta, Ga.



Nicole Anderson Jasper, Fla.



Kecia Strickland Waycross, Ga.



Avis Wilson Valdosta, Ga.



Wendy Connell Valdosta, Ga.



Deena Godwin Melanie Morris Lilburn, Ga. Nashville, Ga.



Donna Holley Ashburn, Ga.



Carla Houston Bainbridge, Ga.



Rhonda Lowe The Rock, Ga.



Kelly Clarkson Kingsland, Ga.



Chevelle Johnson Macon, Ga.



Penny Strickland Moultrie, Ga.



Dawn Wheeler Alma. Ga.



Debbie Jobst Duluth, Ga.



Robin Reese Albany, Ga.



Lee Ann Mitchell Windermere, Fla.



Amy Brinkley Thomasville, Ga.



Charlotte Clarkson Kingsland, Ga.



Susan Haase Dunwoody, Ga.



Michele McWhite Pelham, Ga.



Valarie Vazquez Blakely, Ga.



Pam Shop Valdosta, Ga.



Laurie Jobst Duluth, Ga.



Tricia McAlister Albany, Ga.



Jeanne Lee Lake Park, Ga.



Cathy Brodie Thomaston, Ga.



Stephanie Jones Ft. Stewart, Ga.



Brandy Connelly Thomasville, Ga.



Tami Johnson Bainbridge, Ga.



Tracey Cobb Davisboro, Ga.

A							
A	1000	Jody Dowda, OT	1990	Mark Lawson, LB	1982-84	Ben Reaves, TE	1983-86
Ashley Abrams, DB	1982	Blake Duncan, FB	1989-90	Ray Lloyd, C	1983-86	Charles Reddick, DT	1987-88
Howard Akers, WR	1987-88	Chuck Dunmon, OT	1982-85	Scott Long, TE	1989-90	Keith Reddings, DE	1983-86
Matt Alexander, OT	1990	Chris Dupree, SS	1989-90	Scottie Long, LB	1986	Quniton Reed, DB	1983-84
Jody Allen, DE	1982	C		Stan Long, OG	1983	Robert Renfro, DT	1983-84
Ramon Allen, RB	1988-90	E		Mikeal Lovejoy, DB	1986-88	Luis Reveiz, K	1983
Steve Allen, OT	1982	John Eaton, OG	1982	Eric Luke, DB	1988-90	Jason Richards, OG	1990
Tony Allen, RB	1985	Antonio Edwards, DE	1989-90	AA		Freddie Richardson, LB	1990
Greg Alley, OG	1982-83			M		Rusty Rivers, OG	1984
Carl Armstrong, WR	1982	F		George Mackey, DE	1982	Barry Roberson, LB	1989-90
Cary Arneson, DB	1982	Leon Farmer, LB	1985	Kevin Maddox, P	1987	Lee Rourk, LB	1983
Eddie Ashley, RB	1990	Ken Fasnacht, WR	1983	Terry Mallory, QB	1983-86	John Royal, LB	198 <i>7</i>
D		Eric Faulkner, DE	198 4 -8 7	Brad Martin, WR	1983	C	
В		Randy Fisher, WR	1986-89	Derryl Mason, WR	1983-84	S	
Keith Backstrom, LB	1988-89	Mike Fitzpatrick, WR	1990	Timmy Massey, DB	1982-85	Homer Sanders	1983
Mike Baldwin, DB	1990	Reggie Ford, WR	1982	William Massey, RB	1985	Drew Sauls, WR	1984-85
Bryan Banks, OT	198 4 -87	Cliff Fouty, LB	1982-83	Alvoid Mays, DB	1984	Mike Scantling, TE	1983
Rodrigus Bartell, WR	1986	Jimmy Francis, DB	1982-85	Mike McBride, RB	1982	Richard Schilie, TE	1983
						Clifford Scott, SS	1987-90
						Deon Searcy, FS	1987-90
1 100						Mike Sellars, C	1986-87
1/0/	` _) A A L			Brock Sellers, C	1982
		. I I I I I K	$r \sim r$	-1/1		Andy Sharpless, OG	1982-84
A 17		TTER		\		Kelvin Sheppard, WR	1982-83
			- v			Pete Shutters, NG	1982-83
The second second			THE RESERVE OF THE PARTY.	N SOUTH AND S		Dean Siegel, DE	1984-85
						Albert Smith, RB	1984, 1987
						Anthony Smith, LB	1983
						Dallis Smith, DB	1983-86
Brad Bauer, R	1982-84	Rodney Fulk, R	198 <i>7</i>	Derick McCant, CB	1989-90	Dennis Smith, DB	1983-86
Pernell Bee, RB	1983	Darrell Funderburk, Q	B 1985-88	Harold McClain, LB	1989-90	Jerome Smith, DE	1983
Stacey Blake, OT	1982-83			Clint McCrory, NG	1982	Tracy Soles, RB	1982-83
Andy Blanchard, LB	1984-86	G		Mike McCullough, P	1988-89	Chuck Stamey, OG	1990
Jerimiah Blount, RB	1987	Cedric Gantt, DT	1986	Alex McKinnie, RB	1982-83	Dan Stickland, DT	1983-86
Oliver Blount, DT	1985-86	Bert Gelis, DT	1985-88	James McRae, TE	1986-87	James Strickland, C	1982
Steve Bodi, DE	1988-89	James Gibson, DT	1983-86	Jack McTyre, K	1988-90	Mel Stripling, OT	1982
Elson Bolar, DT	1983-84	David Gilyard, LB	1982	Danny Metcalf, LB	1987-88, 1990	Ricky Sutton, NG	1982
Keith Bonnell, OT	1983-85	John Gladden, LB	1990	Keith Miles, DE	1987	R.D. Swain, OG	1983-86
Bobby Booker, LB	1987-89	John Gray, DT	1982-83	Charles Mitchell, LB	1984-86	Ricky Swales, DE	1990
Shawn Bostick, OT	1990	Kevin Gray, WR	1984	Bob Mitchell, WR	1983	,	
Robert Boyette, NG	1982	Steve Griffin, QB	1982-83	Clifton Montgomery, RI		Т	
Michael Brenton, OG	1987-90	Ryan Grubbs, LB	1984	Donald Monts, OG	1982	Chad Tanner, RB	1990
Terrence Brisbon, RB	1984		.,,,,	Keith Moore, K	1983-86	Darrell Tarver, DE	1986-89
Jason Brock, OG	1989	Н		Robert Morris, DE	1986-89	Larry Tatum, C	1984
Jimmy Brookins, LB	1985-88	Paul Hall, LB	1990	Jackson Mosley, DB	1982	Darrien Teals, WR	1985-88
Charles Brooks, DT	1985	Stanley Hall, RB	1989-90	Scott Mowry, LB	1985-88	Freddie Thomas, LB	1984-85
Giranico Di Gollo, Di	.,,,,	Wayne Hamm, TE	1982-84	Tony Murphy, LB	1987	Curtis Thompson, LB	1983
C		Jeff Hanton, DB	1982-83, 85-86	rony morphy, LD	1707	Hugh Thompson, QB	1982
Rod Callaway, DT	1987-90	Donnie Harrell, RB	1985-88	N		Anthony Thornton, TE	1990
Bret Calzaretta, LB	1982	Derrick Harris, DB	1983-84	Clay NeSmith, DT	1986	Gary Thornton, WR	1990
Cedric Campbell, RB	1984	Dwayne Hart, DB	1987-90	Anthony Newsome, DE		Jessie Tuggle, LB	1983-86
Vince Capece, LB	1983-85	Mike Henry, C	1983-84	David Niemeyer, DT	1982	John Turley, DE	1984
Harvey Carter, NG	1982	Chester Hightower, LB	1986	John Norris, OT	1984-87	301111 10110y, DE	1704
Mark Catano, OT	1982-83	Dexter Holiday, WR	1986, 1989-90	20 101113, 01	1,040,	V	
Brian Chestnutt, P	1989-90	Jimmy Holton, OG	1987	0		Max Vickers, RB	1983-86
Henry Chubb, RB	1982-83	Bo Houston, OG	1990	Alex Oakes, LB	1988	THAN TICKETS, NO	1703-00
Eric Clark, RB	1985-88	Greg Hoven, WR	1984-85	Calvin Orr, DB	1986-89	W	
Tommy Clark, C	1990	Doug Hunter, QB	1983-85	Willie Osborn, WR	1989	Jay Walls, DT	1983-85
Cary Cody, WR	1982, 84-86	Doog Florilet, Go	1703-03	Will O'Steen, C	1988-90	Calvin Walker, WR	1990
Jay Coley, WR	1982, 84-86			James Owens, QB	1988-90		1989-90
, ,,		Edward Jackson, CB	1987-89	James Owens, Gb	1702	Marcus Walker, DL	
Marcus Copeland, FB	1987-90 1987	Jerome Jackson, CB		Р		Geoff Walters, QB	1984-85
Roger Copeland, LB	1987-90		1982-83, 86 1985		1000 00	Emmett Wakins, DB	1984-87
Tye Cottle, QB		Stonewall Jackson, RB		Ted Palmer, DS	1988-90	Zim Watters, DT	1986
Vic Crawford, DB	1984	Eric Jarvis, C Willie Jefferson, LB	1982-83	Lenny Parker, LB	1983-84	Arthur Webb, WR	1984
Elkannah Crockett, DB	1982		1983	Michael Parker, OT	1987-90	Kelly Wells, OT	1988-90
D		Kenny Jennings, DB	1983-84	Buddy Phillips, OT	1987-88	Derwin Whatley, DB	1986
	1004 07	Casey Johnson, DE	1990	Larry Pividal, TE	1982	Robert Wheeler, TE	1989
Mark Dace, QB	1984-87	Keith Jones, TE	1986-89	Alan Pohalski, NG	1982	David White, LB	1988
J.D. Daniels, WR	1982	Maurice Jordan, DT	1986-89	Eric Porter, LB	1988	Bill Wilhelm, TE	1983-86
Chris Davenport, LB	1989-90	K		Sammie Price, DT	1985	David Williams, TE	1982
Calvin Davis, LB	1990		1000	Don Pumphrey, OT	1984-85	Fitzgerald Williams, DB	1985-86
Kelvin Davis, DT	1988	Don Kelly, K	1990	R		Michael Williams, RB	1984
Reginald Davis, RB	1988-89	John Kenny, DT	1989-90		100 / 07	Randy Williams, C	1988-89
Rick Davis, QB	1982	Scott Klees, QB	1990	Jerry Randall, DT	1984-85	Rod Williams, OT	1982
Fran Delaney, DS	1988-89			Jessie Randle, DB	1990	Wilbur Williams, RB	1984-85

1988

Jessie Randle, DB Buddy Ratledge, OT

1983-85

Wilbur Williams, RB

Hershel Wooten, DT

1984-85

1985-86

Lance Laskey, TE

1989

1982

Fran Delaney, DS Richard DeWees, LB

Artie Dovers, OG

THE OPPONENTS



Head Coach: Gene McDowell University of Central Florida

Head Coach: Doug Porter Fort Valley State College



UNIVERSITY OF CENTRAL FLORIDA

SEPT. 14 7:00 P.M. (EDT)Martin Stadium, Valdosta, Ga.

Location: Orlando, Fla. **Enrollment:** 22,000

President: Dr. Robert Bryan
Athletic Director: Gene McDowell

Nickname: Knights
Conference: Independent

National Affiliation: NCAA I-AA Stadium: Florida Citrus Bowl (70,000)

Head Coach: Gene McDowell
Alma Mater: Florida State 1963
Record at UCF: 42-28 (6 years)

Phone: (407) 823-2342 **Series Record:** UCF leads 3-2

Assistants: Paul Lounsberry, Don Pollard, Mike Kruczek, Bob Shackelford, Randy Romero, Dana Martin, Robert Ector

1990 Record: 10-4
Basic Offense: Pro Set
Basic Defense: Multiple

Sports Information Director: Bob Cefalo Office: (407) 823-2464; Fax: 823-5266

Press Box:

Top Returnees: QB Ron Johnson, RB Willie English, OT Alex Goforth, S Eric Buckley, LB Bob Spitulski, DL Shane Law.

Lettermen Returning: 33 (13 off, 20 def)

1991 SCHEDULE

Aug. 31_	Troy State
Sept. 7	at James Madison
Sept. 14	at VALDOSTA STATE
Sept. 21	East Carolina
Sept. 28	Bethune-Cookman
Oct. 5	at Arkansas State
Oct. 12	Samford
Oct. 26	at Georgia Southern
Nov. 2	Savannah State
Nov. 9	at Liberty
Nov. 16	Millersville Millersville

1990 RESULTS (10-4)

, ,	0 1230213 (10 1)	
16	Troy State	10
12	Eastern Kentucky	_24
42	Bethune-Cookman	9
28	Memphis State	37
49	Kentucky State	0
37	Samford	_16
17	Georgia Southern	_38
49	Southern Illinois	_14
28	Liberty	6
24	Slippery Rock	_21
63	Texas Southern	6
20	Youngstown State	_17
52	William& Mary	38
7	Georgia Southern	44

FORT VALLEY STATE COLLEGE

SEPT. 21 7:00 P.M. (EDT)Martin Stadium, Valdosta, Ga.

Location: Fort Valley, Ga.

Enrollment: 2100
President: Dr. Oscar Prater
Athletic Director: Doug Porter

Nickname: Wildcats
Conference: SIAC

National Affiliation: NCAA II Stadium: Wildcat (6000) Head Coach: Doug Porter Alma Mater: Xavier 1952 Record at FVSC: 78-34-4 Phone: (912) 825-6208 Series Record: VSC leads 3-1

Assistants: Richie Wells, Bruce Mullen,

Thomas Ragin, Dean Brown, Vic Matthews, John Rhodes 1990 Record: 4-7, 2-5 in SIAC

Basic Offense: 1
Basic Defense: 4-3

Sports Information Director: Russell Boone

Office: (912) 825-6319 Fax: (912) 825-6394

Top Returnees: QB Tom Ruban, WR Darron Turner, RB Scottie Mitchell, DT Todd

White, DE Lanarido Perry

Lettermen Returning: 39 (21 off, 18 def)

1991 SCHEDULE

Sept. 7	Miles
Sept. 14	at Morehouse
Sept. 21	at VALDOSTA STATE
Sept. 28	Morris Brown
Oct. 5	Clark
Oct. 12	at North Alabama
Oct. 26	at Alabama A&M
Nov. 2	at Tuskegee
Nov. 9	Savannah State
Nov. 16	Albany State

1990 RESULTS (4-7*)

6	Norfolk State	30
7	Morehouse	19
33	Cheyney State	14
18	Morris Brown	24
21	Clark	27
0	Albany State	35
28	Knoxville	10
15	Alabama A&M	28
28	Tuskegee	34
22	Savannah State	64
14	Kentucky State	16
• inclu	dos two forfait wins	

includes two forfeit wins

JACKSONVILLE STATE UNIVERSITY

SEPT. 28 1:00 P.M. (EDT) Martin Stadium, Valdosta, Ga.

Location: Jacksonville, Ala.

Enrollment: 8200

President: Dr. Harold McGee Athletic Director: Jerry Cole Nickname: Gamecocks Conference: Gulf South National Affiliation: NCAA II

Stadium: Paul Snow Memorial (15,000)

Head Coach: Bill Burgess Alma Mater: Auburn 1963 Record at JSU: 45-20-3 (6 years) Phone: (205) 782-5365

Phone: (205) 782-5365 **Series Record:** JSU leads 6-3

Assistants: Charlie Maniscalco, Eddie Garfinkle, Roland Houston, Wayne Lee, Greg Stewart, David Sikes, Jay Brown 1990 Record: 9-3, 6-2 in GSC (2nd)

Basic Offense: Wishbone **Basic Defense:** 4-4

Sports Info Director: Mike Galloway Office: (205) 782-5377; Fax: 782-5958

Press Box: 782-5585

Top Returnees: FB Terrence Bowens, HB Sean Richardson, K Slade Stinnett, DT John Sanders, DE Darren Green. **Lettermen Returning:** 37 (19 off, 18 def)

1991 SCHEDULE

Sept. 14	Alabama A&M
Sept. 21	West Georgia
Sept. 28	at VALDOSTA STATE
Oct. 5	Mississippi College
Oct. 12	at Delta State
Oct. 19	North Alabama
Nov. 2	Wofford
Nov. 9	at Livingston
Nov. 16	at Kentucky State

1990 RESULTS (9-3)

27	Alabama A&M	7
44	West Georgia	9
17	VALDOSTĂ STATE	18
7	Mississippi College	17
17	Delta State	13
41	North Alabama	25
21	UT Martin	7
21	Wofford	7
21	Troy State	1C
31	Livingston	9
38	North Alabama	14
7	Mississippi College	14

TROY STATE UNIVERSITY

OCT. 5 1:00 P.M. (EDT) Martin Stadium, Valdosta, Ga.

Location: Troy, Ala. **Enrollment:** 4000

President: Dr. Jack W. Hawkins **Athletic Director:** Robert E. Stewart

Nickname: Trojans Conference: Independent

National Affiliation: NCAA I-AA Stadium: Memorial (12,000) Head Coach: Larry Blakeney Alma Mater: Auburn 1970 Record at TSU: First Year Phone: (205) 670-3480 Series Record: TSU leads 5-4

Assistants: Don Jacobs, Johnny Williams, Mike Turk, Wayne Bolt, Kurt Crain, Mark

Fleetwood, David Mims

1990 Record: 5-5, 4-4 in GSC (5th)

Basic Offense: 1 Basic Defense: 4-3

Sports Information Director: Tom Ensey Office: (205) 670-3480; Fax: 670-3278 Press Box Phone: (205) 670-3229 Top Returnees: FB Tony Jackson, QB

Steve Summers, RB Derrick Moore, LB Michael Herbert, SE Julius Pittman Lettermen Returning: 26 (14 off, 12 def)

1991 SCHEDULE

Aug. 31	at Central Florida
Sept. 14	West Georgia
Sept. 21	Nicholls State
Sept. 28	at Alabama State
Oct. 5	at VALDOSTA STATE
Oct. 12	Southern Illinois
Oct. 19	at Western Kentucky
Oct. 26	North Alabama
Nov. 2	at Samford
Nov. 9	at Arkansas State
Nov. 16	at Georgia Southern

1990 RESULTS (5-5)

	0 11 2 2 2 1 3 7	
10	Central Florida	16
28	West Georgia	7
31	Livingston	6
20	VALDOSTA STATE	22
16	Mississippi College	36
42	Delta State	28
6	North Alabama	17
41	UT Martin	33
10	Jacksonville State	21
24	Nicholls State	23



Head Coach: Bill Burgess Jacksonville State University





Head Coach: Larry Blakeney Troy State University





Head Coach: Lloyd Sisco Livingston University





Head Coach: Ron Jurney West Georgia College



LIVINGSTON **UNIVERSITY**

1:00 P.M. (CDT) Tiger Stadium, Livingston, Ala.

Location: Livingston, Ala.

Enrollment: 1900

President: Dr. Asa Green Athletic Director: Dr. Jim Pate

Nickname: Tigers Conference: Gulf South National Affiliation: NCAA II Stadium: Tiger (8500) **Head Coach:** Lloyd Sisco

Alma Mater: Buena Vista 1964 Record at LU: First year

Phone: (205) 652-9661 Series Record: VSC leads 8-1

Assistants: Willie Slater, Butch Caldwell, Tyler Sisco, Gary Hughes, Brian Maner, Pat Drummond, Mike Cavnar, Todd Sisco

1990 Record: 3-8, 1-7 in GSC (8th) **Basic Offense:** Delaware Wing T

Basic Defense: 4-3

Sports Information Director: Dee Outlaw Office: (205) 652-9661 Ext. 370

Fax: 652-9661 Ext. 480; Press Box: 652-9406

Top Returnees: WR Willie Ivy, TE Dusty Goode, DT Jeff Nick, DT Antonio Barnes,

LB Terry Langston.

Lettermen Returning: 46 (25 off, 21 def)

1991 SCHEDULE

Sept. 7	East Texas State
Sept. 14	at Gardner-Webb
Sept. 21	Albany State
Sept. 28	at Arkansas-Monticello
Oct. 5	at West Georgia
Oct. 12	VALDOSTA STATE
Oct. 19	at Mississippi College
Oct. 26	Delta State
Nov. 2	at North Alabama
Nov. 9	Jacksonville State

77	O KESULIS (3-0)	
6	East Texas State	45
43	Gardner-Webb	10
6	Troy State	31
34	Newberry	7
33	West Georgia	27
7	VALDOSTA STATE	46
0	Mississippi College	36
18	Delta State	36
10	North Alabama	54
10	UT Martin	21
9	Jacksonville State	31

WEST GEORGIA COLLEGE

OCT. 19 1:00 P.M. (EDT) Martin Stadium, Valdosta, Ga.

Location: Carrollton, Ga. Enrollment: 7072

President: Dr. Maurice Townsend Athletic Director: Dr. David Dugan

Nickname: Braves Conference: Gulf South Affiliation: NCAA II Stadium: Grisham (6500) **Head Coach:** Ron Jurney Alma Mater: Millsaps 1977 Record at WGC: 1-10 (1 year) Phone: (404) 836-6539 Series Record: VSC leads 8-0

Assistants: Charlie Fisher, Jeff Durden, Gary Otten, Ron Davenport, Ron Wright, Ken Hite, Glenn Spencer, Steve Collins **1990 Record:** 1-10, 0-8 in GSC (9th)

Basic Offense: Multiple **Basic Defense: 4-3**

Sports Info Director: Susan Hite Office: (404) 836-6542; Fax: Same

Press Box: 836-1776

Top Returnees: RB Shane Reinhardt, QB Mike Gwyn, WR Bobby Greene, DB

Tyler Bonner, LB Chris Opolka

Lettermen Returning: 34 (18 off, 16 def)

1991 SCHEDULE

Sept. 7	Alma
Sept. 14	at Troy State
Sept. 21	at Jacksonville State
Sept. 28	Clark
Oct. 5	Livingston
Oct. 12	at Wofford
Oct. 19	at VALDOSTA STATE
Oct. 26	Mississippi College
Nov. 2	at Delta State
Nov. 9	North Alabama
Nov. 16	at Lane

1990 RESULTS (1-10)

49	Miles	C
7	Troy State	28
9	Jacksonville State	44
35	American International	41
27	Livingston	33
25	Wofford	27
2	VALDOSTA STATE	37
1 <i>7</i>	Mississippi College	44
9	Delta State	28
7	North Alabama	45
20	UT Martin	24

LEES-McRAE COLLEGE

OCTOBER 26
1 P.M. (EDT)
Martin Stadium Valda

Martin Stadium, Valdosta, Ga.

Location: Banner Elk, N.C.

Enrollment: 850

President: Dr. Bradford L. Crain **Athletic Director:** Don Baker

Nickname: Bobcats Conference: Independent National Affiliation: NAIA Stadium: Tate Field (2000) Head Coach: John Pate

Alma Mater: North Georgia 1976

Record at L-M: First year Phone: (704) 898-5241 **Series Record:** First meeting

Assistants: Dan Higgins, Todd Knight,

Brian Dameron

1990 Record: 6-5 (junior college)

Basic Offense: Hambone Basic Defense: 4-3

Sports Info Director: Scott Ballard Office Phone: (704) 898-9454 Home Phone: (704) 898-9743

Top Returnees: QB Randy Meredith, WR Kip

Bembry, TE Jack Teachey, LB Chris York, LB Murphy Duckett

Lettermen Returning: 14 (7 off, 7 def)

1991 SCHEDULE

Sept. 7	at Catawba
Sept. 14	at Concord
Sept. 21	Livingstone
Sept. 28	Gardner-Webb
Oct. 5	at West Virginia Tech
Oct. 12	at Newberry
Oct. 26	at VALDOSTA STATÉ
Nov. 2	at Mars Hill
Nov. 9	Knoxville

1990 RESULTS (6-5)

28	Furman JV	7
41	Fork Union	0
2	Appalachina State JV	0
19	Chowan	15
10	Potomac State	36
21	Nassau	23
23	Montgomery	28
28	North Greenville	22
26	Marion Institute	42
8	Butler County	23

MISSISSIPPI COLLEGE

NOV. 2 5:00 P.M. (CST) Robinson-Hale Stadium, Clinton, Miss.

Location: Clinton, Miss. **Enrollment:** 4000

President: Dr. Lewis Nobles
Athletic Director: To Be Named

Nickname: Choctaws Conference: Gulf South National Affiliation: NCAA 11 Stadium: Robinson-Hale (8500)

Head Coach: Alma Mater:

Record at MC: First year Phone: (601) 925-3342 Series Record: MC leads 8-1 Assistants: Terry McMillan, Ricky Herzog, Joel Hudson, Charlie Coles, Laurin Collins

1990 Record: 11-2, 8-0 in GSC (lst)

Basic Offense: Multiple **Basic Defense:** Multiple

Sports Info Director: Norman Gough Office: (601) 925-3255; Fax: 925-3818

Press Box: 925-3342

Top Returnees: QB Dexter Rouhlac, FB Robert Taylor, C Sean Oakley, LB Roderick Magee, SS Metric Thompson **Lettermen Returning:** 37 (20 off, 17 def)

1991 SCHEDULE

Aug. 31	Central Arkansas
Sept. 14	North Alabama
Sept. 21	at Henderson State
Sept. 28	at Northeast Louisiana
Oct. 5	at Jacksonville State
Oct. 19	Livingston
Oct. 26	at West Georgia
Nov. 2	VALDO STA STATE
Nov. 9	at Appalachian State
Nov. 16	at Delta State

1990 RESULTS (11-2)

	0 11 - 0 - 1 - 1	
21	North Alabama	_10
7	Northeast Louisiana	<u> </u>
44	UT Martin	_14
17	Jacksonville State	7
36	Troy State	_16
36	Livingston	0
44	West Georgia	17
17	VALDO STĂ STATE	10
31	Nicholls State	20
35	Delta State	_ 17
70	Wofford	 19
14	Jacksonville State	_ 7
8	Indiana (PA)	27



Head Coach: John Pate Lees-McRae College





Interim Head Coach: Terry McMillan Mississippi College





Head Coach: Don Skelton Delta State University





Head Coach: Bobby Wallace University of North Alabama



DELTA STATE UNIVERSITY

NOV. 9 1:00 P.M. (EST) Martin Stadium, Valdosta, Ga.

Location: Cleveland, Miss.

Enrollment: 4038

President: Dr. Kent Wyatt **Athletic Director:** Dr. Jim Jordan

Nickname: Statesmen
Conference: Gulf South
National Affiliation: NCAA II
Stadium: Travis E. Parker (8000)
Head Coach: Don Skelton

Alma Mater: Delta State 1963 Record at DSU: 15-14-2 (3 years)

Phone: (601) 846-4132 **Series Record:** DSU leads 6-2-1

Assistants: Ray Bridges, Steve Campbell,

Melvin Smith, Britt Stender

1990 Record: 5-5, 4-4 in GSC (6th)

Basic Offense: Multiple **Base Defense:** 50

Sports Info Director: Jody Correro

Office: (601) 846-4677; Fax: 846-4679

Press Box: 846-4590

Top Returnees: TB Revis Davis, TB Ollie Thigpen, WR Greg Green, LB Michael

Greer, DL Richard Whigham

Lettermen Returning: 37 (17 off, 20 def)

1991 SCHEDULE

Aug. 31	at Southern Mississippi
Sept. 7	Henderson State
Sept. 14	at Central Arkansas
Sept. 28	at North Alabama
Oct. 12	Jacksonville State
Oct. 19	UT Martin
Oct. 26	at Livingston
Nov. 2	West Georgia
Nov. 9	at VALDOSTA STÄTE
Nov. 16	Mississippi College

1990 RESULTS (5-5)

	()	
0	Southern Mississippi	12
19	Henderson State	10
13	North Alabama	15
27	UT Martin	18
13	Jacksonville State	17
28	Troy State	42
36	Livingston	18
28	West Georgia	9
26	VALDOSTA STATE	11
1 <i>7</i>	Mississippi College	35

UNIVERSITY OF NORTH ALABAMA

NOV. 16 1:30 P.M. (CST)

Braley Municipal Stadium, Florence, Ala.

Location: Florence, Ala. Enrollment: 5600

President: Dr. Robert Potts **Athletic Director:** Bill Jones

Nickname: Lions Conference: Gulf South National Affiliation: NCAA II Stadium: Braly Municipal (13,000) Head Coach: Bobby Wallace

Alma Mater: Mississippi State 1976 Record at UNA: 16-16 (3 years)

Phone: (205) 760-4565 **Series Record:** UNA leads 6-3

Assistants: Ikey Fowler, Randy Campbell, Glenn Davis, Raymond Monica, Ronnie Shirley, Alvin Briggs, David Martin 1990 Record: 8-3, 6-2 in GSC (2nd)

Basic Offense: Multiple Basic Defense: Multiple

Sports Info Director: Jeff Hodges Office: (205) 760-4595; Fax: Same

Press Box: 760-6372


Top Returnees: QB Craig Bryant, FB Brian Satterfield, OT Sherman Johnson, FS Harvey Summerhill, DT O.J. Patrick **Lettermen Returning:** 49 (22 off, 27 def)


1991 SCHEDULE

Sept. 7	at Central Missouri State
5ept. 14	at Mississippi College
Sept. 28	Delta State
Oct. 5	Newberry
Oct. 12	Fort Valley State
Oct. 19	at Jacksonville State
Oct. 26	at Troy State
Nov. 2	Livingston
Nov. 9	at West Georgia
Nov. 15	VALDOSTA STATE

1990 RESULTS (8-3)

25	Alabama A&M	0
10	Mississippi College	21
37	Albany State	23
15	Delta State	13
49	UT Martin	0
25	Jacksonville State	41
16	Troy State	
54	Livingston	10
45	West Georgia	
26	VALDOSTA STATE	10
14	Jacksonville State	38





Valdosta State football saw a promising season turn to ashes in the final weeks as the Blazers lost their last four games to finish the 1990 campaign with their second straight 5-5 record. The record in the Gulf South Conference was 5-3.

The 5-3 conference mark put the Blazers alone in fourth place in the final GSC standings behind Mississippi College, Jacksonville State and North Alabama. Mississippi College won the league with a perfect 8-0 record; Jacksonville State and North Ala-

though a playoff bid was still in the offing, the Blazers couldn't recover down the stretch, losing at Delta State, 26-11, and at home to North Alabama in the season finale, 26-10.

Coach Mike Cavan completed his fifth season with a solid 31-19-1 record, a winning percentage of .654. In the conference he improved to 25-14-1 for a winning percentage of .646. VSC's overall record after nine seasons of football is 51-42-2; the conference worksheet is 35-33-1.

Valdosta State's senior class had 11

FOUR-GAME LOSING SKID AT END COSTS BLAZERS A SHOT AT PLAYOFFS IN 1990

bama tied for second with 6-2 marks. Valdosta State was picked to finish fifth by head coaches and sports information directors in pre-season polls.

Although the Blazers dropped the season opener at Georgia Southern, they came away from narrow 17-10 defeat brimming with confidence because they had played the defending I-AA national champions off their feet. And that confidence spilled over into the next six weeks.

After a week off, VSC rallied from a 14-0 second half deficit at UT Martin to whip the Pacers 28-14 behind Ramon Allen's 199-yard, four-touchdown performance. The next two weeks were not for anyone with even a moderately weak heart. Playing at home for the first time, the Blazers scored a late touchdown and added a two-point conversion to nip Jacksonville State, 18-17. The next week Jack McTyre banged home a 42-yard field goal with four seconds remaining to propel VSC past Troy State, 22-20, in the rain at Troy, Ala.

Easy walks past Livingston at home and West Georgia on the road put the record at 5-1 and put the Blazers in the nation's Top 10. Then, with a 22-9 third quarter lead at East Tennessee State's indoor arena, the bubble burst. The Buccaneers roared from behind, scoring 28 unanswered points to shock the Blazers 37-22.

VSC put up a tremendous fight the next week in its homecoming game against eventual conference champion Mississippi College only to come up short, 17-10. And even members (three offense, six defense and two specialists). Quarterback Tye Cottle left as the Blazers' all-time passing and total offense leader, having thrown for 5593 yards and 50 touchdowns after taking over the starting job midway his freshman year. Fullback Marcus Copeland was a three-year starter who rushed for 398 yards in his career but made his biggest contribution as a blocker. Tackle Mike Parker was a two-year starter who anchored the left side of the offensive line.

Defensively, four-year starter Deon Searcy ended his career with 199 tackles and 12 interceptions. Clifford Scott, a three-year starter, had 180 career stops. Mike Brenton, who moved to defense after starting on offense for three years, had a solid season with 42 tackles (7 for losses), three sacks and an interception. Rod Callaway, a part-time starter the last three years, had 21 tackles and two sacks in 1990. Dwayne Hart finished his career with 91 career tackles and picked up his first interception in 1990.

The two senior specialists were long snapper Ted Palmer, who was superb in that role for three seasons, and placekicker Jack McTyre, who set several kicking record in 1990 and was the national leader in field goals per game with 1.71.

McTyre was named the all-conference kicker and was selected an all-American by The Football News. Searcy was named to the Kodak all-America team.

A total of 24 school records were either broken or tied during the season.

GEORGIA SOUTHERN 17 Valdosta State 10

Sept. 1, 1990 Paulson Stadium, Statesboro, Ga. Att: 15,180 CONDITIONS: 91 degrees, Wind ENE at 8-12 mph, Partly Sunny

For the second year in a row Valdosta State opened its season at Georgia Southern, and this time the Eagles were coming off a 15-0 season and the national championship. But the Blazers were well prepared for the Eagle flexbone and put up a valiant fight before succumbing 17-10. After a scoreless first quarter, GSU took a 7-0 lead early in the second period. VSC answered, driving 60 yards and scoring late in the half to tie the game. After recovering a fumble early in the third quarter, the Blazers were driving for the go-ahead touchdown when the Eagles picked up a VSC fumble at their own three and returned it 97 yards for what proved to be the winning points. The teams exchanged field goals down the stretch, and a last ditch Blazer drive which reached the GSU 28 ended with an interception. For the second straight year VSC held the Eagles' highpowered offense to less than 300 yards.

Valdosta State	0	7	3	0	=	10
Georgia Southern	0	7	7	3	=	1 <i>7</i>

GSU: Joe Ross 1 run (Mike Dowis kick) 10:45 2nd VSC: Ramon Allen 3 run (Jack McTyre kick):56 2nd

GSU: Rodney Oglesby 97 fumble return (Dowis kick) 11:23 3rd

VSC: McTyre 27 field goal 6:36 3rd GSU: Dowis 33 field goal 7:38 4th

STATISTICS

	A2C	GSU
First Downs	16	20
Yds Rushing	89	164
Yds Passing	146	125
Passes	11-20 -1	11-16-0
Punts	6-37.0	3-40.0
Penalties	3-34	6-50
Fumbles/Lost	3/2	4/3
Possession	28:12	31:48

STAT LEADERS

Rushing:

Allen (VSC) 19-68, 1 TD Ross (GSU) 27-96, 1 TD Cottle (VSC) 11-20-1, 146, 0 TDs Gross (GSU) 11-16-0, 125, 0 TDs Passing:

Receiving:

Holiday (VSC) 3-40, 0 TDs Belser (GSU) 5-64, 0 TDs Richardson (VSC) 8 (5 solo)

Tackles: West (GSU) 13 (8 solo)

VALDOSTA STATE 28 UT MARTIN 14

Sept. 15, 1990 Pacer Stadium, Martin, Tenn. Att: 4,904 CONDITIONS: 80 degrees, Wind SW at 5-8 mph, Sunny

Following a week off Valdosta State opened Gulf South Conference play at UT Martin, and the Blazers had to fight for their lives before finally pulling away late in the fourth period. The Pacers broke a scoreless tie midway the second quarter to take a 7-0 halftime lead, then extended it to 14-0 by getting an early third quarter score. Valdosta State's offense then took control of the game, scoring on four of its next six possessions. Tailback Ramon Allen enjoyed the most productive day of

his career, rushing for 199 yards and scoring four touchdowns on runs of 15, 14, 10 and 5 yards. Jack McTyre kicked the extra points, extending his perfect string to 45 as a Blazer. VSC rolled up 211 yards rushing and held UT Martin to only 36, sacking Pacer quarterbacks six times. UTM managed 163 air yards but was intercepted twice. The victory was the sixth in seven meetings with UT Martin. The series will likely come to an end since the Pacers are moving to Division I-AA and joining the Ohio Valley Conference in 1991.

Valdosta State	0	0	7	21	= 28
UT Martin	0	7	7	0	= 14

UTM: Scottie Mitchell 6 run (Ross Barnhart kick) 6:35 2nd

UTM: Oscar Bunch 43 pass from Leonard Williams (Barnhart kick) 8:56 3rd

VSC: Ramon Allen 5 run (Jack McTyre kick) 4:57 3rd

VSC: Allen 10 run (MyTyre kick) 14:46 4th VSC: Allen 14 run (McTyre kick) 8:48 4th VSC: Allen 15 run (McTyre kick) 2:02 4th

STATISTICS

	A2C	UIM
First Downs	1 <i>7</i>	18
Yds Rushing	211	36
Yds Passing	72	163
Passes	<i>7</i> -13-1	13-29-2
Punts	6-34.3	7-35.3
Penalties	5-45	8-78
Fumbles/Lost	5/1	1/1
Possession	33:23	26:27

STAT LEADERS

Allen (VSC) 35-199, 4 TDs
Turner (UTM) 12-38, 0 TDs
Cottle (VSC) 7-13-1, 72, 0 TDs
Williams (UTM) 13-29-2, 163, 1 TD
Holiday (VSC) 3-26, 0 TDs Rushing: Passing: Receiving: Allen (UTM) 4-44, 0 TDs Richardson (VSC) 8 (4 solo) Tackles: Perry (UTM) 10 (7 solo)

VALDOSTA STATE 18 JACKSONVILLE STATE 17

Sept. 22, 1990 Martin Stadium, Valdosta, Ga. Att. 5,213 CONDITIONS: 88 degrees, Wind W at 8 mph, Partly Sunny

Showing great comeback ability, Valdosta State came of the deck not once but twice to pull out a thrilling 18-17 victory at home over Jackson-ville State, one of the elite teams of the GSC. Behind all-American quarterback David Gulledge the Gamecocks built a 10-0 halftime lead and kept the Blazers out of the end zone by recovering a VSC fumble at the JSU 3. But Valdosta State began coming back in the third quarter, scoring on a 7yard pass from Tye Cottle to tight end Scott Long, then adding a 24-yard field goal by Jack McTyre to enter the fourth quarter deadlocked at 10. Gulledge put Jax State back on top early in the final quarter, setting up some late game dramatics by Cottle and the rest of the VSC offense. Taking over at his own 44 with 6:01 left, Cottle steadily drove his troops 56 yards in 11 plays, three times converting third down plays to keep the drive alive. Long caught three passes on the drive, and Ramon Allen capped it with a one-yard plunge for the TD. Going for the win, Cottle found split end Dexter Hollagare the back of the end zone for the two-point conversion to give the Blazers the vic-tory. Allen rushed for 192 yards and Cottle threw for 205, completing 13 of 22. The Blazers piled up

435 yards in total offense and gave up 311 to Jacksonville State's wishbone.

Jacksonville State 0 0 10 8 Valdosta State

JSU: Danny Lee 36 pass from David Gulledge (Slade Stinnett kick) 7:39 lst JSU:

Stinnett 25 field goal 2:27 2nd VSC: Scott Long 7 pass from Tye Cottle (Jack McTyre kick) 10:37 3rd

VSC: McTyre 24 field goal :22 3rd

JSU: Gulledge 8 run (Stinnett kick) 10:36 4th

VSC: Ramon Allen 1 run (Dexter Holiday pass from Cottle) 1:02 4th

STATISTICS

	JSU	VSC
First Downs	20	24
Yds Rushing	207	230
Yds Passing	104	205
Passes	8-15-0	13-22-0
Punts	6-37.8	3-36.3
Penalties	5-50	5-35
Fumbles/Lost	3/0	4/2
Possession	28:10	31:50

STAT LEADERS

LITAA

Allen (VSC) 32-192, 1 TD Gulledge (JSU) 13-64, 1 TD Cottle (VSC) 13-22-0, 205, 1 TD Rushing: Passing: Gulledge (JSU) 8-15-0, 104, 1 TD Long (VSC) 4-49, 1 TD Lee (JSU) 3-51, 1 TD Richardson (VSC) 11 (6 solo) Receiving: Tackles: Summerhour (JSU) 8 (5 solo)

VALDOSTA STATE 22 **TROY STATE 20**

Sept. 29, 1990 Memorial Stadium, Troy, Ala. Att. 6,750 CONDITIONS: 83 degrees, Wind SW at 7-10 mph, Rain

Back on the road for the third time in four weeks, Valdosta State was forced for the third straight week to come from behind, and this time the Blazers waited until almost the last second to me blazers wated until almost the last second to pull out a heart-stopping 22-20 GSC win at Troy State. Trailing 13-8 at halftime, VSC rallied for a 19-13 lead behind a 27-yard Jack McTyre field goal and a 6-yard run by Ramon Allen. But the Trojans came roaring back, driving 68 yards in eight plays and scoring the go-ahead touchdown with only 2:14 left in the game. With their backs to the wall the Blazers began what turned out to be the game-winning drive at their own 45. Tye Cottle converted a third-and-five play, hitting Reginald Davis for six yards and a first down at the TSU 44. Facing a fourth and seven at the Trojan 41, Cottle racing a rourn and seven at the Irojan 41, Cottle found Dexter Holiday over the middle for 13 and a first down at the 28. Three plays gained two yards, setting up a 43-yard McTyre field goal with four seconds left in the game. A perfect Ted Palmer snap, a perfect Don Kelly hold and a perfect McTyre kick resulted in a 22-20 win. The Blazers finished with 278 total yards and allowed 224. Cottle was 17 for 25 passing for 151 yards Allen Cottle was 17 for 25 passing for 151 yards. Allen gained 75 yards on 23 carries, and backup Chad Tanner had a solid game, rushing for 54 yards on 10 carries. Linebacker Freddie Richardson had a big game, recording 10 tackles and recovering a fumble. The defense also blocked a punt which set up the go-ahead touchdown early in the fourth

43

Valdosta State	2	6	3	11	= 22
Troy State	7	6	0	7	= 20

TSU: Derrick Moore 9 run (Tony Lasseter kick) 7:19 1st

VSC: Safety (blocked punt recovered in end zone by TSU) 3:47 1st

TSU: Lasseter 30 field goal 13:42 2nd
TSU: Lasseter 43 field goal 8:30 2nd
VSC: Ramon Allen 9 run (2-point try-failed) 4:27 2nd

VSC: Jack McTyre 27 field goal 6:37 3rd VSC: Allen 6 run (Dexter Holiday run) 14:16 4th TSU: Steve Summers 20 run (Lasseter kick) 2:14

VSC: McTyre 43 field goal :04 4th

STATISTICS

	VSC	TSU
First Downs	18	16
Yds Rushing	127	156
Yds Passing	151	68
Passes	17-25-1	<i>7</i> -15-0
Punts	4-35.0	6-19.2
Penalties	8-60	4-46
Fumbles/Lost	2/1	1/1
Possession	29:33	30:27

STAT LEADERS

Rushing: Allen (VSC) 23-75, 2 TDs

Jackson (TSU) 14-82, 0 TDs Cottle (VSC) 17-25-1, 151, 0 TDs Summers (TSU) 7-14-0, 68, 0 TDs Passing:

Duncan (VSC) 5-40, 0 TDs Hall (TSU) 2-25, 0 TDs Richardson (VSC) 10 (6 solo) Receiving:

Tackles: Herbert (TSU) 11 (10 solo)

VALDOSTA STATE 46 LIVINGSTON 7

Oct. 6, 1990 Martin Stadium, Valdosta, Ga. Att. 5,384 CONDITIONS: 85 degrees, Wind E at 10-15 mph, Partly Sunny

Follwing three too close for comfort victories, Valdosta State finally enjoyed a laugher, piling up 34 unanswered first half points and coasting to a 46-7 win over Livingston at home. The rout started early as the Tigers fumbled the opening kickoff and the Blazers' Mike Baldwin recovered at the Livingston 17. Three plays later Tye Cottle hit Gary Thornton for the first of five VSC touchdowns on the afternoon. VSC scored on three of its next four possessions, Cottle passing to Blake Duncan and Dexter Holiday for TDs and Jack McTyre kicking a 22-yard field goal for a 24-0 first quarter cushion. A 41-yard McTyre field goal and a 41-yard inteception return for a touchdown by Clifford Scott in the second quarter gave the Blazers the 34-0 halftime lead. Livingston's only points came on a 95-yard kickoff return following another McTyre field goal early in the third quarter. McTyre added a school record-tying fourth field goal and Casey Johnson scored from a yard out in the fourth quarter to complete the scoring. Chad Tanner rushed for a career high 97 yards.

Livingston Valdosta State 24 10 3 = 46

VSC: Gary Thornton 10 pass from Tye Cottle
[Jack McTyre kick] 13:43 1st

Blake Duncan 17 pass from Cottle (McTyre kick) 10:22 1st

VSC: Dexter Holiday 8 pass from Cottle (McTyre kick) 4:22 1st

VSC:	McTyre 22 field goal 1:07 1st
VSC:	McTyre 41 field goal 7:59 2nd
VSC:	Clifford Scott 41 interception return (McTyre
	1:11 4:04 01

kick) 6:06 2nd
VSC: McTyre 22 field goal (11:00 3rd
LU: Alfred Banks 95 kickoff return (Harold Underwood kick) 10:47 3rd

VSC: McTyre 35 field goal 6:09 4th
VSC: Casey Johnson 1 run (conversion failed)
1:43 4th

STATISTICS

	LU	VSC
First Downs	10	20
Yds Rushing	82	319
Yds Passing	88	63
Passes	9-25-5	5-13-0
Punts	7-43.9	4-36.8
Penalties	8-87	8-62
Fumbles/Lost	5/1	2/0
Possession	21:45	38:15

STAT LEADERS

Tanner (VSC) 23-97, 0 TDs Oliver (LU) 8-36, 0 TDs Rushing: Cottle (VSC) 5-12-0, 63, 3 TDs Passing: Kelly (LU) 5-13-2, 51, 0 TDs Long (VSC) 1-25, 0 TDs Receiving:

Tackles:

Samuels (LU) 2-20, 0 TDs Dsvenport (VSC) 7 (2 solo) Campbell (LU) 13 (8 solo)

VALDOSTA STATE 37 **WEST GEORGIA 2**

Oct. 13, 1990 Grisham Stadium, Carrollton, Ga. Att: 2,500 CONDITIONS: 78 degrees, Wind E at 5 mph, Partly Sunny

Valdosta State continued its mastery over intrastate rival West Georgia, exploding for 23 first half points on the way to a 37-2 victory, the eighth in as many meetings with the Braves. Tailback Ramon Allen and kicker Jack McTyre provided most of the offense for VSC; Allen scoring three touchdowns and McTyre kicking three field goals. McTyre started the scoring with a 37yard threepointer in the first quarter, and Allen followed with a one-yard plunge on the Blazers' next possession. In the second period, McTyre banged home 46 and 35yard field goals and Allen caught a 14-yard TD pass from Tye Cottle. It was Allen again in the third quarter, scoring on a 6-yard scamper, and Cottle completed the VSC scoring with a 2-yard run midway the final period. Allen enjoyed a 107-yard afternoon, and backup tailback Chad Tanner added 82. On defense end Antonio Edwards had seven tackles and two-anda-half sacks.

7 2 Valdosta State 10 13 0 West Georgia 0 0

Jack McTyre 37 field goal 7:57 1st Ramon Allen 1 run (McTyre kick) :38 1st VSC : VSC:

McTyre 46 field goal 9:20 2nd McTyre 35 field goal 3:02 2nd Allen 14 pass from Tye Cottle (McTyre kick) 1:19 2nd VSC:

Allen 6 run (McTyre kick) 9:02 3rd WGC:Safety (VSC recovers own fumble in end zoné) 5:09 3rd

Cottle 2 run (McTyre kick) 6:04 4th

STATISTICS

	VSC	WGC
First Downs	16	12
Yds Rushing	217	131

Yds Passing	114	136
Passes	6-13-1	11-26-4
Punts	3-34.0	4-35.3
Penalties	8-65	5-58
Fumbles/Lost	3/0	3/1
Possession	29:03	30:57

STAT LEADERS

Allen (VSC) 24-107, 2 TDs Bennett (WGC) 15-46, 0 TDs Rushing: Cottle (VSC) 6-13-1, 114, 1 TD Passing: Bennett (WGC) 11-21-3, 136, 0

Holiday (VSC) 2-66, 0 TDs Hansford (WGC) 3-35, 0 TDs Searcy (VSC) 9 (5 solo) Receiving:

Tackles: Green (WGC) 10 (3 solo)

EAST TENNESSEE STATE 37 VALDOSTA STATE 22

Oct. 20, 1990 Gentry Field, Johnson City, Tenn. Att: 6,466 CONDITIONS: 72 degrees, No Wind (Game played indoors)

The wheels came off for Valdosta State late in the third quarter against East Tennessee State, and the Blazers never completely recovered the rest of the year. Playing for the first time on artificial turf inside the Buccaneers' domed facility, VSC was coasting with a 22-9 third quarter lead when a fumbled punt totally turned the game around. The Bucs recovered the bobble at the Blazer 17, and turned the break into 28 unanswered fourth quarter points. The first half was a battle of field goals with ETSU kicking three and VSC's Jack McTyre hammering home two, including a 25-yarder 28 seconds before halftime to give the Blazers a 12-9 lead at intermission. Valdosta State extended the lead to 13 in the third quarter with McTyre kicking a 24-yarder and Tye Cottle throwing a 76-yard touchdown pass to freshman Calvin Walker. Cottle also had con-nected with Dexter Holiday from 39 yards out in the first half. But the fateful fumbled punt turned what looked like certain victory into disappointing defeat as VSC literally handed East Tennessee State a homecoming victory.

Valdosta State 3 10 0 = 22 3 0 28 E.Tennessee State 6 37

ETSU: Mike Shoun 36 field goal 13:30 1st VSC: Jack McTyre 37 field goal 7:58 1st

VSC: VSC: Dexter Holiday 39 pass from Tye Cottle (kick failed) 5:12 1st Shoun 25 field goal :00 1st Shoun 26 field goal 10:28 2nd McTyre 25 field goal :28 2nd McTyre 24 field goal 10:51 3rd

ETSU: ETSU:

VSC: VSC:

Calvin Walker 76 pass from Cottle (McTyre VSC: kick) 4:40 3rd

ETSU: Kwayu Graham 7 pass from Mark Williams (Shoun kick) 14:55 4th
ETSU: David Rockhold 39 pass from Williams

(Shoun kick) 11:46 4th

Derrick Hollins 22 run (Shoun kick) 5:05 ETSU:

ETSU: Moe Kelly 39 interception return (Shoun kick) 4:16 4th

STATISTICS

	VSC	ETSU
First Downs	14	15
Yds Rushing	98	115
Yds Passing	228	218
Passes	13-31-6	20-26-1

5-41.3 7-45.4 Punts 7-55 Penalties 7-64 Fumbles/Lost 3/2 3/2 Possession 28:37 31:23

STAT LEADERS

Hall (VSC) 8-48, 0 TDs Rushing:

Hollins (ETSU) 18-67, 1 TD Cottle (VSC) 12-27-4, 217, 2 TDs Passing:

Meredith (ETSU) 13-17-1, 133, 0

TDs

Receiving:

Holiday (VSC) 6-86, 1 TD Rockhold (ETSU) 6-120, 1 TD

Roberson (VSC) 9 solo Tackles: Kelly (ETSU) 12 (7 solo)

MISSISSIPPI COLLEGE 17 VALDOSTA STATE 10

Oct. 27, 1990 Martin Stadium, Valdosta, Ga. Att: 6.844 CONDITIONS: 63 degrees, Wind NE at 10 mph, Sunny

It was billed as the game of the year in the Gulf South Conference, and it lived up to all the advance hype. But for Valdosta State, the result was all too familiar when it comes to football games against powerful Mississippi College. The Choctaws came into the game 6-0 in the GSC; the Blazers entered 5-0, the first time in their nine-year history to be unbeaten in the league this late in the season. It was a game of big plays and bone-crushing defense, and when the dust had settled Mississippi College had escaped with a 17-10 victory, and the Blazers were left to wonder "what if..." Valdosta State scored first in the first quarter on a 22-yard field goal by Jack McTyre, but MC answered with a 34-yard field goal to tie the game at 3 midway the second quarter. Later in the quarter, the Blazers executed the flea flicker pass to perfection for an apparent touchdown but were flagged for an inelgible man downfield, nullifying the beautiful play. Taking advantage of the huge break, the Choctaws built a 14-point lead in the second half, but the Blazers wouldn't quit. Ramon Allen brought VSC to within seven, scoring on a 26-yard run with 11:13 left in the game. The Blazers came down the field one more time, but an intercepted pass at the MC 10 stopped the drive and secured the Choctaw victory.

Mississippi College	0	3	7	7	=	17
Valdosta State	3	0	0	7	=	10

VSC: Jack McTyre 22 field goal 6:38 1st Shane Stewart 34 field goal 6:54 2nd Nathaniel Bolton 49 pass from Dexter Rouhlac (Stewart kick) 11:08 3rd MC:

MC: Fred McAfee 12 run (Stewart kick) 13:47

VSC: Ramon Allen 26 run (McTyre kick) 11:13

STATISTICS

	MC	VSC
First Downs	12	15
Yds Rushing	160	205
Ws Passing	107	100
Passes	4-7-0	11-17-1
Punts	6-37.5	4-34.0
Penalties	3-20	4-30
Fumbles/Lost	2/1	2/2
Possession:	27:00	33:00

STAT LEADERS

Allen (VSC) 23-112, 1 TD Rushing: Taylor (MC) 10-55, O TDs Cottle (VSC) 11-16-1, 100, O TDs Passing:

Rouhlac (MC) 4-6-0, 107, 1 TD Holiday (VSC) 5-62, 0 TDs Riley (MC) 2-57, 0 TDs Receiving:

Edwards (VSC) 8 (2 solo) Knox (MC) 10 (5 solo)

DELTA STATE 26 VALDOSTA STATE 11

Tackles:

Nov. 3, 1990 Parker Field, Cleveland, Miss. Att: 1,345 CONDITIONS: 77 degrees, Wind S at 5-10 mph, Partly Sunny

Even with the two straight losses, the Blazers still controlled their own destiny heading into the final two weeks of the season. Two wins would give VSC a second place finish in the GSC and its tirst ever bid to post-season play. The pollsters still liked VSC's chances, ranking the Blazers 20th following the loss to Mississippi College, the only team to get in the ranking with three losses. But Delta State was unimpressed, and VSC's unenthusiastic play resulted in a 7-3 Statesmen lead at halftime. It only got worse after intermission as Delta State turned numerous Blazer mistakes into 19 unanswered points to build a 26-3 lead before backup quarterback Scott Klees threw his first touchdown pass as a collegian late in the game. The only other bright spot in an otherwise dismal day was Jack McTyre's 51-yard field goal to start the scoring in the first quarter.

Valdosta State	3	0	0	8	= 11
Delta State	0	7	12	7	= 26

VSC: Jack McTyre 51 field goal 2:34 1st DSU: Greg Green 56 pass from Kenny Taylor (Ozden Karakurt kick) 10:16 2nd DSU: Revis Davis 1 run (Karakurt kick) 5:02 3rd
DSU: Karakurt 29 field goal 3:23 3rd
DSU: Safety (VSC flagged for intentional
grounding in end zone) 2:37 3rd
DSU: Dustin Finley 11 pass from Taylor (Karakurt kick) 14:18 4th

Gary Thornton 9 pass from Scott Klees (Blake Duncan pass from Chad Tanner) 1:49 4th

STATISTICS

	VSC	DSU
First Downs	- 11	13
Yds Rushing	72	152
Yds Passing	148	18 <i>7</i>
Passes	15-26-2	9-1 <i>7-</i> 1
Punts	7-36.7	9-39.9
Penalties	7-45	8-63
Fumbles/Lost	6/3	1/0
Possession	28:58	31:02

STAT LEADERS

Rushing: Allen (VSC) 16-53, 0 TDs Davis (DSU) 23-113, 1 TD Passing:

Value (VSC) 3-69-1, 113, 1 TD
Taylor (DSU) 9-16-0, 187, 2 TDs
Tanner (VSC) 3-62, 0 TDs
Brown (DSU) 3-58, 0 TDs
Metcalf (VSC) 17 (3 solo) Receiving: Tackles:

Herlong (DSU) 9 (5 solo)

NORTH ALABAMA 26 VALDOSTA STATE 10

Nov. 10, 1990 Martin Stadium, Valdosta, Ga. Att: 2,889 CONDITIONS: 54 degrees, Wind W at 14-18 mph, Overcast

With playoff hopes dashed, Valdosta State was hoping to still claim a share of second place in the conference with a season-ending win over North Alabama at home. And at halftime, the Blazers were in position to do just that after rallying for a 10-9 lead. But as had become the pattern in the waning weeks of the season, VSC couldn't get it done in the second half. This time the Lions scored 17 unanswered points in the final 30 minutes while holding the Blazers to one first down and 27 yards of offense. Jack McTyre, who completed an outstanding career, kicked a 24-yard field goal and Ramon Allen scored on a 2-yard run for VSC's first half points. Tailback Chad Tanner continued his impressive running, gaining 67 yards to end the season with 411. Allen gained 45 and finished the year with a record 957 yards. McTyre kicked 17 field goals, and his 1.7 per game average topped the nation in Division II.

North Alabama	3	6	3	14	= 26
Valdsota State	3	7	0	0	= 10

UNA: Brad Stepp 22 field goal 9:13 1st

VSC: Jack McTyre 24 field goal 2:56 1st

UNA: Darryl Green 30 run (kick failed) 4:19 2nd

VSC: Ramon Allen 2 run (McTyre kick) :41 2nd

UNA: Stepp 19 field goal 7:57 3rd

UNA: Brian Satterfield 10 run (J.D. Byars kick)

11:15 4th

UNA: Green 41 run (Byars kick) 8:59 4th

STATISTICS

	UNA	VSC
First Downs	26	8
Yds Rushing	324	129
Yds Passing	84	72
Passes	9-21-0	7-13-1
Punts	3-33.7	5-30.4
Penalties	4-20	4-22
Fumbles/Lost	2/1	3/1
Possession	36:36	23:24

STAT LEADERS

Tanner (VSC) 17-67, 0 TDs Satterfield (UNA) 22-118, 1 TD Cottle (VSC) 7-13-1, 72, 0 TDs Rushing: Passing: Bryant (UNA) 9-18-0, 84, 0 TDs Long (VSC) 2-33, 0 TDs Nelson (UNA) 4-45, 0 TDs Receiving: Searcy (VSC) 13 (4 solo) Davis (UNA) 13 (5 solo) Tackles:



1990 FINAL STATISTICS

																-0
SCHEDULE/ATTENDAN		/15 10A	RUSHING	G		GAIN	LOS	NET	AVG	TD 12	PASSING Cottle	ΑΠ 1 <i>7</i> 9	COMP 99	INT 11	PCT. .553	1
10 at GEORGIA SOUT 28 at UT Martin 14 (4)		(13, 160)	Allen	10 8	211 85	998 41 <i>7</i>	41 6	957 411	4.5 4.8	0	Klees	13	7	3	.538	
18 Jacksonville State 1			Tanner	7	57	301		290	5.1	0	Tanner	2	ó	ŏ	.000	
22 at Troy State 20 (6)			Hall	10	12	50	11	49	4.1	0	Totals	194	106	14	.546	1
46 Livingston 7 (5384)			Copeland Johnson	10	8	31	2	29	3.6	1	Totals	174	100	14	.540	,
				10	5	18	1	17	3.4	Ó	PUNTING		NO	YE	26	AVG
37 at West Georgia 2 22 at EAST TENNESSE		7 (6466)	Duncan	10	3	6	i	5	1.7	0	Chestnutt		32	114		35.8
10 MISSISSIPPI COLLE			Ashley Walker	10	3 1	2	ó	2	2.0	Ö	McTyre		15	53		35.4
11 at DELTA STATE 26		44)	Holiday	8	i	0	4	-4	0.0	Ö	Totals		47	167		35.7
10 NORTH ALABAMA		1	Cottle	10	64	163	170	-7	0.0	1	Torais		7/	107	•	00.7
TO THORITIADADANG	20 (2007	,	Klees	5	10	24	62	-38	0.0	ò	SCORING	Т	D PAT	2-PT	FG	
TEAM CTATICTICS	VICC	ODD	Totals	10	457		299	1711	3.7	14	Allen	1		- 0		
TEAM STATISTICS FIRST DOWNS	VSC 159	OPP 162	Tolais	,,,	457	2010	2//	,,,,	0.7		McTyre		0 17	0		
Rushing	90	93	RECEIVING		G	NO	YDS	AVPC	CPG	TD	Holiday		2 0	2		
Passing	59	58	Holiday		8	25	393	15.7	3.1	2	G. Thornton		2 0	ō		
Penalty	10	11	Duncan		10	24	201	8.4	2.4	ī	Duncan		1 0	1	0	
RUSHING ATTEMPTS	457	454	Walker		10	-6	131	21.8	0.6	i	Walker		i ō	0	Ö	
Yards Gained	2010	1893	G. Thornton		10	10	130	13.0	1.0	2	Cottle		1 0	0	0	
Yards Lost	299	366	Long		10	9	123	13.7	0.9	ī	Scott		1 0	0		
Net Yards	1 <i>7</i> 11	1527	Davis		10	é 8	93	11.6	0.8	ò	Johnson		i ŏ	0		
Avg. Per Game	171.1	1 <i>52.7</i>	Tanner		8	5	82	16.4	0.6	ŏ	Long		1 0			
Passing attempts	194	197	Allen		10	9	69	7.7	.09	ĭ	Team		0 0	0		
Completions	106	101	Copeland		10	5	47	9.4	0.5	ò			500	07.		
Net Yards	1313	1280	A. Thornton		10	4	38	9.5	0.4	ŏ						
Avg. Per Game	131.3	128.0	Fitzpatrick		4	ī	6	6.0	0.3	ō	SCORE BY QU	JARTERS	1	2	3	
OFFENSIVE PLAYS	651	651	Totals		10	106	1313	12.4	10.6	8	Opponents		23	42	45	7
Total Offense	3024 302.4	2807 280.7	701013			, 00				·	Valdosta State	:	54	46	43	- 7
Avg. Per Game NUMBER OF PUNTS	302.4 47	280.7 58	PUNT RETUR	NS		NO) Y	'DS	AVG	TD						
Avg. Per Game	35. <i>7</i>	37.2	Searcy			15		24	8.3	0	Third Down Co	onversior	ns: V	SC 51-1	44	Op
PUNT RETURNS	18	17	Jackson			3		16	5.3	Ō	Fourth Down (SC 6-11		Оp
Yards	140	125	Totals			18		40	7.8	ō	Time of Posses	sion:	V.	SC 304	:09	Οp
Avg. Per Rtn	17.9	17.4									Takeaway-Giv	reaway:	2.	4-28 VS	C was	-4
KICKÖFF RETURNS	35	41	KICKOFF RTI	NS		NO	YD:	s /	AVG	TD	,	•				
Yards	626	<i>7</i> 15	Luke			10	20		20.1	0						
Avg. Per Rtn	17.9	17.4	Davis			10	19	3	19.3	Ō	TEAM IN A GA	AME				
INTERCEPTION RTN	13	14	Scott			8	16	4 :	20.5	Ō	Most rushing p	olays — d	63 vs. Liv	vinaston		
Yards	159	8 <i>7</i>	Duncan			4	4		10.0	Ó	Most rushing					
Avg. Per Rtn	13	14	Long			2	1.		8.5	Ō	Most passes a	ttempted	— 31 vs	. East T	ennesse	ee St
PENALTIES	59	58 507	Baldwin			1	1	1 '	11.0	0	Most passes co					
Yards FUMBLES/LOST	462 32/13	527 25/11	Totals			35	62		17.9	Ó	Most passes h					nesse
TOUCHDOWNS	23	23/11									Most yards pa	issina —	228 vs.	East Ter	nessee	Stat
Rushing	14	îi	INTERCEPT R	TNS	N	0	YDS	A۱	VG	TD	Most yards tot	al offens	e435 v	vs. Jacks	onville	Stat
Passing	8	'7	Scott			1	41	4	1.0	1	Most first dow					
Other	ĭ	3	McCant			2	35	17	7.5	0	Most fumbles -	— 6 vs. [Delta Sta	te		
EXTRA PTS	20	20	Searcy			2	33	16	5.5	0	Most fumbles	ost — 3	vs. Delta	State		
By Kicking	17	20	Dwayne Har	t		ī	26		5.0	Ŏ	Most yards pe				eorgia	3
Other	3	0	Randle			2	13		5.5	Ō	Longest toucho					
FIELD GOALS	23/17	18/11	Davis			ī	8		3.0	Ō	Most plays —					
SAFETIES	1	2	Luke			2	3		1.5	Ō	1 /-	_				
TOTAL PTS	214	183	Brenton			1	Ō		0.0	Ō						
Avg. Per Game GAMES	21.4 10	18.3 10	Metcalf			1	0	(0.0	0						

r TD—26, Ramon o score—53, Chac Cottle to Calvin W e Cottle to Dexter I ne	Allen vs. Mississ I Tanner vs. We 'alker vs. East Te Holiday vs. Jax 's. Livingston s. Troy State Scott vs. Livingst me Hart vs. Livin Tennessee St. State Tennessee St. nessee St. s. East Tennesse Vartin (school re vartin (school re st. UT Martin st Tennesse St. vingston (ties sc vingston (ties sc	ippi College st Georgia ennessee St. State on ngston nool mark) ee St. scord) scord)		
IcTyre vs. Delta St.				
	r TD—26, Ramon o score—53, Chac Cottle to Calvin W re Cottle to Dexter I ne -33, Deon Searcy v none34, Eric Luke v TD — 41, Clifford score—26, Dway strutt vs. Delta St. Tye Cottle vs. East Tye Cottle vs. East Ten Y Tye Cottle vs. East Tye Cottle	r TD—26, Ramon Allen vs. Mississ o score—53, Chad Tanner vs. We Cottle to Calvin Walker vs. East Tere Cottle to Dexter Holiday vs. Jaxine -33, Deon Searcy vs. Livingston nane -34, Eric Luke vs. Troy State TD—41, Clifford Scott vs. Livingst score—26, Dwayne Hart vs. Livingst score—26, Dwayne Hart vs. Livingst strutt vs. Delta St. Tye Cottle vs. East Tennessee St. Tye Cottle vs. East Tennessee St. Cottle vs. East Tennessee St7, Calvin Walker vs. East Tennesse St7, Calvin Walker vs. East Tennesse St7, Calvin Walker vs. UT Martin (school re mon Allen vs. UT Martin (school re mon Allen vs. UT Martin (school re scottle vs. East Tennessee St. Jack McTyre vs. Livingston (ties school KeTyre vs. Livingston (ties school Cotyre vs. Delta St.	-33, Deon Searcy vs. Livingston -none	r TD—26, Ramon Allen vs. Mississippi College o score—53, Chad Tanner vs. West Georgia Cottle to Calvin Walker vs. East Tennessee St. re Cottle to Dexter Holiday vs. Jax State ne -33, Deon Searcy vs. Livingston none 1—34, Eric Luke vs. Troy State TD—41, Clifford Scott vs. Livingston score—26, Dwayne Hart vs. Livingston stnutt vs. Delta St. Tye Cottle vs. East Tennessee St. Tye Cottle vs. East Tennessee St. Tye Cottle vs. East Tennessee St. Cottle vs. East Tennessee St. 7, Calvin Walker vs. East Tennessee St. mon Allen vs. UT Martin (school record) mon Allen vs. UT Martin (school record) 35, Ramon Allen vs. Livingston (ties school mark) be McTyre vs. Livingston (ties school mark) tcTyre vs. Livingston (ties school mark) tcTyre vs. Livingston (ties school mark)

PASSING ATT Cottle 179 Klees 13 Tanner 2 Totals 194		99 7 0 106	INT 11 3 0 14	PCT. .553 .538 .000 .546	YDS 1189 124 0 1313	7 1 0 8
PUNTING Chestnutt McTyre Totals		NO 32 15 47	YD 114 53 167	6 3. 1 3.	VG 1 5.8 5.4 <i>5.7</i>	52 46 52
SCORING Allen McTyre Holiday G. Thornton Duncan Walker Cottle Scott Johnson Long Team	TD 13 0 2 2 1 1 1 1 1 1	PAT 0 17 0 0 0 0 0 0 0 0 0 0 0 0 0 0 0 0 0	2-PT 0 0 2 0 1 0 0 0 0	FG 0 17 0 0 0 0 0 0 0 0 0 0 0 0 0 0 0 0 0	\$ 0 0 0 0 0 0 0	78 68 16 12 8 6 6 6 6 6
SCORE BY QUARTER Opponents Valdosta State	S	1 23 54	2 42 46	3 45 43	4 73 71	TP 183 214
Third Down Conversi Fourth Down Conver Time of Possession: Takeaway-Giveaway	sions	: VS VS	C 51-1 C 6-11 C 304: -28 VS	(Opp 43 Opp 5- Opp 29 4	8
TEAM IN A GAME Most rushing plays — 63 vs. Livingston Most rushing yards — 319 vs. Livingston Most passes attempted — 31 vs. East Tennessee State						

ed — 31 vs. East Tennessee State ed — 18 vs. Troy State ercepted — 6 vs. East Tennessee State — 228 vs. East Tennessee State nse—435 vs. Jacksonville State 24 vs. Jacksonville State Delta State 3 vs. Delta State 5 vs. West Georgia

– 76-yard pass vs. East Tennessee State
Livingston

	UT	ΑT	TOT	FOR	FUM	PAS		SS
DEFENSE				LOS	REC	INT	BK :	SAK
Richardson	45	36	81	5	1	0	0	1
Metcalf	22	42	64	3	1	1	4	2
Edwards	30	33	63	8	0	0	0	14
Searcy	26	28	54	0	1	2	4	0
Scott	24	29	53	2	1	1	1	0
Walker	19	28	47	6	1	0	1	5
Roberson	1 <i>7</i>	26	43	4	0	0	2	2
Brenton	19	23	42	7	1	1	0	3
McClain	12	15	27	4	2	0	0	2
Randle	11	16	27	1	0	2	1	0
Luke	15	8	23	1	0	2 2 0	1	0
Davenport	10	13	23	0	0	0	1	0
Kenny	8	14	22	0	1	0	0	3
McCant	14	8	22	0	0	2	3	0
Callaway	11	10	21	4	0	0	0	2
Dupree	9	11	20	1	0	0	3	0
Davis	4	15	19	0	0	1	0	0
Hart	8	6	14	0	0	1	0	0
Gladden	4	10	14	0	0	0	0	0
Baldwin	7	4	11	0	1	0	0	0
P. Hall	2	8	10	0	0	0	0	0
Duncan	3	6	9	0	0	0	0	0
Swales	4	3	7	0	0	0	0	3
Jackson	2 3 4 5 2	1	6	0	0	0	2	0
Johnson	2	4	6	0	0	0	0	0



GENERAL RECORDS AND INFORMATION

VALDOSTA STATE TEAM AWARD WINNERS

WII	M AWARD NNERS
	ffensive Lineman
1982 1983	Mark Catano, tackle Mark Catano, tackle
1984	Chuck Dunmon, auard
1985 1986	R.D. Swain, guard
1987	R.D. Swain, guard Bryan Banks, tackle
1988	Buddy Phillips, tackle
1989 1990	Buddy Phillips, tackle Keith Jones, tight end Will O'Steen, center
Best De	
1982 1983	Cliff Fouty, linebacker Lenny Parker, linebacker Lenny Parker, linebacker Jessie Tuggle, linebacker James Gibson, tackle
1984	Lenny Parker, linebacker
1985	Jessié Tuggle, linebacker
1986 1987	Scott Mowry, linebacker
1988	Scott Mowry, linebacker Maurice Jordan, tackle Maurice Jordan, tackle
1989 1990	Antonio Edwards, end
Best O	ffensive Back
1982 1983	James Owens, quarterback Henry Chubb, fullback Max Vickers, fullback
1984	Max Vickers, fullback
1985	Donnie Harrell, Idliback
1986 1987	Mark Dace, quarterback Randy Fisher, flanker
1988	Tye Cottle, quarterback Ramon Allen, tailback
1989	Ramon Allen, tailback
Best De	Marcus Copeland, fullback
1702	
1983 1984	Timmy Massey, safety Timmy Massey, safety Jimmy Francis, safety Dallis Smith, cornerback
1985	Jimmy Francis, safety
1986 1987	Calvin Orr, cornerback
1988	Mikeal Lovejoy, safety
1989 1990	Calvin Orr, cornerback Deon Searcy, safety
	stic Award
1982	James Owens, quarterback Geoff Walters, quarterback Geoff Walters, tight end
1983 1984	Geoff Walters, tight end
1985	Bert Gelis, offensive guard Bill Wilhelm, offensive guard
1986 1987	Bryan Banks, offensive tackle
1988	Darrien Teals, wide receiver
1989 1990	Reginald Davis, flanker Don Kelly, kicker
Scout 1	feam Players of the Year
1986	Team Players of the Year Offense: Steve Marrs, quarterback; Defense: Clint Bennett, linebacker Offense: Carlos Marshall, flanker; Defense: Jeff Wooden, linebacker Offense: Jay Jernigan, quarterback; Defense: Fran Defense, linebacker
1987	Offense: Carlos Marshall, flanker;
1000	Defense: Jeff Wooden, linebacker
1988	Ottense: Jay Jernigan, quarterback; Defense: Fran Delaney linebacker
1989	Defense: Fran Delaney, linebacker Offense: Todd McCutcheon, quar-
1990	terback; Detense: Don Hart, tackle
1770	Offense: Trey Green, center; De- fense: John Kaperak, end of the Year
Rookie	of the Year
1986 1987	Randy Fisher, flanker Tve Cottle, augrterback
1988	Tye Cottle, quarterback Ramon Allen, tailback Marcus Walker, defensive tackle; Antonio Edwards, defensive end
1989	Marcus Walker, detensive tackle;
1990	Gary Informion, wide receiver
Coach 1988	es Award Randy Williams, center
1989	Randy Williams, center; Shaun Utley,
1000	linebacker
1990	Tye Cottle, quarterback; Michael Parker, offensive tackle
Hugh (C. Bailey Player of the Year
1982 1983	Carl Armstrong, wide receiver Kelvin Sheppard, wide receiver;
	Tracy Soles, tailback
1984	Lenny Parker, linebacker
1985 1986	Lenny Parker, linebacker Jessie Tuggle, linebacker Jessie Tuggle, linebacker
1987	Jimmy Brookins, linebacker
1988 1989	Jimmy Brookins, linebacker Randy Fisher, wide receiver
1990	Jimmy Brookins, linebacker Jimmy Brookins, linebacker Randy Fisher, wide receiver Jack McTyre, kicker

ATTENDANCE RECORDS

Year	Home Games	Total Attendance	Average Attendance
1990	4	20,330	5083
1989	4	18,286	<i>457</i> 1
1988	5	20,500	4100
1987	5	27,000	5400
1986	5	25,000	5000
1985	6	37,100	6183
1984	5	25,468	5094
1983	6	28,500	4750
1982	5	36,800	7360

VALDOSTA STATE ALL-GULF SOUTH CONFERENCE PLAYERS

CO	NFERENCE P
1982	Carl Armstrong, WR Mark Catano, OT (2nd) Cliff Fouty, LB (2nd)
	Jimmy Francis, CB (2nd)
	James Owens, QB (2nd)
1983	Lenny Parker, LB
	Mark Catano, OT
	Cliff Fouty, LB (2nd)
	Dallis Smith, CB (2nd)
1984	Lenny Parker, LB
	Dallis Smith, CB (2nd)
	Jessie Tuggle, DE (2nd)
	Timmy Massey, SS (2nd) Chuck Dunmon, OG (2nd)
1985	Jessie Tuggle, LB
1703	Dallis Smith, CB
	Terry Mallory, P
	Freddie Thomas, LB (2nd)
	Jimmy Francis, FS (2nd)
	Mark Dace, QB (2nd)
	R.D. Swain, OG (2nd)
	Darrien Teals, WR (2nd)
1986	Jessie Tuggle, LB*
	Dallis Smith, CB
	Randy Fisher, WR*
	Terry Mallory, P
	R.D. Swain, OG (2nd) James Gibson, DT (2nd)
	Keith Reddings, DE (2nd)
1987	Randy Fisher, WR
,,,,,	Jimmy Brookins, LB (2nd)
1988	Randy Fisher, WR
	Jimmy Brookins, LB
	Buddy Phillips, OT
	Robert Morris, DT (2nd)

Robert Morris, DT (2nd)
1989 Randy Fisher, WR
Keith Jones, TE
Robert Morris, DE
Ramon Allen, RB (2nd)
Shaun Utley, LB (2nd)
Randy Williams, C (2nd)
1990 Antonio Edwards, DE

Randy Williams, C (2nd) 1990 Antonio Edwards, DE Jack McTyre, K Dexter Holiday, WR (2nc

Dexter Holiday, WR (2nd)
*defensive player of the year
*freshman of the year

TOP 5 HOME CROWDS

At	tendance	Opponent and Score	Date
		Fort Valley State (FVSC, 17-3)	Sept. 14, 1985
2.	9,500	Central Florida (VSC, 13-7)	Oct. 2, 1982
3.	9,300	Troy State (VSC, 24-21)	Sept. 18, 1982
4.	9,000	Georgia Southern (GSC, 45-29)	Nov. 20, 1982
5.	8,500	Troy State (TSU, 44-7)	Oct. 10, 1987

VALDOSTA STATE VERSUS ALL OPPONENTS

Opponent	W	L	T
Albany State	1	0	0
Bishop	1	0	0
Central Florida	2	3	0
Clark	1	0	0
Delta State	2	6	1
East Tennessee State	0	1	0
Fort Valley State	3	1	0
Georgia Śouthern	1	4	- 1
Jacksonville State	3	6	0
Kentucky State	3	0	0
Livingston	8	1	0
Mississippi College	1	8	0
North Álabama	3	6	0
Savannah State	4	0	0
Troy State	4	5	0
UT Martin	6	1	0
West Georgia	8	0	0
TOTALS	51	42	2

VALDOSTA STATE ALL-AMERICANS

1982	Mark Catano, offensive tackle
1984	Lenny Parker, linebacker;
	Keith Moore, kicker
1986	Jessie Tuggle, linebacker
1988	Robert Morris, defensive line
	Jimmy Brookins, linebacker (2nd
	Mikeal Lovejoy, safety (2nd)
	Randy Fisher, flanker (HM)
1989	Randy Fisher, flanker
1990	Deon Searcy, free safety
	Jack McTyre, kicker

YEAR, RECORD, COACH AND CAPTAINS

BENN,	RECORD,	COACH AL	IN CHEINING
1982	5-5-1	Jim Goodman	James Owens, QB; David Gilyard, LB
1983	5-6-0	Jim Goodman	Mark Catano, OT; Cliff Fouty, LB
1984	5-6-0	Jim Goodman	Lenny Parker, LB; Elson Bolar, LB
1985	5-6-0	Jim Berryman	Jimmy Francis, FS; Jay Walls, DT
1986	9-2-0	Mike Cavan	Jessie Tuggle, LB; R.D. Swain, OG; Dallis Smith, CB; Dennis Smith, CB
1987	6-4-0	Mike Cavan	Jimmy Brookins, LB; Scott Mowry, LB; Bryan Banks, OT; John Norris, OT
1988	6-3-1	Mike Cavan	Jimmy Brookins, LB; Scott Mowry, LB; Eric Clark, FB
1989	5-5-0	Mike Cavan	Randy Fisher, WR; Maurice Jordan, DT
1990	5-5-0	Mike Cavan	Tye Cattle, QB; Dean Searcy, FS

YEAR-BY-YEAR

1982 (5-5-1)	_	1984 (5-6-0)	
VSC	Орр	VSC	Орр
13 Mississippi College	28	49 Clark	0
24 Troy State	21	28 Savannah State	7
27 Georgia Southern	27	38 UT Martin	6
13 Central Florida	7	 Jacksonville State 	12
Delta State	27	12 Troy State	27
11 Jacksonville State	43	17 Livingston	16
36 Albany State	13	20 West Georgia	13
7 North Alabama	53	8 Georgia Southern	38
48 Kentucky State	13	 Mississippi College 	10
22 Livingston	21	11 Delta State	17
29 Georgia Southern	45	24 North Alabama	35
230	298	215	181
Coach: Jim Goodman		Coach: Jim Goodman	
GSC Record: 2-4 (6th)		GSC Record: 3-5 (6th)	
1983 (5-6-0)		1985 (5-6-0)	
VSC	Орр	VSC	Орр
 Mississippi College 	26	3 Fort Valley State	17
12 Troy State	13	27 Kentucky State	0
14 Savannah State	10	31 UT Martin	7
0 Central Florida	20	10 Jacksonville State	12
16 Delta State	24	3 Troy State	10
11 Jacksonville State	37	5 Livingston	10
20 West Georgia	13	49 West Georgia	12
 North Alabama 	27	19 Bishop	2
32 Kentucky State	20	7 Mississippi College	28
29 Livingston	14	39 Delta State	20
34 Georgia Southern	29	North Alabama	45
171	233	193	163
Coach: Jim Goodman		Coach: Jim Berryman	
GSC Record: 2-5 (8th)		GSC Record: 3-5 (6th)	
000 110001 a. z 0 (0111)		ooc necera. o o fomi	

1986 (9-2) VSC 17 Fort Valley State 7 Central Florida 49 UT Martin 29 Jacksonville State 10 Troy State 17 Livingston 41 West Georgia 21 Savannah State 21 Mississippi College 31 Delta State 24 North Alabama 267 Coach: Mike Cavan GSC Record: 7-1 (2nd)	Opp 0 10 24 25 45 12 26 7 10 8 7 174
1987 (6-4) VSC 21 Fort Valley State 19 Livingston 24 UT Martin 27 Jacksonville State 7 Troy State 49 West Georgia 35 Savannah State 12 Mississippi College 21 Delta State 16 North Alabama 231 Coach: Mike Cavan GSC Record: 4-4 (4th)	Opp 14 9 10 10 44 14 16 20 24 17
1988 (6-3-1) VSC 14 Fort Valley State 9 UT Martin 21 Jacksonville State 21 Troy State 20 Livingston	Opp 13 13 31 16 7

17 West Georgia 48 Central Florida 21 Mississippi College 28 Delta State 35 North Alabama 234 Coach: Mike Cavan GSC Record: 4-3-1 (4th)	14 19 31 28 28 200
1989 (5-5) VSC 10 Georgia Southern 14 Central Florida 35 UT Martin 15 Jacksonville State 20 Troy State 17 Livingston 34 West Georgia 3 Mississippi College 16 Delta State 24 North Alabama 188 Coach: Mike Cavan GSC Record: 5-3 (3rd)	Opp 31 35 14 17 14 6 16 32 24 21 210
1990 (5-5) VSC 10 Georgia Southern 28 UT Martin 18 Jacksonville State 22 Troy State 46 Livingston 37 West Georgia 22 East Tennessee State 10 Mississippi College 11 Delta State 10 North Alabama 214 Coach: Mike Cavan GSC Record: 5-3 (4th)	Opp 17 14 17 20 7 2 37 17 26 26 183

EASON LEADERS

TOTAL OFFENSE

1982 QB James Owens, 2906 1983 QB Terry Mallory, 732 1984 QB Mark Dace, 680 1985 QB Mark Dace, 899 1986 QB Mark Dace, 1744 1987 QB Tye Cottle, 816 1988 QB Tye Cottle, 1969 1989 QB Tye Cottle, 1582 1990 QB Tye Cottle, 1182

RUSHING

FB Henry Chubb, 668 1984 RB Michael Williams, 362 RB Tony Allen, 564 1986 FB Eric Clark, 565 Donnie Harrell, 632 1988 Ramon Allen, 780 Ramon Allen, 846 1990 Ramon Allen, 957

1982 FB Henry Chubb, 475

PASSING

1982 James Owens, 169-339-2258 1983 Terry Mallory, 41-98-681 1984 Mark Dace, 42-106-662 1985 Mark Dace, 53-108-762 1986 Mark Dace, 104-186-1435 1987 Tye Cottle, 54-98-767 Tye Cottle, 143-262-1960 1988 Tye Cottle, 131-235-1677 Tye Cottle, 99-179-1189

RECEIVING 1982 WR Carl Armstrong, 61-1028*

WR Kelvin Sheppard, 22-388 WR Kevin Gray, 23-455 WR Darrien Teals, 33-448 1985 WR Randy Fisher, 46-753 WR Randy Fisher, 36-585 WR Randy Fisher, 52-864 1986 1987 1988 1989 WR Randy Fisher, 51-690 1990 WR Dexter Holiday, 25-393

SCORING

K Brad Bauer, 48 RB Tracy Soles, 54 1984 K Keith Moore, 59 1985 K Keith Moore, 59 1986 WR Randy Fisher, 60 K Rodney Fulk, 44 K Jack McTyre, 58 1987 1988 K Jack McTyre, 33 1989 RB Ramon Allen, 78

1982 WR Carl Armstrong, 48

PUNTING

1990

1982 Brad Bauer, 37.1 (L55) Terry Mallory, 37.6 (L56) Terry Mallory, 37.6 (L60) 1983 1984 1985 Terry Mallory, 42.2 (L62) 1986 Terry Mallory, 40.6 (L71) 1987 Kevin Maddox, 35.6 (L49) Mike McCullough, 34.9 (L49) Mike McCullough, 36.1 (L52) 1988 1990 Brian Chestnutt, 35.8 (L52)

PUNT RETURNS

Jimmy Francis, 30-199 (6.6) Derrick Harris, 24-155 (6.5) Derrick Harris, 18-198 (11.0) Jimmy Francis, 29-140 (4.8) Randy Fisher, 23-205 (8.9) Derwin Whatley, 11-288 (26.2) Randy Fisher, 19-192 (10.1) 1985 1986 1987 Clifford Scott, 16-435 (27.2) Edward Jackson, 10-100 (10.0) Donnie Harrell, 11-258 (23.5) Edward Jackson, 26-158 (6.1) Eric Luke, 15-307 (20.5) 1990 Deon Searcy, 15-124 (8.3)

KICKOFF RETURNS

1982 Kelvin Sheppard, 20-422 (21.1) Derrick Harris, 21-610* (29.0) Derrick Harris, 27-534 (19.8) Donnie Harrell, 15-280 (18.7) Derwin Whatley, 11-288 (26.2) Clifford Scott, 16-435 (27.2) 1985 1986 1987 Donnie Harrell, 11-258 (23.5) 1988

1989 Eric Luke, 15-307 (20.5) 1990 Eric Luke, 10-201 (20.1)

INTERCEPTIONS

1982 Timmy Massey, 3-30; Jimmy Francis, 3-28 Dallis Smith, 5-91 1984 Jimmy Francis, 4-31 1985 Jimmy Francis, 5-109 1986 Dallis Smith, 9-53 1987 Calvin Orr, 4-71 1988 Deon Searcy, 5-11 1989 Deon Searcy, 4-29 1990 Derick McCant, 2-35 *Led Conference

TACKLES-ASSISTS

1982 Cliff Fouty, 20-135=155 Lenny Parker, 47-76=123 Lenny Parker, 62-63=125 Jimmy Francis, 63-62=125 1985 Jessie Tuggle, 42-87=129 Jimmy Brookins, 69-36=105 1986 1987 1988 Jimmy Brookins, 73-52=125 Shaun Utley, 44-35=79 1989 Freddie Richardson, 45-36=81





From Top to Bottom:
James Owens, 4, was record-setting quarterback on first VSC team, Randy Fisher, 2, still holds most of the Blazer receiving records, and All-America Jessie Tuggle currently stars for the Atlanta Falcons.





INDIVIDUAL — GAME RUSHING

Most Rushes: 35, Ramon Allen vs. UT Martin, 1990

Most Yards: 199, Ramon Allen vs. UT Martin, 1990

Most Yards Lost: 77, James Owens vs. Jacksonville State, 1982

Best Average : 9.9, Stanley Hall vs. Troy State, 1989

Longest Run From Scrimmage: 80, Donnie Harrell vs. West Georgia, 1985

Most Touchdowns: 4, Donnie Harrell vs. West Georgia, 1985; Michael Williams vs. West Georgia, 1986; Ramon Allen vs. UT Martin, 1990 Southern, 1983, vs. North Alabama, 1984, vs. Kentucky State and Bishop, 1985; Jack McTyre vs. Livingston, 1990

Most FGs Made: 4, Keith Moore vs. Bishop, 1985; Jack McTyre vs. Livingston, 1990

Longest FG: 54, Keith Moore vs. Kentucky State, 1985*

Most Points Kicking: 16, Jack McTyre vs. Livingston, 1990

RECEIVING

Most Caught: 10, Carl Armstrong vs. Georgia Southern, 1982; Randy Fisher vs. Jacksonville State, 1988

Most Yards : 200, Randy Fisher vs. Jacksonville State, 1988

THE RECORD BOOK

PASSING

Most Attempted: 48, James Owens vs. Georgia Southern, 1982

Most Completed: 27, James Owens vs. Georgia Southern, 1982

Most Consecutive Completions : 8, Tye Cottle vs.
Troy State, 1988

Most Yards: 406, James Owens vs. Georgia Southern, 1982

Most Touchdowns: 5, Mark Dace vs. UT-Martin, 1986; Tye Cottle vs. Central Florida, 1988

Best Percentage: .867, Mark Dace vs. West Georgia (13-15), 1985

Longest Reception: 82, Randy Fisher to Darrien Teals vs. Savannah State, 1987

Most Had Intercepted: 4, James Owens vs. Troy State, 1982; Mark Dace vs. North Alabama, 1984; Tye Cottle vs. East Tennessee State, 1990

TOTAL OFFENSE

Most Plays: 58, Mark Dace vs. North Alabama, 1984

Most Yards: 363 (-43R, 406P), James Owens vs. Georgia Southern, 1982

SCORING

Most Points: 24, Donnie Harrell vs. West Georgia, 1985; Michael Williams vs. West Georgia, 1986; Darrien Teals vs. Central Florida, 1988; Ramon Allen vs. UT Martin, 1990

Most Touchdowns: 4, Donnie Harrell vs. West Georgia, 1985; Michael Williams vs. West Georgia, 1986; Darrien Teals vs. Central Florida, 1988; Ramon Allen vs. UT Martin 1990

Most TDs Responsible For: 6, Mark Dace vs. UT Martin, 1986 (5 TD passes, 1 TD rushing)

Most PATs Attempted: 7, Keith Moore vs. West Georgia, 1985; Rodney Fulk vs. West Georgia, 1987

Most PATs Made: Keith Moore vs. West Georgia, 1985; Rodney Fulk vs. West Georgia, 1987 Most FGs Attempted: 4, Keith Moore vs. Georgia Most Touchdowns: 4, Darrien Teals vs. Central Florida, 1988

PUNTING

Most Punts: 11, Mike McCullough vs. Central Florida, 1989

Longest Punt : 71, Terry Mallory vs. Savannah State, 1986

Best Average: (min. 4 punts) 9-49.8, Terry Mallory vs. Livingston, 1985

PUNT RETURNS

Most Returns: 7, Jimmy Francis vs. West Georgia, 1984

Most Yards: 69, Edward Jackson vs. Jacksonville State, 1988

Longest for Touchdown: 55, Derrick Harris vs. UT Martin, 1984

KICKOFF RETURNS

Most Returns: 5, Kelvin Sheppard vs. North Alabama, 1982; Derrick Harris vs. Georgia Southern, 1983

Most Yards: 147, Derrick Harris vs. Georgia Southern, 1983

Longest for Touchdown: 97, Clifford Scott vs. Savannah State, 1987

DEFENSE

Most Interceptions: 3, Jimmy Francis vs. Bishop, 1985

Most Yards Returned: 62, Jimmy Francis vs. Bishop, 1985

Most Total Tackles: 21, Jimmy Francis vs. Mississippi College, 1985

Most Solo Tackles: 17, Jimmy Brookins vs. Mississippi College, 1988

Most Sacks: 4, Robert Morris vs. UT Martin, 1989 Most Assists: 18, Harvey Carter vs. Georgia Southern, 1982

Most Fumble Recoveries: 3, Anthony Newsome vs. Delta State, 1983

* Conference Record

INDIVIDUAL — SEASON

RUSHING

Most Rushes: 211, Ramon Allen, 1990 Most Yards: 957, Ramon Allen, 1990 Most Yards Lost: 307, James Owens, 1982 Best Average: 5.7, Stanley Hall, 1989 (53-301) Best Game Average: 95.7, Ramon Allen, 1990 (957, 10 games) Most Touchdowns: 12, Ramon Allen, 1990

PASSING

Most Attempted: 339, James Owens, 1982 Most Completed: 169, James Owens, 1982 Best Percentage: .559, Mark Dace, 1986 Most Completions Per Game: 16.9, James Owens, 1982

Most Yards: 2258, James Owens, 1982 Most Yards Per Game: 225.8, James Owens, 1982*

Most Touchdowns: 20, Tye Cottle, 1988 Most Had Intercepted: 15, Tye Cottle, 1989

TOTAL OFFENSE

Most Plays: 402, James Owens, 1982 Most Yards: 2096, James Owens, 1982 Most Yards Per Game: 209.6, James Owens, 1982

SCORING

Most Points: 78, Ramon Allen 1990
Most Touchdowns: 13, Ramon Allen, 1990
Most TDs Responsible For: 22, Tye Cottle, 1988
(20 passing, 2 rushing)
Most PATs Attempted: 29, Rodney Fulk, 1987
Most PATs Made: 28, Jack McTyre, 1988
Most Consecutive PATs: 28, Jack McTyre, 1988
Most FGs Attempted: 23, Jack McTyre, 1990
Most FGs Made: 17, Jack McTyre, 1990
Most Points Kicking: 68, Jack McTyre, 1990

RECEIVING

Most Caught: 61, Carl Armstrong, 1982 Most Yards: 1028, Carl Armstrong, 1982 Most Touchdowns: 10, Randy Fisher, 1986

PUNTING

Most Punts: 76, Terry Mallory, 1983 Best Average: 42.2, Terry Mallory, 1985

PUNT RETURNS

Most Returns: 30, Jimmy Francis, 1982 Best Average: 11.0, Derrick Harris, 1984 Most Yards: 205, Randy Fisher, 1986

RICKOFF RETURNS

Most Returns: 27, Derrick Harris, 1984 Best Average: 29.0, Derrick Harris, 1983 Most Yards: 610, Derrick Harris, 1983


DEFENSE

Most Interceptions: 9, Dallis Smith, 1986
Most Yards Returned: 109, Jimmy Francis, 1985
Most Total Tackles: 155, Cliff Fouty, 1982
Most Solo Tackle: 63, Jimmy Brookins, 1988
Most Assists: 135, Cliff Fouty, 1982
Most Sacks: 14, Antonio Edwards, 1990
Most Fumble Recoveries: 3, Cliff Fouty, Eric
Jarvis, 1982; Elson Bolar, Anthony Newsome,
1983; Dallis Smith, Lenny Parker, 1984; Freddie
Thomas, 1985; Maurice Jordan, 1989

INDIVIDUAL IN A CAREER

RUSHING Ramon Allen, 1988-A Donnie Harrell, 1985-88 Eric Clark, 1985-88 Henry Chubb, 1982-83 Max Vickers, 1983-86 Michael Williams, 1985-86 Tracy Soles, 1982-83 Tony Allen, 1985 Mark Dace, 1984-87 Stanley Hall, 1989-90	563 407 292 221 247 194 174 127 373 110	YARDS 2583 1904 1301 1143 955 898 712 564 606 591	4.6 4.7 4.5 5.2 3.9 5.6 5.1 4.4 1.6 5.4	5 21 7 10 5 3 2 5 9 9 5 8 1 12 4 3 5 10		
PASSING Tye Cottle, 1987-90 Mark Dace, 1984-87 James Owens, 1982 Terry Mallory, 1983-86	OMP 427 241 169 77	774 5 477 3 339 2	R D S 5593 8459 2258 227	1NT T 47 36 14 14	D S 50 25 15 8	
TOTAL OFFEN Tye Cottle, 1987-90 Mark Dace, 1984-1987 Ramon Allen, 1988-A James Owens, 1982 Donnie Harrell, 1985-88	NSEF	1034 850 566 402 411	-44 606 2583 -162 1904	PASS 5593 3459 4 2258 20	5549 4065 2587 2096 1924	57 35 22 15 10
Keith Moore, 1983-86 Jack McTyre, 1988-90 Randy Fisher, 1986-89 Ramon Allen, 1988-A Tracy Soles, 1982-83 Darnien Teals, 1985-88 Donnie Harrell, 1985-88 Mark Dace, 1984-1987 Max Vickers, 1983-86 Michael Williams, 1985-86	T D 0 0 26 23 16 16 10 9 9	32 34 0 0 0 0 0 0	(5 202		
RECEIVING Randy Fisher, 1986-89 Darrien Teals, 1985-88 Carl Armstrong, 1982 Kelvin Sheppard, 1982-83 Dexter Holiday, 1989-A Cary Cody, 1982-86		CATCI 185 105 61 53 44 39		Y A R D S 2892 1650 1028 879 795 554	T	D S 26 16 8 7 6 1
PUNTING Terry Mallory, 1983-86 Brad Bauer, 1982-84		PUN1 272 63		Y A R D S 10,732 2341	3	/ G . 39.5 37.2
PUNT RETUR Randy Fisher, 1986-89 Jimmy Francis, 1982-85 Derrick Harris, 1983-84	N S	R E T U 56 84 42		Y A R D S 473 473 353	5 A	V G . 8.4 5.6 8.4
Cerrick Harris, 1983-84 Donnie Harrell, 1985-88 Kelvin Sheppard, 1982-83	URN	S RETU 48 27 28		Y A R D 9 1144 566 556	2 2	V G . 3.8 1.0 9.9
KICK SCORIN Keith Moore, 1983-86 Jack McTyre, 1988-90 Brad Bauer, 1982-84	N G	PAT #83-76 58-57 27-24		FG A/ 65-42 45-34 14-8		202 159 48
INTERCEPTIO Dallis Smith, 1983-86 Jimmy Francis, 1982-85 Calvin Orr, 1986-89 Deon Searcy, 1987-90	N S	NO. 21 14 10 12		YARD 209 160 172 73	S 1	0 0 0 0

^{*} Conference Record





From Top to Bottom: Keith Moore holds conference record for longest field goal, Donnie Harrell, 36, is VSC's No. 2 all-time leading rusher, and Jimmy Brookins, 10, led two Blazer teams in tackles.



TEAM — GAME

RUSHING

Most Rushes: 69 vs. Livingston, 1983 Most Yards: 385 vs. West Georgia, 1985 Most Yards Lost: 103 vs. North Alabama, 1984 Best Average: 6.3 vs. West Georgia, 1985 Most Touchdowns: 5 vs. Kentucky State, 1982; vs. West Georgia, 1985, 1986

PASSING

Most Attempted: 48 vs. Georgia Southern, 1982 Most Completed: 27 vs. Georgia Southern, 1982 Most Yards: 406 vs. Georgia Southern, 1982 Most Touchdowns: 5 vs. UT Martin, 1986; vs. Central Florida,

Best Percentage: .867 vs. West Georgia, 1982 Most Had Intercepted: 7 vs. Fort Valley State, 1985

TOTAL OFFENSE Most Plays: 91 vs. West Georgia, 1984 Most Yards: 577 (379R, 198P) vs. Delta State, 1985

SCORING

Most Points: 49 vs. Clark, 1984; vs. West Georgia, 1985; vs. UT Martin, 1986; vs. West Georgia, 1987 Most Touchdowns: 7 vs. West Georgia, 1985, 1987; vs. UT Martin, 1986

Most PATs Attempted: 7 vs. West Georgia, 1985, 1987; vs. UT Martin, 1986

Most PATs Made: 7 vs. West Georgia, 1985, 1987; vs. UT Martin, 1986

Most FGs Attempted: 4 vs. Georgia Southern, 1983; vs. North Alabama, 1984; vs. Kentucky State and Bishop, 1985, vs. Livingston, 1990

Most FGs Made: 4 vs. Bisbop, 1985, vs. Livingston, 1990 Most Points Kicking: 16 vs. Livingston, 1990

PUNTING

Most Punts: 11 vs. Central Florida, 1989 Best Average: (min. 4 punts) 9-49.8 vs. Livingston, 1985

PUNT RETURNS

Most Returns: 10 vs. Livingston, 1984 Most Yards: 90 vs. UT Martin, 1984 Longest for Touchdown: 55 vs. UT Martin, 1984

KICKOFF RETURNS

Most Returns: 6 vs. North Alabama, 1982; vs. Troy State, Georgia Southern, 1984 Most Yards: 147 vs. Georgia Southern, 1983 Longest for Touchdown: 97 vs. Savannah State, 1987

FIRST DOWNS

Most Total: 29 vs. Delta State, 1985 Most Rushing: 21 vs. Delta State, 1985 Most Passing: 19 vs. Georgia Southern, 1982 Most by Penalty: 3 vs. Livingston, 1983; vs. Clark, Troy State, Livingston, 1984; vs. Central Florida, Delta State, 1988; vs. Livingston, 1990

PENALTIES

Most Penalties: 14 vs. UT Martin, 1986 Fewest Penalties: 1 vs. Troy State, 1984; vs. North Alabama,

Most Yards: 118 vs. Kentucky State, 1982 Fewest Yards: 5 vs. Troy State, 1984; vs. North Alabama, 1985

FUMBLES

Most: 7 vs. North Alabama, 1983 Most Lost: 5 vs. North Alabama, 1983; vs. West Georgia, 1985

Most Interceptions: 6 vs. UT Martin, 1986 Most Yards Returned: 117 vs. Livingston, 1990 Most Fumbles Recovered: 7 vs. Savannah State, 1984 Fewest Yards Rushing: minus 29 vs. Central Florida, 1988 Fewest Yards Passing: 20 vs. North Alabama, 1983 Fewest Yards Total: 53 vs. Clark, 1984

TEAM — SEASON

RUSHING

Most Rushes: 545, 1985 Most Net Yards: 1968, 1985 Most Yards Lost: 550, 1984 Best Average Per Carry: 3.9, 1987 Best Average Per Game: 182.3, 1987 Most Touchdowns: 17, 1984, 1986

PASSING

Most Attempted: 396, 1982 Most Completed: 191, 1982 Most Yards: 2635, 1982 Best Average Per Completion: 14.9, 1983 Most Had Intercepted: 23, 1984 Most Touchdowns: 21, 1988

TOTAL OFFENSE

Most Plays: 781, 1985 Most Yards: 3543, 1982 Best Average: 346.0, 1988

SCORING

Most Points: 267, 1986 Most Touchdowns: 35, 1986 Most PATs Attempted: 33, 1986 Most PATs Made: 31, 1986 Most FGs Attempted: 23, 1990 Most FGs Made: 17, 1990 Most 2-Point PATs Attempted: 6, 1984 Most 2-Point PATs Made: 5, 1984

PUNTING

Most Punts: 79, 1983 Best Average: 40.6, 1985

PUNT RETURNS

Most Returns: 40, 1984 Most Yards: 320, 1984 Best Average: 10.4, 1987

KICKOFF RETURNS

Most Returns: 38, 1982 Most Yards: 802, 1983 Best Average: 24.8, 1987

FIRST DOWNS

Most Total: 193, 1982 Most Rushing: 109, 1986 Most Passing: 116, 1982 Most by Penalty: 18, 1984

PENALTIES

Most Penalties: 82, 1982 Fewest Penalties: 48, 1987 Most Yards: 699, 1982 Fewest Yards: 383, 1987

FUMBLES

Most: 40, 1984 Most Lost: 21, 1983 Fewest: 17, 1988 Fewest Lost: 9, 1989

DEFENSE

Fewest Points Allowed: 163, 1985 Most Intercept i ons: 32, 1986* Most Yards Returned: 311, 1987 Most Fumbles Recovered: 24, 1984 Fewest Yards Rushing Allowed: 1228, 1986 Fewest Yards Passing Allowed: 1255, 1989 Fewest Yards Total Allowed: 2807, 1990 Takeaway-Giveaway: pl us 19, 1986

Conference Record

Valdosta State, heading into its tenth season in the dangerous Gulf South Conference wars, became a football force in the then nine-member league in 1986, finishing a surprising second and just missing a playoff spot. Last year the Blazers had an up-and-down season in the league but still finished with a 5-5 overall record. VSC was 5-3 in the conference, finishing fourth behind Mississippi College, Jacksonville State and North Alabama.

Individually, Valdosta State's Chan Dixon reached the singles final in the women's national tennis tournament, and VSC's Eric Anderson was eliminated in the quarterfinal round of the men's tennis nationals. Troy State's Joe Shahady was the third low medalist in the national golf tournament.

Previous national champions from the GSC include Delta State in women's basketball (five), Troy State in men's golf (three), football (two), baseball (two) The conference was formed in 1971, and in those 20 years eight different schools have won the football championship. Jacksonville State and Troy State have enjoyed the most success, with JSU winning seven championships and Troy State winning six. Mississippi College has claimed four titles, North Alabama three and Nicholls State, Northwestern State (La.), Livingston and UT Martin one each. Livingston won the first title on the way to the NAIA national championship in 1971.

G.E. "Sonny" Moran became the league's fifth commissioner in November 1987. The president of the conference, completing a two-year term, is Dr. Harold McGee, president of Jacksonville State.

THE GULF SOUTH CONFERENCE

The conference has undergone a change in membership since last season with Troy State and UT Martin leaving the league to make the transition to Division I-AA in football. The remaining seven members will continue to play a round robin football schedule, and Valdosta State plans to play Troy State at least two more years on a home-and-home basis.

The GSC, which can make a convincing argument as the toughest all-round Division II conference in the country, boasts 26 national championships in its 20-year history. These titles have been won in eight sports, and the league is represented in virtually every championship tournament of NCAA competition on an annual basis.

North Alabama's men's basketball team and Jacksonville State's baseball squad captured national titles in the 1990-91 school year, and several other teams and individuals came close. In football, Mississippi College advanced to the semifinals, and Jacksonville State and North Alabama reached the 16-team national playoffs. Four conference schools participated in the national golf tournament with Troy State finishing fourth and Valdosta State coming in fifth in the 17-team field. Jacksonville State's women's basketball team reached the national quarterfinals.

and women's golf (three), North Alabama in men's basketball (two), Jacksonville State in baseball (two), women's gymnastics (two) and men's basketball (one), Livingston in football (one), Mississippi College in football (one) and former member Southeastern Louisiana in track (one) and women's basketball (one).

The Gulf South Conference mailing address and telephone number:

Gulf South Conference 4 Office Park Circle Suite 218 Birmingham, AL 35223 (205) 870-9750





G. E. "Sonny" Moran Gulf South Commissioner

FINAL 1990 STANDINGS

Team	GSC	Pct.	PF	PA	Overall	Pct.	PF	PA
Mississippi College	8-0	1.000	250	91	9-1	.900	288	128
Jacksonville State	6-2	.750	199	108	8-2	.800	247	122
North Alabama	6-2	.750	241	108	8-2	.800	303	131
VALDOSTA STATE	5-3	.625	182	129	5-5	.500	214	183
Delta State	4-4	.500	188	165	5-5	.500	207	187
Troy State	4-4	.500	194	1 <i>7</i> 0	5-5	.500	228	209
UT Martin	2-6	.250	131	240	4-7	.364	245	315
Livingston	1-7	.125	93	282	3-8	.273	176	344
West Georgia	0-8	.000	98	283	1-10	.091	207	351

1990 ALL-ACADEMIC TEAM*



Dr. Harold J. McGee Gulf South President

Player	Position	School	GPA	Major
Danny Aldridge	WR	Delta State	3.31	Physical Education
Archie Austin	OL	UT Martin	3.22	Secondary Education
Paul Bishop	OL	Jacksonville State	3.81	Physical Éducation
Terrence Bowens	FB	Jacksonville State	3.33	Undecided
Marty Bray	OL	Delta State	3.10	Business Administration
Roger Brown	OL	UT Martin	3.15	Secondary Education
Matt Brunson	NG	Troy State	2.06	Education
Dick Butler	Р	UT Martin	3.53	Pre-Dental
James Davis	LB	North Alabama	3.31	Marketing
Anton Duke	WR	UT Martin	3.81	Biology
Barry Hampton	OL	North Alabama	3.61	Mathematics
Malcolm Houston	TE	Mississippi College	3.00	Marketing
Robert Jenkins	DB	Mississippi College	3.28	Computer Science
Eric King	LB	Jacksonville State	3.44	Finance
Renny Loup	OL	Delta State	3.00	Management
Gregory McCain	DB	Troy State	2.08	Finance
Sean Oakley	С	Mississippi College	3.50	Marketing
Watt Parker	LB	Livingston	3.36	Math Education
John Sanders	DT	Jacksonville State	3.06	Art
Les Snead	OL	Troy State	2.67	Journalism
Scott Stidham	WR	UT Martin	3.13	Physical Education
Jeff Williams	OT	Jacksonville State	3.42	Computer Science

^{*}Student-athletes were selected on the basis of a minimum 3.0 GPA for schools using a 4.0 system and a minimum of 2.0 for schools using the 3.0 system.

1990 ALL-CONFERENCE TEAM

OFEENSE			DEFENSE		
Position	Player	School	Position	Player	School
Wide Receivers	Nathaniel Bolton	Mississippi College	Linemen	ANTONIO EDWARDS	VALDOSTA STATE
	Robert Thomas	UT Martin		Tim Edwards	Delta State
Offensive Line	Mike Allison	Jacksonville State		Milton Magee	Mississippi College
	Kenny Loup	Delta State	Linebackers	James Davis	North Alabama
	Sherman Johnson	North Alabama		John Knox	Mississippi College
	Jeff Williams	Jacksonville State		Rodney Summerour	Jacksonville State
	Sean Oakley	Mississippi College		Shinalí Conway	Mississippi College
Tight End	Bennie Jennings	North Álabama	Backs	James Green [']	Mississippi College
Quarterback	David Gulledge	Jacksonville State		Dwight Herlong	Delta State
Running Backs	Revis Davis	Delta State		Darrell Malone	Jacksonville State
· ·	Fred McAfee	Mississippi College		Harvey Summerhill	North Alabama
Kicker	JACK McTYRE	VALDOSTA STATE	Punter	Chris Hilliker	Livingston
Return Specialist	Alfred Banks	Livingston			J

1990 GULF SOUTH CONFERENCE STATISTICS

RUSHING	OFF	ENSE						SCORING OFF	E N S	E	sco	RIN	G D	EFEN	SE
School	Ğ	Att.	Yd	s.	Avg.	Avg.	TD	School G		Avg.	School				s. Avg
Jax State	10	550	274		5.0	274.7	28	North Alabama 10		30.3	Jax Stat			10 12	
Miss. College	10	500	264		5.3	264.4	26	Miss. College 10		28.8	Miss. Co			10 12	
Troy State North Alabama	10 10	467 491	229 203		4.9 4.1	229.6 203.5	19 22	Jax State 10 Troy State 10		24.7 22.8	North A VSC	Nabam	a	10 13 10 18	
Delta State	10	438	172		3.9	172.1	18	UT Martin 11		22.3	Delta St	rate		10 18	
VSC	10	457	171		3.7	171.1	14	VSC 10		21.4	Troy Sto			10 20	
West Georgia	11	467	166	66	3.6	151.5	16	Delta State 10		20.7	UT Mar	tin		11 31	
Livingston	11	474	118		2.5	107.5	13	West Georgia 11		18.8	Livingsto			11 34	
UT Martin	11	365	107	79	3.0	90.1	12	Livingston 11	176	16.0	West G	eorgia		11 35	51 31
RUSHING	DEF	ENSE						INDIVIDUAL	RU	SHIN	IG				
					Att.	Game				• • • • • • • • • • • • • • • • • • • •	. •		Att.	Game	
School	G	Att.	Yd	s.	Avg.	Avg.	TD	Player/School		G	Att.	Yds.	Avg.	Avg.	TD
North Alabama	10	377	126		3.4	126.5	8	Fred McAfee, MC		10	189	1205	6.4	120.5	15
Troy State	10	408	142		3.5	142.9	16	Revis Davis, DSU Ramon Allen, VSC		9 10	190 211	1074 957	5.7 4.5	119.3 95.7	8 12
Miss. College VSC	10 10	438 454	146 152		3.3 3.4	146.7 152.7	<i>7</i> 11	Derrick Moore, TSU		10	148	748	5.1	74.8	4
Jax State	10	415	154		3.7	154.9	7	Ricky Gandy, UNA		10	111	672	6.1	67.2	2
Delta State	10	468	156		3.4	156.1	9								
Livingston	11	507	189		3.7	172.5	26	INDIVIDUAL	PΑ	SSIN	G				
West Georgia	11	534	256		4.8	232.7	36	Player/School	G		omp.	Int.	Yds.	CperG	TD
UT Martin	11	559	256	00	4.6	233.3	33	Leonard Williams, UTM	9	246	137	7	1858	15.2	16
TOTAL OF	FEN	SF						Tye Cottle, VSC Kenny Taylor, DSU	10 10	179 211	99 98	11 11	1189 1430	9.9 9.8	7 9
IOIAL OI		J L			Att.	Game		Mike Gwyn, WGC	8	152	74	5	938	9.3	5
School	G	Att.	Yd	ls.	Avg.	Avg.	TD	Craig Bryant, UNA	10	151	82	6	1295	8.2	10
North Alabama	10	694	370		5.3	370.2	35	3 ,							
Jax State	10	677	364		5.4	364.6	31								
Miss. College	10	629	358		5.7	358.0	36	INDIVIDUAL	RE	CEIV	ING				
UT Martin	11 11	736 763	359 351		4.9	326.7	31	nl (c.l.)	_				Avg.	Cgt.	
West Georgia Troy State	10	763 694	318		4.6 4.6	319.2 318.9	27 27	Player/School	G 11	Cgt. 62	Yds 793		Gain	Game	ΤD
Delta State	10	651	315		4.8	315.6	27	Robert Thomas, UTM Nathaniel Bolton, MC	10	42	451		2 .8 10.7	4. 7 4.2	6 7
VSC	10	651	302		4.6	302.4	22	Dejuan Singleton, UNA	9	34	487		14.3	3.8	4
Livingston	11	<i>7</i> 73	285	58	3.7	259.8	20	Leo Mendenhall,WGC	11	39	562		14.4	3.5	2
					•	207.0	20	Leo Mendennan, WGC	1.1	37	304	2	14.4	3.5	
TOTAL DE	EEN	C E				207.0	20	Dexter Holiday,VSC	8	25	393		15.7	3.1	2
TOTAL DE	FEN	S E					20	Dexter Holiday, VSC	8	25	390	3	15.7		2
			Υd		Att.	Game			8	25	390 O F F I	3 E N S	1 <i>5.7</i>	3.1	2
TOTAL DE School Miss. College	F E N G 10	A H. 666	Yd 262	ls.		Game Avg.	TD	Dexter Holiday, VSC	8 T O	25 T A L	393 O F F I Rusl	3 E N S h	15.7 E Pass	3.1 Tot	2 Game
School Miss. College North Alabama	G 10 10	Att. 666 658	262 264	ls. 25 17	Att. Avg. 3.9 4.0	Game Avg. 262.5 264.7	TD 15 14	Dexter Holiday, VSC	8	25	390 O F F I	3 E N S h	1 <i>5.7</i>	3.1	2
School Miss. College North Alabama VSC	G 10 10	AH. 666 658 651	262 264 280	ls. 25 17 07	Att. Avg. 3.9 4.0 4.3	Game Avg. 262.5 264.7 280.7	TD 15 14 18	Dexter Holiday, VSC INDIVIDUAL Player/School	8 T O G	25 TAL Att. 323 229	393 OFFI Rush Yds	3 E N S h i 9 1 6 1	15.7 E Pass Yds. 858 295	3.1 Tot	Game Avg.
School Miss. College North Alabama VSC Delta State	G 10 10 10	Att. 666 658 651 687	262 264 280 311	ls. 25 17 07	Att. Avg. 3.9 4.0 4.3 4.5	Game Avg. 262.5 264.7 280.7 311.5	TD 15 14 18 20	Dexter Holiday, VSC INDIVIDUAL Player/School Leonard Williams, UTM Craig Bryant, UNA Kenny Taylor, DSU	8 TO G 9 10 10	25 TAL Att. 323 229 272	390 O F F I Rush Yds 99 216	3 E N S h i 9 1 6 1 4 1	15.7 E Pass Yds. 858 295 430	3.1 Tot Yds. 1957 1511 1444	Game Avg. 217.4 151.1 144.4
School Miss. College North Alabama VSC Delta State Jax State	G 10 10 10 10	An. 666 658 651 687 688	262 262 280 311 315	ls. 25 17 07 15	Att. Avg. 3.9 4.0 4.3 4.5 4.6	Game Avg. 262.5 264.7 280.7 311.5 315.2	TD 15 14 18 20 14	Dexter Holiday, VSC INDIVIDUAL Player/School Leonard Williams, UTM Craig Bryant, UNA Kenny Taylor, DSU Dexter Rouhlac, MC	8 TO G 9 10 10 10	25 TAL Att. 323 229 272 244	390 O F F I Rush Yds 99 216 14 555	E N S h i 9 1 6 1 4 1	15.7 Fe Pass Yds. 858 295 430 852	3.1 Tot Yds. 1957 1511 1444 1407	Game Avg. 217.4 151.1 144.4 140.7
School Miss. College North Alabama VSC Delta State Jax State Troy State	G 10 10 10 10 10	Att. 666 658 651 687 688 662	262 262 280 311 315 317	ls. 25 47 07 15 52	AH. Avg. 3.9 4.0 4.3 4.5 4.6 4.8	Game Avg. 262.5 264.7 280.7 311.5 315.2 317.7	TD 15 14 18 20 14 26	Dexter Holiday, VSC INDIVIDUAL Player/School Leonard Williams, UTM Craig Bryant, UNA Kenny Taylor, DSU	8 TO G 9 10 10	25 TAL Att. 323 229 272	390 O F F I Rush Yds 99 216	E N S h i 9 1 6 1 4 1	15.7 E Pass Yds. 858 295 430	3.1 Tot Yds. 1957 1511 1444	Game Avg. 217.4 151.1 144.4
School Miss. College North Alabama VSC Delta State Jax State	G 10 10 10 10	An. 666 658 651 687 688	262 262 280 311 315	ls. 25 47 07 15 52 77	Att. Avg. 3.9 4.0 4.3 4.5 4.6	Game Avg. 262.5 264.7 280.7 311.5 315.2	TD 15 14 18 20 14	Player/School Leonard Williams, UTM Craig Bryant, UNA Kenny Taylor, DSU Dexter Rouhlac, MC David Gulledge, JSU	8 TO G 9 10 10 10	25 TAL Att. 323 229 272 244	390 O F F I Rush Yds 99 216 14 555	E N S h i 9 1 6 1 4 1	15.7 Fe Pass Yds. 858 295 430 852	3.1 Tot Yds. 1957 1511 1444 1407	Game Avg. 217.4 151.1 144.4 140.7
School Miss. College North Alabama VSC Delta State Jax State Troy State UT Martin	G 10 10 10 10 10 10	Att. 666 658 651 687 688 662 741	262 264 280 311 315 317 374	ls. 25 47 77 15 52 77 41	AH. Avg. 3.9 4.0 4.3 4.5 4.6 4.8 5.0	Game Avg. 262.5 264.7 280.7 311.5 315.2 317.7 340.1	TD 15 14 18 20 14 26 40	Player/School Leonard Williams, UTM Craig Bryant, UNA Kenny Taylor, DSU Dexter Rouhlac, MC David Gulledge, JSU SCORING	8 TO G 9 10 10 10	25 TAL Att. 323 229 272 244 241	393 O F F I Rush Yds 99 216 14 555 570	3 E N S h i 9 1 6 1 4 1 5	15.7 6 E Pass Yds. 858 295 430 852 765	3.1 Tot Yds. 1957 1511 1444 1407 1335	Game Avg. 217.4 151.1 144.4 140.7 133.5
School Miss. College North Alabama VSC Delta State Jax State Troy State UT Martin Livingston	G 10 10 10 10 10 10 11	Att. 666 658 651 687 688 662 741 760	262 264 280 311 315 317 374 389	ls. 25 47 77 15 52 77 41	Att. Avg. 3.9 4.0 4.3 4.5 4.6 4.8 5.0 5.1	Game Avg. 262.5 264.7 280.7 311.5 315.2 317.7 340.1 354.2	TD 15 14 18 20 14 26 40 41	Player/School Leonard Williams, UTM Craig Bryant, UNA Kenny Taylor, DSU Dexter Rouhlac, MC David Gulledge, JSU	8 TO G 9 10 10 10	25 TAL Att. 323 229 272 244	390 O F F I Rush Yds 99 216 14 555 570	3 E N S h i 9 1 6 1 4 1 5	15.7 Fe Pass Yds. 858 295 430 852	3.1 Tot Yds. 1957 1511 1444 1407	Game Avg. 217.4 151.1 144.4 140.7
School Miss. College North Alabama VSC Delta State Jax State Troy State UT Martin Livingston West Georgia	G 10 10 10 10 10 10 11 11	Att. 666 658 651 687 688 662 741 760 729	262 264 280 311 315 317 374 389	ls. 25 47 77 15 52 77 41	Att. Avg. 3.9 4.0 4.3 4.5 4.6 4.8 5.0 5.1	Game Avg. 262.5 264.7 280.7 311.5 315.2 317.7 340.1 354.2	TD 15 14 18 20 14 26 40 41	Player/School Leonard Williams, UTM Craig Bryant, UNA Kenny Taylor, DSU Dexter Rouhlac, MC David Gulledge, JSU SCORING Player/School Fred McAfee, MC David Gulledge, JSU	8 TO G 9 10 10 10 10	25 T A L Arr. 323 229 272 244 241 TD 16 13	390 F F I Rush Yds 99 216 14 555 570 PA	3 ENS	15.7 6 E Pass Yds. 858 295 430 852 765	3.1 Tot Yds. 1957 1511 1444 1407 1335 Pts. 96 80	2 Game Avg. 217.4 151.1 144.4 140.7 133.5 Avg. 9.6 8.0
School Miss. College North Alabama VSC Delta State Jax State Troy State UT Martin Livingston West Georgia	G 10 10 10 10 10 10 11 11 11	Att. 666 658 651 687 688 662 741 760 729	262 264 280 311 315 317 372 389 398	ls. 25 47 77 15 52 77 41 96	Att. Avg. 3.9 4.0 4.3 4.5 4.6 4.8 5.0 5.1 5.5	Game Avg. 262.5 264.7 280.7 311.5 315.2 317.7 340.1 354.2 361.8	TD 15 14 18 20 14 26 40 41 46	Player/School Leonard Williams, UTM Craig Bryant, UNA Kenny Taylor, DSU Dexter Rouhlac, MC David Gulledge, JSU S C O R I N G Player/School Fred McAfee, MC David Gulledge, JSU Ramon Allen, VSC	8 TO G 9 10 10 10 10 10	25 TAL Art. 323 229 272 244 241 TD 16 13 13	390 F F I Rusi Yds 99 216 12 555 570 PAA	3 E N S h 9 1 1 5 5 5 5 5 5 5 5 5 5 5 5 5 5 5 5 5	15.7 6 E Pass Yds. 858 295 430 852 765	3.1 Tot Yds. 1957 1511 1444 1407 1335 Pts. 96 80 78	2 Game Avg. 217.4 151.1 144.4 140.7 133.5 Avg. 9.6 8.0 7.8
School Miss. College North Alabama VSC Delta State Jax State Troy State UT Martin Livingston West Georgia PASSING School	G 10 10 10 10 10 11 11 11 11	AH. 666 658 651 687 688 662 741 760 729	262 264 280 311 315 317 372 389 398	ls. 25 47 07 15 52 77 41 86 30	Att. Avg. 3.9 4.0 4.3 4.5 4.6 4.8 5.0 5.1 5.5	Game Avg. 262.5 264.7 280.7 311.5 315.2 317.7 340.1 354.2 361.8	TD 15 14 18 20 14 26 40 41 46	Player/School Leonard Williams, UTM Craig Bryant, UNA Kenny Taylor, DSU Dexter Rouhlac, MC David Gulledge, JSU S C O R I N G Player/School Fred McAfee, MC David Gulledge, JSU Ramon Allen, VSC Jack McTyre, VSC	8 TO G 9 10 10 10 10 10 10 10 10 10 10 10 10 10	25 TAL Att. 323 329 272 244 241 TD 16 13 13 13 0	390 F F I Rush Yds 99 216 14 555 570 PA' (17	3 E N S	15.7 6 E Pass Yds. 858 295 430 852 765 FG 0 0 0 17	3.1 Tot Yds. 1957 1511 1444 1407 1335 Pts. 96 80 78 68	2 Game Avg. 217.4 151.1 144.4 140.7 133.5 Avg. 9.6 8.0 7.8 6.8
School Miss. College North Alabama VSC Delta State Jax State Troy State UT Martin Livingston West Georgia PASSING School UT Martin	G 10 10 10 10 10 10 11 11 11 11	Att. 666 658 651 687 688 662 741 760 729 E E N S E Comp. 183	262 264 280 311 315 317 374 389 398	ls. 25 47 07 15 52 77 41 96 30	Att. Avg. 3.9 4.0 4.3 4.5 4.6 4.8 5.0 5.1 5.5	Game Avg. 262.5 264.7 280.7 311.5 315.2 317.7 340.1 354.2 361.8 Avg. 228.6	TD 15 14 18 20 14 26 40 41 46	Player/School Leonard Williams, UTM Craig Bryant, UNA Kenny Taylor, DSU Dexter Rouhlac, MC David Gulledge, JSU S C O R I N G Player/School Fred McAfee, MC David Gulledge, JSU Ramon Allen, VSC	8 TO G 9 10 10 10 10 10	25 TAL Art. 323 229 272 244 241 TD 16 13 13	390 F F I Rusi Yds 99 216 12 555 570 PAA	3 E N S	15.7 6 E Pass Yds. 858 295 430 852 765	3.1 Tot Yds. 1957 1511 1444 1407 1335 Pts. 96 80 78	2 Game Avg. 217.4 151.1 144.4 140.7 133.5 Avg. 9.6 8.0 7.8
School Miss. College North Alabama VSC Delta State Jax State Troy State UT Martin Livingston West Georgia PASSING School	G 10 10 10 10 10 11 11 11 11 O F F Att. 371 298 203	AH. 666 658 651 687 688 662 741 760 729	262 264 280 311 315 317 372 389 398	ls. 25 47 07 15 52 77 41 86 30	Att. Avg. 3.9 4.0 4.3 4.5 4.6 4.8 5.0 5.1 5.5	Game Avg. 262.5 264.7 280.7 311.5 315.2 317.7 340.1 354.2 361.8	TD 15 14 18 20 14 26 40 41 46	Player/School Leonard Williams, UTM Craig Bryant, UNA Kenny Taylor, DSU Dexter Rouhlac, MC David Gulledge, JSU S C O R I N G Player/School Fred McAfee, MC David Gulledge, JSU Ramon Allen, VSC Jack McTyre, VSC Alfred Banks, LU	8 G 9 10 10 10 10 10 10 10 11 11	25 TAL Afr. 323 229 272 244 241 TD 16 13 13 0 11	390 F F I Rush Yds 99 216 14 555 570 PAA	3 ENS	15.7 6 E Pass Yds. 858 295 430 852 765 FG 0 0 0 17	3.1 Tot Yds. 1957 1511 1444 1407 1335 Pts. 96 80 78 68	2 Game Avg. 217.4 151.1 144.4 140.7 133.5 Avg. 9.6 8.0 7.8 6.8
School Miss. College North Alabama VSC Delta State Jax State Troy State UT Martin Livingston West Georgia PASSING School UT Martin West Georgia North Alabama Livingston	G 10 10 10 10 10 10 11 11 11 11 298 4tt. 371 299	AH. 666 658 651 687 688 662 741 760 729 EEN SE Comp. 183 139 105 139	262 264 280 311 315 317 389 398 Int. 14 20 7 24	ls. 25 47 07 15 55 77 41 10 26 30 Pct. .493 .466	Att. Avg. 3.9 4.0 4.3 4.5 4.6 4.8 5.0 5.1 5.5 Yds. 2515 1867 1676	Game Avg. 262.5 264.7 280.7 311.5 315.2 317.7 340.1 354.2 361.8 Avg. 228.6 167.8 166.7 152.4	TD 15 14 18 20 14 26 40 41 46 TD 19 11 13 7	Player/School Leonard Williams, UTM Craig Bryant, UNA Kenny Taylor, DSU Dexter Rouhlac, MC David Gulledge, JSU S C O R I N G Player/School Fred McAfee, MC David Gulledge, JSU Ramon Allen, VSC Jack McTyre, VSC Alfred Banks, LU I N T E R C E P T I C	8 TO G 9 10 10 10 10 10 10 10 10 10 10 10 10 10	25 TAL Afr. 323 229 272 244 241 TD 16 13 13 0 11	390 O F F I Rush Yds 99 216 14 555 570 PA 17	3 ENS	15.7 6 E Pass 858 295 430 852 765 FG 0 0 0 17 0	3.1 Tot Yds. 1957 1511 1444 1407 1335 Pts. 96 80 78 68 66	2 Game Avg. 217.4 151.1 144.4 140.7 133.5 Avg. 9.6 8.0 7.8 6.8 6.6
School Miss. College North Alabama VSC Delta State Jax State Troy State UT Martin Livingston West Georgia PASSING School UT Martin West Georgia North Alabama Livingston Delta State	G 10 10 10 10 10 11 11 11 11 11 298 203 299 213	Att. 666 658 651 687 688 662 741 760 729 E N S E Comp. 183 139 105 139 99	262 264 280 311 315 317 385 398 Int. 14 20 7 24 12	s. 25 47 70 77 77 77 77 77 77	Att. Avg. 3.9 4.0 4.3 4.5 4.6 4.8 5.0 5.1 5.5 Yds. 2515 1845 16676 1435	Game Avg. 262.5 264.7 280.7 311.5 315.2 317.7 340.1 354.2 361.8 Avg. 228.6 167.8 166.7 152.4 143.5	TD 15 14 18 20 14 26 40 41 46 TD 19 11 13 7 9	Player/School Leonard Williams, UTM Craig Bryant, UNA Kenny Taylor, DSU Dexter Rouhlac, MC David Gulledge, JSU S C O R I N G Player/School Fred McAfee, MC David Gulledge, JSU Ramon Allen, VSC Jack McTyre, VSC Alfred Banks, LU INTERCEPTIC Player/School	8 G 9 10 10 10 10 10 10 10 11 11	25 TAL Air. 323 229 272 244 241 TD 166 13 13 0 11 P U Player	390 O F F I Russ Yds 99 216 14 555 570 PA O I I I I I I I I I I I I I I I I I I	3 ENS	15.7 6 E Pass Yds. 858 295 430 852 765 FG 0 0 0 17	3.1 Tot Yds. 1957 1511 1444 1407 1335 Pts. 96 80 78 68	2 Game Avg. 217.4 151.1 144.4 140.7 133.5 Avg. 9.6 8.0 7.8 6.8 6.6 Avg.
School Miss. College North Alabama VSC Delta State Jax State Troy State UT Martin Livingston West Georgia PASSING School UT Martin West Georgia North Alabama Livingston Delta State VSC	G 10 10 10 10 10 11 11 11 11 11 11 11 11	Att. 666 658 651 687 688 662 741 760 729 E E N S E Comp. 183 139 105 139 99 106	262 264 280 311 315 317 372 389 398 Int. 14 20 7 24 12 14	S. S. S. S. S. S. S. S.	Att. Avg. 3.9 4.0 4.3 4.5 4.6 4.8 5.0 5.1 5.5 Yds. 2515 1845 1667 1676 1435 1313	Game Avg. 262.5 264.7 280.7 311.5 315.2 317.7 340.1 354.2 361.8 Avg. 228.6 167.8 166.7 152.4 143.5 131.3	TD 15 14 18 20 14 26 40 41 46 TD 19 11 13 7 9 8	Player/School Leonard Williams, UTM Craig Bryant, UNA Kenny Taylor, DSU Dexter Rouhlac, MC David Gulledge, JSU S C O R I N G Player/School Fred McAfee, MC David Gulledge, JSU Ramon Allen, VSC Jack McTyre, VSC Alfred Banks, LU I N T E R C E P T I C	8 TO G 9 10 10 10 10 10 10 10 10 11 DN S 5 74 5 5	25 TAL Att. 323 329 272 244 241 TD 16 13 13 13 0 11 Player Christian Matt	393 O F F I Rush Yds 99 216 14 555 570 PA 17	3 ENS 1 19 1 1 1 1 1 1 1 1 1 1 1 1 1 1 1 1 1 1	15.7 6 E Pass Yds. 858 295 430 852 765 FG 0 0 0 17 0	3.1 Tot Yds. 1957 1511 1444 1407 1335 Pts. 96 80 78 68 66 Yds.	2 Game Avg. 217.4 151.1 144.4 140.7 133.5 Avg. 9.6 8.0 7.8 6.8 6.6 Avg. 40.7
School Miss. College North Alabama VSC Delta State Jax State Troy State UT Martin Livingston West Georgia PASSING School UT Martin West Georgia North Alabama Livingston Delta State VSC Troy State	G 10 10 10 10 10 11 11 11 11 11 11 11 11	Att. 666 658 651 687 688 662 741 760 729 EENSE Comp. 183 139 105 139 99 106 104	262 264 280 311 315 374 389 398 Int. 14 20 7 24 12 14 11	Pct. .493 .466 .517 .465 .465 .458	Att. Avg. 3.9 4.0 4.3 4.5 4.6 4.8 5.0 5.1 5.5 Yds. 2515 1667 1676 1435 1313 1297	Game Avg. 262.5 264.7 280.7 311.5 315.2 317.7 340.1 354.2 361.8 Avg. 228.6 167.8 166.7 152.4 143.5 131.3 129.7	TD 15 14 18 20 14 26 40 41 46	Player/School Leonard Williams, UTM Craig Bryant, UNA Kenny Taylor, DSU Dexter Rouhlac, MC David Gulledge, JSU S C O R I N G Player/School Fred McAfee, MC David Gulledge, JSU Ramon Allen, VSC Jack McTyre, VSC Alfred Banks, LU I N T E R C E P T I C Player/School Charles Wilson, UTM Ernald Scott, LU James Davis, UNA	8 TO G 9 10 10 10 10 10 10 10 10 10 10 10 10 10	25 T A L Att. 323 229 272 244 241 TD 16 13 13 0 11 P U Playte Chris Mattle Steve	393 O F F I Rush Yds 99 216 14 555 570 PA (1) 17 I N T I er/Schoo a Hilliker, Stone, W a Bailey, 2	3 ENS 6 6 1 1 1 1 1 1 1 1 1 1 1 1 1 1 1 1 1	15.7 6 E Pass 858 295 430 852 765 FG 0 0 17 0 No. 72 60 52	3.1 Tot Yds. 1957 1511 1444 1407 1335 Pts. 96 80 78 68 66 Yds. 2932 2366 2144	2 Game Avg. 217.4 151.1 144.4 140.7 133.5 Avg. 9.6 8.0 7.8 6.8 6.6 Avg. 40.7 39.4 38.3
School Miss. College North Alabama VSC Delta State Jax State Troy State UT Martin Livingston West Georgia PASSING School UT Martin West Georgia North Alabama Livingston Delta State VSC	G 10 10 10 10 10 11 11 11 11 11 11 11 11	Att. 666 658 651 687 688 662 741 760 729 E E N S E Comp. 183 139 105 139 99 106	262 264 280 311 315 317 372 389 398 Int. 14 20 7 24 12 14	S. S. S. S. S. S. S. S.	Att. Avg. 3.9 4.0 4.3 4.5 4.6 4.8 5.0 5.1 5.5 Yds. 2515 1845 1667 1676 1435 1313	Game Avg. 262.5 264.7 280.7 311.5 315.2 317.7 340.1 354.2 361.8 Avg. 228.6 167.8 166.7 152.4 143.5 131.3	TD 15 14 18 20 14 26 40 41 46 TD 19 11 13 7 9 8	Player/School Leonard Williams, UTM Craig Bryant, UNA Kenny Taylor, DSU Dexter Rouhlac, MC David Gulledge, JSU S C O R I N G Player/School Fred McAfee, MC David Gulledge, JSU Ramon Allen, VSC Jack McTyre, VSC Alfred Banks, LU I N T E R C E P T I C Player/School Charles Wilson, UTM Ernald Scott, LU	8 TO G 9 10 10 10 10 10 10 10 10 11 DN S 5 74 5 5	25 TAL Att. 323 229 272 244 241 TD 16 13 13 0 11 P U Player Christ Steve Rance	393 O F F I Rush Yds Yds 99 216 12 555 570 PA PA IN T I er/Schoos s Hilliker, Stone, Boiley, Jy Luster, Jy Luster,	ENS ENS 100 100 100 100 100 100 100 1	15.7 6 E Pass Yds. 858 295 430 852 765 FG 0 0 0 17 0 No. 72 60 52 60	3.1 Tot Yds. 1957 1511 1444 1407 1335 Pts. 96 80 78 68 66 Yds. 2932 2366 2144 2249	2 Game Avg. 217.4 151.1 144.4 140.7 133.5 Avg. 9.6 8.0 7.8 6.8 6.6 Avg. 40.7 39.4 38.3 37.5
School Miss. College North Alabama VSC Delta State Jax State Troy State UT Martin Livingston West Georgia PASSING School UT Martin West Georgia North Alabama Livingston Delta State VSC Troy State Miss. College Jax State	G 10 10 10 10 10 11 11 11 11 298 203 299 213 194 227 129	Att. 6666 658 651 687 688 662 741 760 729 E E N S E Comp. 183 139 105 139 99 106 104 74 59	262 264 280 311 315 374 385 398 Int. 14 20 7 24 12 14 11 5	ls. 25 47 07 15 55 27 77 41 10 26 30 Pct. .493 .465 .517 .465 .465 .548 .574	Att. Avg. 3.9 4.0 4.3 4.5 4.6 4.8 5.0 5.1 5.5 Yds. 2515 1845 1667 1676 1435 1313 1297 936	Game Avg. 262.5 264.7 280.7 311.5 315.2 317.7 340.1 354.2 361.8 Avg. 228.6 167.8 166.7 152.4 143.5 131.3 129.7 93.6	TD 15 14 18 20 14 26 40 41 46 TD 19 11 13 7 9 8 8 10	Player/School Leonard Williams, UTM Craig Bryant, UNA Kenny Taylor, DSU Dexter Rouhlac, MC David Gulledge, JSU S C O R I N G Player/School Fred McAfee, MC David Gulledge, JSU Ramon Allen, VSC Jack McTyre, VSC Alfred Banks, LU I N T E R C E P T I C Player/School Charles Wilson, UTM Ernald Scott, LU James Davis, UNA	8 TO G 9 10 10 10 10 10 10 10 10 10 10 10 10 10	25 TAL Att. 323 229 272 244 241 TD 16 13 13 0 11 P U Player Christ Steve Rance	393 O F F I Rush Yds 99 216 14 555 570 PA (1) 17 I N T I er/Schoo a Hilliker, Stone, W a Bailey, 2	ENS ENS 100 100 100 100 100 100 100 1	15.7 6 E Pass 858 295 430 852 765 FG 0 0 17 0 No. 72 60 52	3.1 Tot Yds. 1957 1511 1444 1407 1335 Pts. 96 80 78 68 66 Yds. 2932 2366 2144 2249	2 Game Avg. 217.4 151.1 144.4 140.7 133.5 Avg. 9.6 8.0 7.8 6.8 6.6 Avg. 40.7 39.4 38.3
School Miss. College North Alabama VSC Delta State Jax State Troy State UT Martin Livingston West Georgia PASSING School UT Martin West Georgia North Alabama Livingston Delta State VSC Troy State Miss. College Jax State PASSING	G 10 10 10 10 10 11 11 11 11 11 11 11 11	Att. 6666 658 651 687 688 662 741 760 729 ENSE	262 264 280 311 315 317 372 388 398 Int. 14 20 7 24 12 14 11 5 3	Pct	Att. Avg. 3.9 4.0 4.3 4.5 4.6 4.8 5.0 5.1 5.5 Yds. 2515 1845 16676 1435 1313 1297 936 899	Game Avg. 262.5 264.7 280.7 311.5 315.2 317.7 340.1 354.2 361.8 Avg. 228.6 167.8 166.7 152.4 143.5 131.3 129.7 93.6 89.9	TD 15 14 18 20 14 26 40 41 46 TD 19 11 13 7 9 8 8 10 3	Player/School Leonard Williams, UTM Craig Bryant, UNA Kenny Taylor, DSU Dexter Rouhlac, MC David Gulledge, JSU S C O R I N G Player/School Fred McAfee, MC David Gulledge, JSU Ramon Allen, VSC Jack McTyre, VSC Alfred Banks, LU I N T E R C E P T I C Player/School Charles Wilson, UTM Ernald Scott, LU James Davis, UNA	6 9 10 10 10 10 10 10 10 10 10 10 10 10 10	25 TAL Att. 323 229 272 244 241 TD 16 13 13 0 11 P U Playing Christ Steve Ranc Jason	393 O F F I Rush Yds Yds 99 216 12 555 570 PA PA IN T I er/Schoos s Hilliker, Stone, Boiley, Jy Luster, Jy Luster,	ENS ENS 100 100 100 100 100 100 100 1	15.7 6 E Pass 858 295 430 852 765 FG 0 0 0 17 0 No. 72 60 52 60 50	3.1 Tot Yds. 1957 1511 1444 1407 1335 Pts. 96 80 78 68 66 Yds. 2932 2366 2144 2249 1868	2 Game Avg. 217.4 151.1 144.4 140.7 133.5 Avg. 9.6 8.0 7.8 6.8 6.6 Avg. 40.7 39.4 38.3 37.5 37.4
School Miss. College North Alabama VSC Delta State Jax State Troy State UT Martin Livingston West Georgia PASSING School UT Martin West Georgia North Alabama Livingston Delta State VSC Troy State Miss. College Jax State PASSING School	G 10 10 10 10 10 11 11 11 11 11 11 11 11	Att. 666 658 651 687 688 662 741 760 729 ENSE Comp. 183 139 105 139 99 106 104 74 59 ENSE Comp.	262 264 280 311 315 317 372 389 398 Int. 114 20 7 24 12 14 11 5 3	Pct. .493 .466 .517 .465 .465 .465 .465 .465 .465	Att. Avg. 3.9 4.0 4.3 4.5 4.6 4.8 5.0 5.1 5.5 Yds. 2515 1667 1676 1435 1313 1297 936 899	Game Avg. 262.5 264.7 280.7 311.5 315.2 317.7 340.1 354.2 361.8 Avg. 228.6 167.8 166.7 152.4 143.5 131.3 129.7 93.6 89.9 Avg.	TD 15 14 18 20 14 26 40 41 46 TD 19 11 13 7 9 8 8 10 3	Player/School Leonard Williams, UTM Craig Bryant, UNA Kenny Taylor, DSU Dexter Rouhlac, MC David Gulledge, JSU S C O R I N G Player/School Fred McAfee, MC David Gulledge, JSU Ramon Allen, VSC Jack McTyre, VSC Alfred Banks, LU INTERCEPTIC Player/School Charles Wilson, UTM Ernald Scott, LU James Davis, UNA Steve Leach, TSU PUNT RETUR Player/School No	6 9 10 10 10 10 10 10 10 10 10 5 74 5 5 34 87 4 11 1	25 TAL Att. 323 229 272 244 241 TD 16 13 13 0 11 P U Playi Chris Steve Ranc Jasoi	PA' INTI PA' INTI IN	3	15.7 5 E Pass Yds. 858 295 430 852 765 FG 0 0 17 0 No. 72 60 52 60 50 F R I	3.1 Tot Yds. 1957 1511 1444 1407 1335 Pis. 96 80 78 68 66 Yds. 2932 2366 2144 2249 1868	2 Game Avg. 217.4 151.1 144.4 140.7 133.5 Avg. 9.6 8.0 7.8 6.8 6.6 Avg. 40.7 39.4 38.3 37.5 37.4
School Miss. College North Alabama VSC Delta State Jax State Troy State UT Martin Livingston West Georgia PASSING School UT Martin West Georgia North Alabama Livingston Delta State VSC Troy State Miss. College Jax State PASSING School UT Martin	G 10 10 10 10 10 11 11 11 11 11 11 11 11	AH. 666 658 651 687 688 662 741 760 729 ENSE Comp. 183 139 99 105 139 99 106 104 74 59 ENSE Comp. 87	262 264 280 311 315 374 389 398 Int. 14 20 7 24 12 14 11 5 3	Pct495 .465 .465 .465 .574 .465	Att. Avg. 3.9 4.0 4.3 4.5 4.6 4.8 5.0 5.1 5.5 Yds. 2515 1845 1667 1676 1435 1313 1297 936 899 Yds. 1175	Game Avg. 262.5 264.7 280.7 311.5 315.2 317.7 340.1 354.2 361.8 Avg. 228.6 167.8 166.7 152.4 143.5 131.3 129.7 93.6 89.9 Avg. 106.8	TD 15 14 18 20 14 26 40 41 46 TD 19 8 8 10 3	Player/School Leonard Williams, UTM Craig Bryant, UNA Kenny Taylor, DSU Dexter Rouhlac, MC David Gulledge, JSU S C O R I N G Player/School Fred McAfee, MC David Gulledge, JSU Ramon Allen, VSC Jack McTyre, VSC Alfred Banks, LU INTERCEPTIC Player/School Charles Wilson, UTM Ernald Scott, LU James Davis, UNA Steve Leach, TSU PUNT RETUR Player/School Nicky Edmondson, JSU 22	8 TO G 9 10 10 10 10 10 10 10 10 10 10 11 DNS o. Yds. 5 5 74 4 11 NS o. Yds. 0 270	25 TAL Aft. 323 229 272 244 241 TD 16 13 13 0 11 P U Player Christ Steve Ranc Jason	PA PA IN TI er/Schoos Hilliker, Stone, W Boiley, Jy Luster, Smith, // KICK Player/Sc Alfred Bar	ENS ENS FINA FI	15.7 6 E Pass Yds. 858 295 430 852 765 FG 0 0 0 17 0 No. 72 60 50 50 FF R I	3.1 Tot Yds. 1957 1511 1444 1407 1335 Pts. 96 80 78 68 66 Yds. 2932 2366 2144 2249 1868 ETUF No. Yd 17 52	2 Game Avg. 217.4 151.1 144.4 140.7 133.5 Avg. 9.6 8.0 7.8 6.8 6.6 Avg. 40.7 39.4 38.3 37.5 37.4 R N S s. Avg. 9 31.1
School Miss. College North Alabama VSC Delta State Jax State Troy State UT Martin Livingston West Georgia PASSING School UT Martin West Georgia North Alabama Livingston Delta State VSC Troy State Miss. College Jax State PASSING School UT Martin Miss. College	G 10 10 10 10 10 11 11 11 11 11 11 11 11	AH. 666 658 651 687 688 662 741 760 729 ENSE Comp. 183 139 99 106 104 74 59 ENSECOMP. 87 98	262 264 280 311 317 374 385 398 Int. 14 20 7 24 12 14 11 5 3	Pct493 .465 .517 .465 .546 .455 .7445 .465 .465 .465 .465 .465 .465 .465 .	Att. Avg. 3.9 4.0 4.3 4.5 4.6 4.8 5.0 5.1 5.5 Yds. 2515 1845 1667 1435 1313 1297 936 899 Yds. 1175 1158	Game Avg. 262.5 264.7 280.7 311.5 315.2 317.7 340.1 354.2 361.8 Avg. 228.6 167.8 166.7 152.4 143.5 131.3 129.7 93.6 89.9 Avg. 106.8 115.8	TD 15 14 18 20 14 26 40 41 46 TD 19 11 13 7 9 8 8 10 3 TD 7 8	Player/School Leonard Williams, UTM Craig Bryant, UNA Kenny Taylor, DSU Dexter Rouhlac, MC David Gulledge, JSU S C O R I N G Player/School Fred McAfee, MC David Gulledge, JSU Ramon Allen, VSC Jack McTyre, VSC Alfred Banks, LU INTERCEPTIC Player/School Charles Wilson, UTM Ernold Scott, LU James Davis, UNA Steve Leach, TSU PUNT RETUR Player/School Nicky Edmondson, JSU 2 Julius Pittman, TSU 2	6 9 10 10 10 10 10 10 10 10 10 10 10 10 10	Att. 323 229 272 244 241 TD 166 13 13 0 11 PU Player Matt. Steve Ranca Jason Jason Player Pla	PA OFFI Rush Yds Yds 99 216 14 555 570 PA INTI er/Schoo B Hilliker, Stone, W by Luster, In Smith, I KICK Hidyer/Sc Alfred Baa Fred McA	3	15.7 6 E Pass Yds. 858 295 430 852 765 FG 0 0 0 17 0 No. 72 60 50 50 FR I	3.1 Tot Yds. 1957 1511 1444 1407 1335 Pts. 96 80 78 68 66 Yds. 2932 2366 2144 2249 1868 ET U F No. Yd: 17 522 13 34	2 Game Avg. 217.4 151.1 144.4 140.7 133.5 Avg. 9.6 8.0 7.8 6.8 6.8 6.6 Avg. 40.7 39.4 38.3 37.5 37.4 R N S 9.31.1 5.26.5
School Miss. College North Alabama VSC Delta State Jax State Troy State UT Martin Livingston West Georgia PASSING School UT Martin West Georgia North Alabama Livingston Delta State VSC Troy State Miss. College Jax State PASSING School UT Martin	G 10 10 10 10 10 11 11 11 11 11 11 11 11	AH. 666 658 651 687 688 662 741 760 729 ENSE Comp. 183 139 99 105 139 99 106 104 74 59 ENSE Comp. 87	262 264 280 311 315 374 389 398 Int. 14 20 7 24 12 14 11 5 3	Pct495 .465 .465 .465 .574 .465	Att. Avg. 3.9 4.0 4.3 4.5 4.6 4.8 5.0 5.1 5.5 Yds. 2515 1845 1667 1676 1435 1313 1297 936 899 Yds. 1175	Game Avg. 262.5 264.7 280.7 311.5 315.2 317.7 340.1 354.2 361.8 Avg. 228.6 167.8 166.7 152.4 143.5 131.3 129.7 93.6 89.9 Avg. 106.8	TD 15 14 18 20 14 26 40 41 46 TD 19 8 8 10 3	Player/School Leonard Williams, UTM Craig Bryant, UNA Kenny Taylor, DSU Dexter Rouhlac, MC David Gulledge, JSU S C O R I N G Player/School Fred McAfee, MC David Gulledge, JSU S C OR I N G Player/School Fred McAfee, MC David Gulledge, JSU Ramon Allen, VSC Jack McTyre, VSC Alfred Banks, LU INTERCEPTIC Player/School Charles Wilson, UTM Ernald Scott, LU James Davis, UNA Steve Leach, TSU PUNT RETUR Player/School Nicky Edmondson, JSU 20 Julius Pittman, TSU 21 Dejuan Singleton, UNA	6 9 10 10 10 10 10 10 10 10 10 10 10 10 10	25 TAL Att. 323 229 272 244 241 TD 16 13 13 0 11 PU Playue Chris Matt Steve Ranc Jason 13.5 10.6 F 10.1 T	PA' INTI er/Schoo s Hilliker, Stone, W e Bailey, J h Smith, I CICK Player/Sc Alfred Bac fred McA	3 ENS h 9 1 1 5 2 6 4 1 1 1 1 1 1 1 1 1 1 1 1 1 1 1 1 1 1 1	15.7 5 E Pass Yds. 858 295 430 852 765 FG 0 0 17 0 No. 72 60 52 60 50 FR I	3.1 Tot Yds. 1957 1511 1444 1407 1335 Pis. 96 80 78 68 66 Yds. 2932 2366 2144 2249 1868 ET U F No. Yd 17 52 13 34 13 34	2 Game Avg. 217.4 151.1 144.4 140.7 133.5 Avg. 9.6 8.0 7.8 6.8 6.6 Avg. 40.7 39.4 38.3 37.5 37.4 R N S s. Avg. 9 31.1 5 26.5 4 26.5
School Miss. College North Alabama VSC Delta State Jax State Troy State UT Martin Livingston West Georgia PASSING School UT Martin West Georgia North Alabama Livingston Delta State VSC Troy State Miss. College Jax State PASSING School UT Martin Miss. College VSC West Georgia North Alabama	G 10 10 10 10 10 11 11 11 11 11 11 11 11	Att. 666 658 651 687 688 662 741 760 729 ENSE Comp. 183 139 105 139 99 106 104 74 59 ENSE Comp. 87 98 101 92 127	262 264 280 311 315 372 389 398 Int. 14 20 7 24 12 14 11 5 3	Pct	Att. Avg. 3.9 4.0 4.3 4.5 4.6 4.8 5.0 5.1 5.5 Yds. 2515 1845 1667 1676 1435 1313 1297 936 899 Yds. 1175 1158 1280 1420 1382	Game Avg. 262.5 264.7 280.7 311.5 315.2 317.7 340.1 354.2 361.8 Avg. 228.6 167.8 166.7 152.4 143.5 131.3 129.7 93.6 89.9 Avg. 106.8 115.8 128.0 129.0 138.2	TD 15 14 18 20 14 26 40 41 46 TD 19 11 13 7 9 8 8 10 3 TD 7 8 7 10 6	Player/School Leonard Williams, UTM Craig Bryant, UNA Kenny Taylor, DSU Dexter Rouhlac, MC David Gulledge, JSU S C O R I N G Player/School Fred McAfee, MC David Gulledge, JSU Ramon Allen, VSC Jack McTyre, VSC Alfred Banks, LU INTER CEPTIC Player/School Ncharles Wilson, UTM Ernald Scott, LU James Davis, UNA Steve Leach, TSU PUNT RETUR Player/School Nicky Edmondson, JSU Julius Pittman, TSU Dejuan Singleton, UNA Deon Searcy, VSC	6 9 10 10 10 10 10 10 10 10 10 10 10 10 10	25 TAL Att. 323 323 229 272 244 241 TD 16 13 13 13 0 11 PU Player Christian Steve Ranc Jason 13.5 4 Avg. 13.5 10.6 F 10.1 18.3	PA' INTI er/Schoo s Hilliker, Stone, We Boiley, yly Luster, n Smith, INTI CICK CICK CICK CICK CICK CICK CICK CI	3 ENS h	15.7 6 E Pass 858 295 430 852 765 FG 0 0 17 0 No. 72 60 52 60 50 F	3.1 Tot Yds. 1957 1511 1444 1407 1335 Pis. 96 80 78 68 66 Yds. 2932 2366 2144 2249 1868 ETUF No. Yd 13 34 16 41	2 Game Avg. 217.4 151.1 144.7 133.5 Avg. 9.6 8.0 7.8 6.8 6.6 Avg. 40.7 39.4 38.3 37.5 37.4 R N S s. Avg. 9 31.1 5 26.5 2 25.8
School Miss. College North Alabama VSC Delta State Jax State Troy State Troy State UT Martin Livingston West Georgia PASSING School UT Martin West Georgia North Alabama Livingston Delta State VSC Troy State Miss. College Jax State PASSING School UT Martin Miss. College VSC West Georgia North Alabama Delta State VSC	G 10 10 10 10 10 11 11 11 11 11 11 11 11	AH. 666 658 651 687 688 662 741 760 729 ENSE Comp. 183 139 105 139 99 106 104 74 59 ENSE Comp. 87 98 101 92 127 107	262 264 280 311 317 374 389 398 Int. 14 20 7 24 12 14 11 5 3	Pct493 .465 .517 .465 .465 .5465 .5465 .5465 .548 .574 .465	Att. Avg. 3.9 4.0 4.3 4.5 4.6 4.8 5.0 5.1 5.5 Yds. 2515 1845 1667 1676 1435 1313 1297 936 899 Yds. 1175 1158 1280 1420 1382 1554	Game Avg. 262.5 264.7 280.7 311.5 315.2 317.7 340.1 354.2 361.8 Avg. 228.6 167.8 166.7 152.4 143.5 131.3 129.7 93.6 89.9 Avg. 106.8 115.8 128.0 129.0 138.2 155.4	TD 15 14 18 20 14 26 40 41 46 TD 19 11 13 7 9 8 8 10 3 TD 7 8 7 10 6 11	Player/School Leonard Williams, UTM Craig Bryant, UNA Kenny Taylor, DSU Dexter Rouhlac, MC David Gulledge, JSU S C O R I N G Player/School Fred McAfee, MC David Gulledge, JSU Ramon Allen, VSC Jack McTyre, VSC Alfred Banks, LU INTER CEPTIC Player/School Charles Wilson, UTM Ernald Scott, LU James Davis, UNA Steve Leach, TSU PUNT RETUR Player/School Nicky Edmondson, JSU Julius Pitman, TSU Dejuan Singleton, UNA Deon Searcy, VSC	6 9 10 10 10 10 10 10 10 10 10 10 10 10 10	25 TAL Att. 323 229 272 244 241 TD 16 13 3 3 0 11 PU Player Christian Steve Ranc Jason 10.6 F 10.6 F 10.6 F 10.6 F 10.7 F 8.3 F Avg. F 8.3 F	PA' INTI er/Schoo s Hilliker, Stone, W e Bailey, J h Smith, I CICK Player/Sc Alfred Bac fred McA	3 ENS h	15.7 6 E Pass 858 295 430 852 765 FG 0 0 17 0 No. 72 60 52 60 50 F	3.1 Tot Yds. 1957 1511 1444 1407 1335 Pis. 96 80 78 68 66 Yds. 2932 2366 2144 2249 1868 ETUF No. Yd. 13 34 13 34 16 41	2 Game Avg. 217.4 151.1 144.4 140.7 133.5 Avg. 9.6 8.0 7.8 6.8 6.6 Avg. 40.7 39.4 38.3 37.5 37.4 R N S S. Avg. 9 31.1 5 26.5 4 26.5
School Miss. College North Alabama VSC Delta State Jax State Troy State UT Martin Livingston West Georgia PASSING School UT Martin West Georgia North Alabama Livingston Delta State VSC Troy State Miss. College Jax State PASSING School UT Martin Miss. College VSC West Georgia North Alabama Delta State VSC LTOY State Miss. College Jax State DASSING North Alabama Delta State Jax State Jax State	G 10 10 10 10 10 11 11 11 11 11 11 298 203 299 213 194 227 129 127 D E F Att. 182 228 197 195 281 219 273	AH. 666 658 651 687 688 662 741 760 729 ENSE Comp. 183 139 105 139 99 106 104 74 59 ENSE Comp. 87 98 101 92 127 107 138	262 264 280 311 312 317 374 389 398 Int. 14 20 7 24 11 11 5 3 Int. 8 12 13 13 13 26 10 7	Pct493 .465 .517 .465 .546 .458 .430 .513 .472 .459 .505	Att. Avg. 3.9 4.0 4.3 4.5 4.6 4.8 5.0 5.1 5.5 Yds. 2515 1845 1667 1435 1313 1297 936 899 Yds. 1175 1158 1280 1420 1382 1554 1603	Game Avg. 262.5 264.7 280.7 311.5 315.2 317.7 340.1 354.2 361.8 Avg. 228.6 167.8 166.7 152.4 143.5 131.3 129.7 93.6 89.9 Avg. 106.8 115.8 128.0 129.0 138.2 155.4 160.3	TD 15 14 18 20 14 26 40 41 46 TD 19 11 13 7 9 8 8 10 3 TD 7 8 8 7 10 6 11 7	Player/School Leonard Williams, UTM Craig Bryant, UNA Kenny Taylor, DSU Dexter Rouhlac, MC David Gulledge, JSU S C O R I N G Player/School Fred McAfee, MC David Gulledge, JSU Ramon Allen, VSC Jack McTyre, VSC Alfred Banks, LU INTER CEPTIC Player/School Ncharles Wilson, UTM Ernald Scott, LU James Davis, UNA Steve Leach, TSU PUNT RETUR Player/School Nicky Edmondson, JSU Julius Pittman, TSU Dejuan Singleton, UNA Deon Searcy, VSC	6 9 10 10 10 10 10 10 10 10 10 10 10 10 10	25 TAL Att. 323 323 229 272 244 241 TD 16 13 13 13 0 11 PU Player Christian Steve Ranc Jason 13.5 4 Avg. 13.5 10.6 F 10.1 18.3	PA' INTI er/Schoo s Hilliker, Stone, We Boiley, yly Luster, n Smith, INTI CICK CICK CICK CICK CICK CICK CICK CI	3 ENS h	15.7 6 E Pass 858 295 430 852 765 FG 0 0 17 0 No. 72 60 52 60 50 F	3.1 Tot Yds. 1957 1511 1444 1407 1335 Pis. 96 80 78 68 66 Yds. 2932 2366 2144 2249 1868 ETUF No. Yd 13 34 16 41	2 Game Avg. 217.4 151.1 144.7 133.5 Avg. 9.6 8.0 7.8 6.8 6.6 Avg. 40.7 39.4 38.3 37.5 37.4 R N S s. Avg. 9 31.1 5 26.5 2 25.8
School Miss. College North Alabama VSC Delta State Jax State Troy State Troy State UT Martin Livingston West Georgia PASSING School UT Martin West Georgia North Alabama Livingston Delta State VSC Troy State Miss. College Jax State PASSING School UT Martin Miss. College VSC West Georgia North Alabama Delta State VSC	G 10 10 10 10 10 11 11 11 11 11 11 11 11	AH. 666 658 651 687 688 662 741 760 729 ENSE Comp. 183 139 105 139 99 106 104 74 59 ENSE Comp. 87 98 101 92 127 107	262 264 280 311 317 374 389 398 Int. 14 20 7 24 12 14 11 5 3	Pct493 .465 .517 .465 .465 .5465 .5465 .5465 .548 .574 .465	Att. Avg. 3.9 4.0 4.3 4.5 4.6 4.8 5.0 5.1 5.5 Yds. 2515 1845 1667 1676 1435 1313 1297 936 899 Yds. 1175 1158 1280 1420 1382 1554	Game Avg. 262.5 264.7 280.7 311.5 315.2 317.7 340.1 354.2 361.8 Avg. 228.6 167.8 166.7 152.4 143.5 131.3 129.7 93.6 89.9 Avg. 106.8 115.8 128.0 129.0 138.2 155.4	TD 15 14 18 20 14 26 40 41 46 TD 19 11 13 7 9 8 8 10 3 TD 7 8 7 10 6 11	Player/School Leonard Williams, UTM Craig Bryant, UNA Kenny Taylor, DSU Dexter Rouhlac, MC David Gulledge, JSU S C O R I N G Player/School Fred McAfee, MC David Gulledge, JSU Ramon Allen, VSC Jack McTyre, VSC Alfred Banks, LU INTER CEPTIC Player/School Ncharles Wilson, UTM Ernald Scott, LU James Davis, UNA Steve Leach, TSU PUNT RETUR Player/School Nicky Edmondson, JSU Julius Pittman, TSU Dejuan Singleton, UNA Deon Searcy, VSC	6 9 10 10 10 10 10 10 10 10 10 10 10 10 10	25 TAL Att. 323 323 229 272 244 241 TD 16 13 13 13 0 11 PU Player Christian Steve Ranc Jason 13.5 4 Avg. 13.5 10.6 F 10.1 18.3	PA' INTI er/Schoo s Hilliker, Stone, We Boiley, yly Luster, n Smith, INTI CICK CICK CICK CICK CICK CICK CICK CI	3 ENS h	15.7 6 E Pass 858 295 430 852 765 FG 0 0 17 0 No. 72 60 52 60 50 F	3.1 Tot Yds. 1957 1511 1444 1407 1335 Pis. 96 80 78 68 66 Yds. 2932 2366 2144 2249 1868 ETUF No. Yd 13 34 16 41	2 Game Avg. 217.4 151.1 144.7 133.5 Avg. 9.6 8.0 7.8 6.8 6.6 Avg. 40.7 39.4 38.3 37.5 37.4 R N S s. Avg. 9 31.1 5 26.5 2 25.8



Dr. Hugh C. Bailey, President

Valdosta State College has firmly established itself as one of the state's leading institutions of higher learning since Dr. Hugh C. Bailey became the school's sixth president on July 1, 1978.

The Berry, Ala., native firmly believes in academic excellence and athletic excellence and has added programs in both areas to further enhance the attractiveness of Valdosta State to prospective students. In his 13-year tenure, enrollment has steadily increased as Valdosta State continues to serve an ever-increasing geographical area. Dr. Bailey and his staff are currently preparing VSC for the move to university status, possibly as early as July 1992.

Dr. Bailey considers athletics to be an integral part of the total picture of Valdosta State and stays completely informed concerning developments in the entire athletic program. He promoted the initiation of a football program at VSC nine years ago and when it was overwhelmingly approved by student referendum he gave it his full support.

Dr. Bailey came to Valdosta State from Francis Marion College in Florence, S.C., where he was vice president for academic affairs and dean of the college. He went to Francis Marion from Samford University in Birmingham where he joined the faculty of the Department of History and Political Science in 1953. He was at Samford for 22 years, the last five as Dean of the College of Arts and Sciences.

He earned the A.B. degree from Samford in 1950 and his master's and Ph.D. degrees from the University of Alabama in 1951 and 1954 respectively. He is a member of numerous civic and professional organizations and has published more than 25 articles in various professional journals. He is also the author of six books.

Dr. Bailey is married to the former Ahleida Joan Seever of Mobile, Ala., and has two daughters, Debra Jane, a graduate of the University of Georgia, and Laura Joan, a senior at Florida State University.

Valdosta State College, which first opened its doors to students January 2, 1913 as the South Georgia State Normal College for young ladies, is a multipurpose unit of the University System of Georgia.

The beautiful, south Georgia college offers undergraduate degree work leading to the Associate of Applied Science, the Associate of Arts, the Bachelor of Arts in 13 major programs, the Bachelor of Science in 9 major programs, the Bachelor of Science in Criminal Justice, the Bachelor of Science in Nursing, the Bachelor of Science in Edu-

11 major programs and the Education Specialist in 9 major programs.

New baccalaureate and graduate degree programs are added from time to time to meet the needs of the population served by the college.

A special act of the Georgia Legislature established the institution of higher learning in 1906. It was not until 1911, however, that the state appropriated \$30,000 for one building and equipment. The city of Valdosta, enthused over the idea of having a college in their city, gave a campus of 60 acres and

VALDOSTA STATE COLLEGE

cation in 7 major programs, the Bachelor of Business Administration in 6 major programs, the Bachelor of Fine Arts in 4 major programs, and the Bachelor of Music in 2 major programs.

Graduate degrees offered are in English, history and mathematics, the Master of Science with majors in psychology and sociology, the Master of Business Administration, Master of Public Administration, Master of Science in Nursing, the Master of Music Education, the Master of Education in

\$50,000 in money. In 1912, the future of the institution was assured when the Legislature granted it adequate annual appropriation for maintenance.

In 1922, the school's name was changed to Georgia State Womans College and a four-year program leading to the bachelor's degree was authorized. In 1950, the Board of Regents made the college coeducational and also changed the name to Valdosta State College.



COMPOSITE SCHEDULE OF 1991 OPPONENTS

	CONTRACTOR OF THE PARTY OF THE										
Nov. 16	North Aldborna	Millersville*	Albany State	at Kentucky State	at Georgia Southern	Open	at Lane*	Open	at Delta State*	Mississippi College*	NSC
Nov. 9	Delta State	at Liberty	Savannah State	at Livingston	at Arkansas State	Jacksonville State	North Alabama*	Knoxville	at Appalachian State	NSC at	at West Georgia
Nov. 2	at Mississippi College	Savannah State*	at Tuskegee	Wofford	at Samford	at North Alabama*	at Delta State	at Mars Hill	ASC	West Georgia	Livingston*
Oct. 26	Lees-McRae	at Georgia Southern	at Alabama A&M*	Open	North Alabama	Delta State	Mississippi College*	of '	at West Georgia*	at Livingston	at Troy State
Oct. 19	West Georgia	Open	Open	North Alabama	at Western Kentucky	at Mississippi College*	DS/A	Open	Livingston*	UT Martin*	at Jacksonville State
Oct. 12	at Livingston	Samford*	at North Alabama*	at Delta State	Southern)SA	at Wofford	at Newberry	Open	Jacksonville State*	Fort Valley State*
Oct. 5	Troy State	at Arkansas State*	Clark	Mississippi College*	OS/ Ot	at West Georgia*	Livingston*	at West Virginia Tech	at Jacksonville State	Open	Newberry*
Sept. 28	Jacksonville State	Bethune- Cookman*	Morris Brown*	od VSC	at Alabama State*	at Arkansas- Monticello*	Clark*	Gardner- Webb	at Northeast Louisiana*	at North Alabama*	Delta State*
Sept. 21	Fort Valley State*	East Carolina*	o vsC	West Georgia*	Nicholls State*	Albany State*	at Jacksonville State*	Livingstone	at Henderson State*	Open	Open
Sept. 14	Central Florida*	at VSC*	at Morehouse	Alabama A&M*	West Georgia*	at Gardner- Webb	at Troy State*	at Concord	North Alabama*	at Cental Arkansas*	at Mississippi College*
Sept. 7	Open	at James Madison*	Miles	Open	Open	East Texas State	Alma*	at Catawba	Open	Henderson State*	at Cental Missouri State*
*Night Game	Valdosta State	Central Florida	Fort Valley State	Jacksonville State	Troy State	Livingston	West Georgia	Lees-McRae	Mississippi College	Delta State	North Alabama

Aug. 31: Troy State at Central Florida*; Delta State at Southern Mississippi; Central Arkansas at Mississippi College*

