

GENERAL INFORMATION

1994 BLAZER SCHEDULE

			_
February 19, Saturday	St. Leo	St. Leo	3 pm
20, Sunday	Georgia College	Valdosta	2 pm
22, Tuesday	Georgia Southwestern (2)	Americus	1:30 pm
26, Saturday	Brewton Parker (2)	Mount Vernon	2 pm
27, Sunday	Kennesaw State	Marietta	1 pm
			•
March			
1, Tuesday	Georgia Southwestern	Valdosta	3 pm
3, Thursday	Brewton Parker (2)	Valdosta	6 pm
5, Saturday	North Florida	Jacksonville	2 pm
6, Sunday	North Florida	Valdosta	2 pm
7, Monday	Emory	Valdosta	3 pm
11, Friday	Southern IllEdwardsville	Valdosta	
, ,	Southern IllEdwardsville		7 pm
12, Saturday		Valdosta	3 pm
12, Saturday	Mansfield (PA)	Valdosta	7 pm
13, Sunday	Mansfield (PA)	Valdosta	l pm
15, Tuesday	Georgia Southwestern	Valdosta	3 pm
19, Saturday	North Alabama* (2)	Valdosta	4 pm
20, Sunday	North Alabama*	Valdosta	2 pm
24, Thursday	Columbus	Columbus	6 pm
26, Saturday	Lincoln Memorial* (2)	Valdosta	4 pm
27, Sunday	Lincoln Memorial*	Valdosta	1:30 pm
28, Monday	Jacksonville State	Valdosta	7 pm
29, Tuesday	Jacksonville State	Valdosta	7 pm
April			
1, Friday	West Georgia* (2)	Carrollton	4 nm
		Carrollton	4 pm
2, Saturday 5, Tuesday	West Georgia*		1 pm
	Albany State	Valdosta	7 pm
7, Thursday	Florida A&M	Valdosta	6:30 pm
9, Saturday	North Alabama* (2)	Florence	4 pm
10, Sunday	North Alabama*	Florence	l pm
12, Tuesday	Columbus	Valdosta	6 pm
14, Thursday	Albany State (2)	Albany	4:30 pm
16, Saturday	Lincoln Memorial* (2)	Harrogate, TN	Noon
17, Sunday	Lincoln Memorial*	Harrogate, TN	l pm
21, Thursday	Florida A&M	Tallahassee	6:30 pm
23, Saturday	West Georgia* (2)	Valdosta	4 pm
24, Sunday	West Georgia*	Valdosta	2 pm
29-30,	Gulf South Conference	Site of Western	TBA
Friday-Sat.	Tournament	Division Winner	
May			
1, Sunday	Gulf South Conference	Site of Western	TBA
1, Junuay	Tournament	Division Winner	1 10/1
3 Tuesday		Milledgeville	2 nm
3, Tuesday	Georgia College St. Leo		3 pm
4, Wednesday		Valdosta Valdosta	7 pm
12, Thursday	Armstrong State		7 pm
14, Saturday	Armstrong State	Savannah	2 pm

* Gulf South Conference games ALL TIMES LOCAL

27 Home Games 22 Away Games 10 Doubleheaders

Breakdown of Games: 2 NCAA I, 38 NCAA II, 1 NCAA III, 8 NAIA

MEMO TO THE MEDIA

The working media is cordially welcomed to Billy Grant Field as

guests of the athletic department. Sports Information Director Steve Roberts can be contacted at (912) 333-5890 (office) or (912) 244-6560 (home). Other baseball contacts are Head Coach Tommy Thomas and top assistant Pete Meyer. The office number is 333-5890, and both can be reached in the mornings. Home numbers are 245-0303 (Thomas) and 244-5952.

The 1994 Blazers will, as many teams, have as their ultimate goal a berth in the Division II World Series, which will be held at Paterson Field in Montgomery, Ala. The Blazers won the 1979 national championship and have made six other




Steve Roberts

appearances in the national tournament. Valdosta State will be the host school for this year's national tourney, but that does not give the Blazers an automatic bid. Information on this year's team, the coaches and statistics and records can be found in this yearbook.


RADIO – Valdosta State has a booth reserved in the press box for the official broadcast team of the opponent for each game. Permission and credentials should be obtained in advance from Steve Roberts. Gulf South Conference opponents are provided the phone line at no charge. Others are charged a \$50 fee. The visiting radio number will be given on request.


PRESS BOX PHONE NUMBER – The phone number at Billy Grant Field is 245-3864.


PHOTO CREDITS – Special thanks goes to Bill Malone, graphics artist at Colson Printing Company and a Valdosta State alumnus, who took the cover photo, and to free lance photographers Ken Klanicki and Tammy Driggers for the photos appearing in the 1994 yearbook.



1994 BLAZER BASEBALL







GENERAL INFORMATION

	
Name	Valdosta State University
Location	Valdosta, Georgia
Founded	1906
Enrollment	8750
President	Dr. Hugh C. Bailey
Colors	Red and Black
Nickname	Blazers
Home Facility	Billy Grant Field (1000)
Conference	Gulf South
National Affiliation	NCAA, Division II
1992 Record	30-20 overall, 12-6 GSC

ATHLETIC STAFF

Athletic Director	Herb Reinhard
Secretary	Debbie Bennett
Faculty Athletic Representative	Bobby Tucker
Sports Information Director	Steve Roberts
Graduate Assistant SID	Rod Warren
Trainer	Jim Madaleno
Equipment Manager	Larry Lampert

BASEBALL STAFF

Head Coach	Tommy Thomas
Assistant Coach	Pete Meyer
Graduate Assistant	Don Norris
Student Trainer	Scott Trulock, LaJean Alewine
Student Manager	Johnny Gordon
Scorekeeper	Amie McSwain
Scoreboard Operator	Tammy Driggers
Public Address	Bill Postel, Greg McIlvain, Rod Warren





242-3464 1-800-578-7878

1330 St. Augustine Road

Exit 5 / I-75


COACHING STAFF

TOMMY THOMAS HEAD COACH

Entering his 27th season as the outstanding head coach of Valdosta State's Blazer baseball team, Tommy Thomas has enjoyed success gained by very few. In 26 seasons, Thomas-led teams have compiled an overall record of 878-490, a .642 winning percentage. He became only the second NCAA Division II coach to win 800 games in 1991, and his 878 wins are the most among active Division II coaches.

Nineteen of his 26 teams have reached post-season play, and seven teams have made it to the national tournament with the 1979 team winning the national championship. As a result, Thomas has been the recipient of numerous individual awards and honors. Following the national title year, he was named National Coach of the Year for NCAA Division II by the American Baseball Coaches Association. On six occasions he has been named regional coach of the year, once in the NAIA Area V (1969) and five times in the NCAA South Atlantic region (1974, 1977, 1979, 1983 and 1985).

The 53-year-old Valdosta native received the BS degree from Valdosta State, where he was a four-year letterman in baseball from 1959-62, ending his career with a .316 batting average. Thomas, who is single, earned the MST degree from Georgia Southern in 1967.



Thomas Milestones

First Win: 7-6 vs. David Lipscomb, '68 First Loss: 5-2 vs. David Lipscomb, '68 50th Win: 7-0 vs. Shorter, '70

50th Loss: 5-3 vs. Jacksonville, '71 100th Win: 14-2 vs. Florida State, '72 100th Loss: 11-3 vs. Florida, '75

150th Win: 2-1 vs. Columbus, '73 150th Loss: 16-8 vs. West Georgia, '77

200th Win: 15-3 vs. Eckerd, '74 200th Loss: 3-0 vs. Louisville, '81 250th Win: 3-1 vs. Erskine, '76

250th Loss: 11-3 vs. Jacksonville St., '83

300th Win: 13-5 vs. Augusta, '77 300th Loss: 10-6 vs. Tampa, '86

350th Win: 11-9 vs. Eastern Illinois, '78 350th Loss; 4-3 vs. Armstrong State, '88 400th Win: 1-0 vs. Rose-Hulman, '80 400th Loss: 10-6 vs. Tampa, '90

400th Loss: 10-6 vs. Tampa, '90 450th Win: 13-4 vs. Charleston, '81 450th Loss: 7-4 vs. Flagler, '92 500th Win: 7-2 vs. Ill. Benedictine, '82

550th Win: 11-5 vs. Augusta, '83

600th Win: 8-7 vs. Ga. Southwestern, '84

650th Win: 12-6 vs. Mercer, '85 700th Win: 5-2 vs. Georgia College, '87 750th Win: 12-11 vs. Armstrong State, '88 800th Win: 7-0 vs. Kennesaw State, '91 850th Win: 5-2 vs. Augusta, '93

DIVISION II'S WINNINGEST COACHES

1.	Tommy Thomas, Valdosta State	878
2.	Frank Viera, New Haven	802
3.	Rudy Abbott, Jacksonville State	763
4.	Gary Grob, Winona State	728
5.	Jack Rose, Denver	728
6.	Jack Smitheran, UC Riverside	727
7.	Bill Aker, Northern Kentucky	629
8.	Irish O'Reilly, Lewis	623
9.	Phil Swimley, UC Davis	623
0	Ine Roberts Armstrong State	615



Hundreds of MVPs Awarded Daily.


{Call 1-800-GA-LUCKY for the nearest Lottery Retailer.}







1609 N. Ashley Street 1303 St. Augustine Road




COACHING STAFF

PETE MEYER ASSISTANT COACH

Pete Meyer, who was Thomas's graduate assistant for two seasons while working on his master of education degree, always hoped he could again be a part of the Blazer baseball program. His wish came true last summer when former assistant Bart Shuman stepped down, opening the door for the energetic Meyer to return to Valdosta State.

Meyer, a native of Greencastle, Ind., and the son of DePauw University baseball coach Ed Meyer, spent the last three years as head baseball coach at Óglethorpe University in Atlanta. He went to Oglethorpe to help reinstate a baseball program which had been dormant for 15 years and compiled a two-year record of 39-30, including a perfect 16-0 conference record.



His two teams won the eastern division of the Southern Collegiate Athletic Conference, and he coached 10 allconference players, three all-region players, two academic allsouth players and one pitcher of the year in the SCAC.


Meyer was a four-sport athlete at Greencastle High School, earning 10 varsity letters. He was an all-conference prep baseball player and continued his baseball career at College of Wooster where he was a four-year letterman and three-time all-conference selection. Three of the teams (1985-87) participated in the NCAA Division III national playoffs.

Meyer is married, and he and his wife Cindy, a certified public accountant, have two children, Mitch, 3 1/2, and Megan, 2.

DON NORRIS GRADUATE ASSISTANT

Don Norris begins his second season as the Blazers' graduate assistant coach. The Lakeland, Fla., native was a standout in baseball at Kathleen High School where he lettered for three years, winning rookie of the year honors, golden glove and most valuable players awards and being named first team all area following his senior season.

Norris continued his baseball career at Polk Community College where he was a two-year letterman at shortstop, then at the University of Georgia where he lettered two years at third base. He was a member of the Diamond 'Dogs which claimed the Division I national championship



in 1990. While at Georgia he was a coach for the Athens American Legion team which won the state title in 1991 and was runnerup in 1992. Last summer he coached in the Cape Cod League in Massachusetts.

Norris, 24, is working toward a master's degree in physical education. He is single.

SUPPORT STAFF



Tammy **Driggers**



Amie McSwain



Kendra



Scott Trulock



LaJean **Alewine**



Bill **Postel**

Fielder's choice.

What a hit. WD Brand beef from

Winn-Dixie. Always U.S. Choice and aged

for tenderness and flavor. And the WD Brand is your guarantee that the beef has been given our special 1/8-inch trim.

delicious meal. When you start with WD Brand beef, you know you've made the right choice.

The Beef People

the plate and enjoy a

So step up to



Follow the Blazers in the Sports Pages of

The Haldosta Daily Times

To Subscribe, Call 244-1880



BACKS THE BLAZERS!

SUWANNEE -Swifty

Designed with Your Convenience in Mind





Parts Delivered Quickly!
See Store for Details.

OVER 50,000 PARTS AND ACCESSORIES FOR DOMESTIC AND IMPORT CARS, VANS AND LIGHT TRUCKS

- · Open 363 Days a Year 7 Days a Week
- Over 60 Years of Preferred Customer Service
- Complete Line of Batteries for Domestic & Import Cars, Vans and Light Trucks

WE RECYCLE USED
AUTOMOTIVE
BATTERIES AND
MOTOR OIL
TO PROTECT THE
ENVIRONMENT

VALDOSTA, GA / 2145 N. ASHLEY / 247-5585

GOCK BLAZERS!


1994 SCOUTING REPORT

Chastain is the only lefthander on the staff and will be used primarily in short relief.

CATCHING

Thomas expects the all-important receiver position to be stronger because he believes it to be more talent-laden. Senior Scott Utech played the second half of 1993 and was the co-leader in hitting with a .306 average. He will share time behind the plate with JC transfer Shannon Jernigan who hit .300 at Lake City CC.

"Catching should be a real strength of this year's team," Thomas said. "Utech and Jernigan handle pitchers well, both can throw, both can hit and both have leadership qualities. I feel good about this part of our team."




INFIELD

The three returning starters and most of last year's depth are back, and Thomas expects marked improvement, especially from the keystone combination of shortstop Will Smith and second baseman Brian Garber. "We made too many errors and didn't turn nearly enough double plays up the middle last year, but I expect Smith and Garber as seniors to have excellent years."

Smith, who missed the fall recovering from knee surgery, hit a solid .299 last year, and Garber hit .257.

Junior Billy Lillis, who shared time at first base and shared the batting title in 1993 with a .306 mark, was the most impressive hitter in the fall and nailed down the starting job. The other hitting highlight in



the fall was JC transfer Gene Swift, who hit .341 at Santa Fe CC last season. Swift will open at third base if he recovers from a broken finger in time to answer the opening bell.

The infield bench is a strength with the return of senior Barry Roberson (.229) at first, and utility players Warren Sumner (.250) and Jay Folds (.059). Walkon Tony Roy is a defensive specialist, especially at third base, and JC transfer Scott Culp, who hit an impressive .367 at Abraham Baldwin last year, can play first but will usually be found in the designated hitter spot.

OUTFIELD

Two of last year's starters were drafted and the third graduated, which sent the coaching staff scrambling for replacements. Thomas thinks this year's group can be just as solid but was disappointed in the plate production in the fall. The starting outfield will likely consist of a trio of JC recruits headed by rightfielder Neill James, who hit .368 while playing first base at Indian River last year. Centerfielder Mike Ward led the Florida Junior College circuit in stolen bases with 67 in 1993, and leftfielder Mickey Weldon, who hit a solid .400 in the fall, played at nearby South Georgia JC last year.

Depth will be provided by returnees Keith Boggs (.167), Rob Lanier, a transfer from South Georgia, and Steve Norris, who sat out last season. That trio can play any of the outfield positions.

1994 SCOUTING REPORT


THE OUTLOOK


Valdosta State baseball, which has returned to respectability the last two seasons by posting winning records and advancing to post-season play, should continue that recent tradition in 1994 on the strength of a solid nucleus of returning players coupled with perhaps the best recruiting class in recent memory.

Head Coach Tommy Thomas, the winningest active Division II baseball coach in the country with 878 victories in 26 seasons, expects his 27th edition to be a serious contender for the league championship. The Blazers will compete in the Eastern Division of a revamped conference alignment along with West Georgia, Lincoln Memorial and North Alabama.

Collegiate Baseball agrees, ranking the Blazers ninth in its pre-season Top 30 poll. The only other league schools in the ranking are North Alabama (12) and Delta State (22).

"Despite a somewhat alarming lack of hitting in the fall, I'm still optimistic that this group has championship qualities," Thomas said. "Hopefully, our pitching, which was also a bit inconsistent in the fall, was responsible for the silent bats, and





when we line up against other pitching we'll be all right.

"Going into the season, I will predict that we will be a competitive team which could make a run at the conference championship. I like the direction and determination this club displayed in the fall, and that is due in part to the leadership of Coach (Pete) Meyer." (Thomas's top assistant).

Thomas knows it will take a solid total package to compete against the powers of the South, South Atlantic and South Central regions which dot the 1994 schedule. Valdosta State is again situated in the South Central, which houses all the Gulf South Conference schools. VSU and the three other Eastern Division members will play home-and-home doubleheaders in the regular season with the top two teams advancing to a four-team double elimination league tournament at the site of the Western Division winner.

"Of course the first goal is to finish at least second in the East, then hopefully go on from there," Thomas said. "We have a lot of work to do in every area, and we need some people to play up to what we think is their potential."

PITCHING

Bryan Shover, the anchor of the 1994 staff, is one of the top returning pitchers in Division II on the strength of a 12-3, 1.67 ERA performance last season which earned the junior righthander first team all-America honors. Shover was the picture of consistency last year, completing 10 of 13 starts, allowing only 77 hits in 102-plus innings while striking out a school record 112. He gives Thomas perhaps the best No. 1 starter in the country, but he can't pitch everyday.

The rest of the staff could be very good, or it could be average. Top recruit Dwayne Cushman was 7-1 at Indian River CC and was impressive in the fall, nailing down the No. 2 starting job. The Nos. 3-5 jobs are up for grabs with a quintet of returnees who struggled at times last season expected to battle for spots in the rotation. The group includes senior Matt Seymour (2-3, 6.13), juniors Paul Senkbeil (0-1, 3.57) and Josh McGee (1-1, 6.75) and sophomores Mike Hall (1-2, 6.65) and Scott MacRae (0-2, 7.20). All are righthanders.

The remainder of the staff will have newcomers David Francis, a walkon from Pasco Hernando CC, and Ryan Thrailkill, a walkon from DeKalb CC, and Joe Chastain, a senior who sat out last season.



Mister J's Family Steak House Good Luck Blazers

1139 N. St. Augustine Road • (912) 247-2608

South Georgia Travel, Inc.

1300 Baytree Road – Valdosta 912-244-2324 1-800-248-2324

Member – American Society of Travel Agents
American Express
Travel Service Representative

The Jolly Inn Motel

I - 75 & GA 94 (Exit 5) Valdosta

A MODERN MOTEL WITH ECONOMICAL RATES

POOL - PHONE - T.V.

Call Collect For Reservations

(912) 244-9500





GO BLAZERS!

The Park Avenue Bank wishes the "Blazers" a successful season. Like us, you have the winning spirit to go all the way!

The Park Avenue Bank

We've got the Hometown Spirit ... nothing else comes near it.

Downtown 242-1993

Francis Lake 559-7056

Main Office – Five Points 242-7758

Member FDIC



Office: 309 S. Lee Street Gift Shop: 403 Hill Avenue Valdosta, Georgia 31603-5366

Best Wishes



First Union National Bank of Georgia

Branch Offices Statewide
© 1990 First Union Corporation

Member FDIC



281 NEWLY RENOVATED ROOMS **INCLUDING EXECUTIVE CLUB ROOMS** 2 POOLS YMCA PRIVILEGES DOG KENNELS LAUNDRY FACILITIES **GAMEROOM BANQUET / MEETING FACILITIES FAX ACCESS 4 SUITES INCLUDING** BRIDAL, EXECUTIVE & FAMILY SUITES RESTAURANT / LOUNGE & MUCH, MUCH MORE!

STAY WITH SOMEONE YOU KNOW...

Business or pleasure, there is only one place to be ... The Holiday Inn of Valdosta. The staff is ready and waiting to serve you. Whether you stop by for lunch, dinner, or to stay the weekend, The Holiday Inn will treat you like royalty ... so stay with someone you know.

Holiday Inn

1309 St. Augustine Road Valdosta, Georgia 31601 912-242-3881

I - 75 at Exit 5

1994 ROSTER

ПОП	ne Address and Phone	Bats / Throws	Birthday	Height	Weight	Class	Hometown and High School
PITO	CHERS						
33	Joe Chastain 6967 Delisle Drive, Jacksonville	L-L , FL 32244 (904) 7	3-23-71 72-1415	6-4	200	Senior	Jacksonville, FL (Forrest)
13	Dwayne Cushman P.O. Box 1073, Pt. Salerno, FL	R-R	11-27-71	5-11	175	Junior	Pt. Salerno, FL (South Fork)
41	David Francis P.O. Box 10551, Tallahassee, F	R-R	8-7-73	6-3	225	Junior	Tallahassee, FL (Leon)
25	Mike Hall Rte. 7, Box 549, Tifton, GA 31	R-R	9-12-73	6-1	200	Sophomore	Tifton, GA (Tift County)
30	Scott MacRae 2792 Brookcliff Landing, Marie	R-R	8-13-74	6-3	205	Sophomore	Marietta, GA (Walton)
35	Josh McGee Rte. 1, Box 346-1, Lincolnton,	R-R	1-8-73	6-0	165	Junior	Lincolnton, GA (Lincoln County)
16	Paul Senkbeil 2319 Gail Avenue, Albany, GA	R-R	8-8-72	6-0	170	Junior	Albany, GA (Westover)
26	Matt Seymour 6527 Old Shell Road, No. 53, I	R-R	12-18-71	6-5 02	240	Senior	Mobile, AL (Baker)
37	Bryan Shover 4808 White Oak Path, Stone M	R-R	9-9-72	6-1	200	Junior	Stone Mountain, GA (Redan)
27	Ryan Thrailkill 3142 Boxwood Drive, Atlanta,	R-R	4-17-73	6-4	210	Junior	Atlanta, GA (Henderson)
CAT 5	CHERS Shannon Jernigan P.O. Box 592, Live Oak, FL 32	R-R .060 (904) 362-451	2-7-73	6-0	185	Junior	Live Oak, FL (Suwannee)
21	Scott Utech 1111 Lakewood Lane, Wisconsi	L-R	9-3-71	6-1 2007	195	Senior	Wisconsin Rapids, WI (Lincoln)
INF	ELDERS						
	Scott Culp 619 Blackshear Street, Thomass	L-R tille GA 31792 (91)	3-21-73 2) 226-0584	6-l	180	Junior	Thomasville, GA (Thomasville)
1	Jay Folds 4598 Homestead Drive, Acworn	R-R	2-24-73	5-10	160	Junior	Acworth, GA (South Cobb)
12	Brian Garber 1317 Elwell Drive, Tallahassee,	L-R	8-25-72	5-10	165	Junior	Tallahassee, FL (Leon)
44	Billy Lillis 2112 Hoover St., Albany, GA 3	R-R	4-4-73	6-2	220	Sophomore	Albany, GA (Albany)
29	Barry Roberson Quitman, GA 31643 (912) 24:	R-R	6-17-71	6-1	210	Senior	Live Oak, FL (Suwannee)
19	Tony Roy 3386 Rollingbrook Way, Dulut	R-R	10-20-73 476-8638	5-10	170	Sophomore	Duluth, GA (Duluth)
7	Will Smith P.O. Box 144, Sparks, GA 3164	R-R	5-31-72	5-8	160	Junior	Sparks, GA (Cook)
4	Warren Sumner Rte. 4, Box 1360, Fitzgerald, G	R-R	6-15-73 -7289	6-0	165	Junior	Fitzgerald, GA (Irwin County)
9	Gene Swift P.O. Box 2181, Silver Springs,	R-R	2-28-73	5-10	205	Junior	Silver Springs, FL (Vanguard)
OU.	IFIELDERS						
23	Keith Boggs 2332 Clay Road, Austell, GA 30	R-R 0001 (404) 991-034	3-7-73 48	6-1	174	Junior	Austell, GA (South Cobb)
24	Neill James 633 Lemonwood Court, Altam	S-R	6-18-73	6-3 2-1977	218	Junior	Altamonte Springs, FL (Lake Mary)
49	Rob Lanier 333 Fox Ridge Road, Douglas,	R-R	9-1-72	6-1	195	Junior	Douglas, GA (Coffee)
39	Steve Norris 5014 Wellington Drive, Macon	R-R	9-19-71	5-9	160	Junior	Macon, GA (Tattnall Square)
22	Mike Ward 537 South Highland Avenue, W	R-R	6-20-72	5-10 56-7265	180	Junior	Winter Garden, FL (West Orange)
	Mickey Weldon	R-R	11-25-72	6-0	180	Junior	Omega, GA (Tift County)

1994 ALPHABETICAL ROSTER

No.	Name	Pos	Class	B/T	Ht	Wt	Hometown
23	Keith Boggs	CF	Junior	R/R	6-1	174	Austell, GA
54	Joe Chastain Scott Culp Dwayne Cushman	DH-1B	Junior	L/R	6-1	180	Thomasville, GA
	Jay Folds David Francis						
12 25	Brian Garber Mike Hall	2B P	Senior Sophomore	L/R R/R	5-10 6-1	165	Tallahassee, FL Tifton, GA
	Neill James Shannon Jernigan						
	Rob Lanier Billy Lillis						
	Scott MacRae Josh McGee						
39	Steve Norris	OF	Junior	R/R	5-9	165	Macon, GA
29 19	Barry Roberson	1B IF	Senior Sophomore	R/R R/R	6-1 5-10	210 170	Live Oak, FL Duluth, GA
26 37 4	Paul SenkbeilMatt SeymourBryan ShoverWill SmithWarren SumnerGene Swift	P	Senior Junior Senior Junior	R/R R/R R/R R/R	6-5	240	Mobile, ALStone Mountain, GASparks, GAFitzgerald, GA
27	Ryan Thrailkill	P	Junior	R/R	6-4	210	Atlanta, GA
21	Scott Utech	C-1B	Senior	L/R	6-1	195	Wisconsin Rapids, WI
	Mike Ward Mickey Weldon						

1994 NUMERICAL ROSTER

No.	Name Pos.	No.	Name Pos.
1	Jay FoldsIF	26	Matt SeymourP
4	Jay Folds IF Warren Sumner IF	27	Ryan ThrailkillP
5	Shannon JerniganC	29	Barry Roberson1B
7	Will SmithSS		•
9	Gene Swift3B	30	Scott MacRae P
		33	Joe ChastainP
12	Brian Garber2B	35	Josh McGeeP
13	Dwayne CushmanP	37	Bryan ShoverP
16	Paul SenkbeilP	39	Steve NorrisOF
17	Mike HallP		
19	Tony RoyOF	41	David Francis P
		43	Mickey WeldonLF
21	Scott UtechC	44	Billy Lillis1B
22	Mike WardCF	49	Rob LanierOF
23	Keith BoggsCF		
24	Neill James	54	Scott CulpDH

Compliments of



CITIZENS COMMUNITY BANK

A FULL SERVICE BANK
"Dedicated to Community Service"
MEMBER F.D.I.C.

OFFICE LOCATIONS: VALDOSTA, GA 242-2225 HAHIRA, GA 794-2111 or 244-5606 MORVEN, GA 775-2441 Like a good neighbor, State Farm is there.

Bryant Martin and Bill Parker

Agents
Bus. (912) 242-0855
Paul Cribbs
247-7127

Rolen Dobson 247-7007

247-7007

STATE FARM INSURANCE COMPANIES

HOME OFFICES: BLOOMINGTON, ILLINOIS



HARRY B. ANDERSON

WESTERN AUTO

Bicycle Headquarters



204 EAST CENTRAL AVENUE TELEPHONE 242-5945

Good Home Cooking!

Bynum's Diner

2175 N. Ashley Valdosta

247-6263

JOE CHASTAIN

Pitcher • 6 - 4 200 • Sr. Jacksonville, FL

33



Sat out last season recovering from an arm injury. Worked 19 innings in 1992, striking out 17 but walking 9...Only lefthander on '94 staff which makes him a valuable commodity out of the bullpen.. Will be used in long and short relief...Has a variety of off-speed pitches which are especially effective against power hitters...Velocity is probably slower than hitters think.

Birthday: March 23, 1971

Major: Secondary Education

Chastain At Valdosta State


G GS CG IP H R ER BB K W-L ERA S WP HB

8 2 1 19.1 18 21 10 9 17 1-1 4.66 0 0 4

DAVID FRANCIS

Pitcher • 6 - 3 225 • Jr. Tallahassee, FL

41



Walkon from Pasco Hernando CC...A pleasant surprise in the fall demonstrating solid ability...Most effective pitch is a very good slider but control is a problem ...Going into the season he will be used in relief where he could be a definite asset...Once again, control is the key to success ...Right-handed.


Birthday: August 7, 1973

Major: Communication Arts

DWAYNE CUSHMAN

Pitcher • 5 - 11 175 • Jr. Port Salerno, FL

13



No. 1 pitching recruit from Indian River CC where he was 7-1 in '93...Did not disappoint in the fall and was very effective...Top pitcher on staff when velocity and variety of pitches are considered...A very solid No. 2 starter behind all-America Bryan Shover...A definite key to the success of the '94 Blazers.


Birthday: November 27, 1971

Major: Physical Education

MIKE

Pitcher • 6 - 1 200 • Soph. Tifton, GA

25



Top recruit in '93 who started strong but was ineffective down the stretch in his rookie season...Being counted on to be a part of the starting rotation, either at No. 3 or No. 4...Will definitely be a major part of the pitching equation in '94...Coaching staff looking for more consistency, more solid outings...Right-handed.

Birthday: September 12, 1973

Major: Physical Education

Hall At Valdosta State

G GS CG IP H R ER BB K W-L ERA S WP HB

8 2 0 23 34 21 17 18 21 1-2 6.65 1 5 1

Office Phone 242-4053

LM HYDRAULICS

706 N. Forrest Street – P. O. Box 846 Valdosta, GA 31603

FLUID POWER COMPONENTS

COMPLETE SERVICE FACILITY

Good Luck Blazers

Valdosta – Lowndes County Chamber of Commerce






VALDOSTA - JACKSONVILLE - ST. AUGUSTINE

SERVING BUSINESS AND INDUSTRY

100 Avenue B Valdosta

912-247-6420

We deliver



1-800-344-0542 – GA 912-242-8274 – VALDOSTA

Good Luck, Blazers!



We Do Chicken Right.

After the game, visit the Colonel and try our New Improved Extra Tasty Crispy® Chicken.


BARREL • SNACK • BOX • BUCKET

VALDOSTA • NASHVILLE • WAYCROSS

SCOTT MacRAE

Pitcher • 6 - 3 205 • Soph. Marietta, GA

30



Another second year pitcher who had an up and down season a year ago...Also vying for the No. 3 job in the starting rotation...Has a variety of pitches but control has been a problem...Walked 21 in 30 innings of work last season...Experience gained last year should help as he becomes a bigger part of the pitching staff...Right-handed.

Birthday: August 13, 1974

Major: Business Management

MacRae At Valdosta State


G GS CG IP H R ER BB K W-L ERA S WP HB

13 1 0 30 31 26 24 21 20 0-2 7.20 2 5 3

PAUL SENKBEIL

Pitcher • 6 - 0 170 • Jr. Albany, GA

16



Saw limited action on the hill a year ago and showed signs of being a productive pitcher...Among the hardest throwers on the staff and has a good enough breaking ball, but that same word – consistency – is the key to how much he will be used. If he's right, he could climb as high as No. 3 on the staff. Right-handed.

Birthday: August 8, 1972

Major: Criminal Justice

Senkbeil At Valdosta State


G GS CG IP H R ER BB K W-L ERA S WP HB

10 1 0 17.2 15 11 7 15 14 0-1 3.57 0 2 1

JOSH McGEE

Pitcher • 6 - 0 165 • Jr. Lincolnton, GA

35



Now a veteran following two mediocre seasons...Has the best variety of breaking pitches on the staff, but controlling them is another story ...If he gets it together, he can beat any team on the schedule...Pitching staff's rating would go up dramatically if McGee matures into a front-line starter in '94...Right-handed.

Birthday: January 8, 1973

Major: Business Marketing


McGee At Valdosta State

G GS CG IP H R ER BB K W-L ERA S WP HB
14 3 0 33 42 25 22 21 31 2-1 6.00 0 3 2

MATT SEYMOUR

Pitcher • 6 - 5 240 • Sr. Mobile, AL

26



Major: Education

Returns for his senior season with tremendous work habits....Size makes him an imposing figure on the hill...Hard thrower who suffers the same malady as much of the staff, a lack of consistency...Has worked extremely hard in the off-season to become a better pitcher...Will have a shot to become a permanent member of the starting rotation...Right-handed.

Birthday: December 18, 1971

Seymour At Valdosta State

G GS CG IP H R ER BB K W-L ERA S WP HB
10 6 1 39.2 41 32 27 24 30 2-3 6.13 0 6 1

BRYAN SHOVER

Pitcher • 6 - 1 200 • Jr.. Stone Mountain, GA

37



Coaching staff afraid a repeat of his 1993 performance, which earned him first team all-America honors with a 12-3 record and 1.67 ERA, is impossible...But numbers close to those will still be good enough for Shover to be the ace of the '94 staff...Tremendous control of a slider which was responsible for a school record 112 strikeouts in 102 innings...When he's on the hill, Blazers have a good shot at a "W"...Right-handed.

Birthday: September 9, 1972

Major: Physical Education

Shover At Valdosta State


G GS CG IP H R ER BB K W-L ERA S WP HB

31 19 10 155.2 128 54 36 39 162 15-7 2.08 1 3 4

SHANNON JERNIGAN

Catcher • 6 - 0 185 • Jr. Live Oak, FL

5



Transfer from Lake City CC where he hit .300 last season...Outstanding addition to Blazer roster because of his work ethic and defensive tools behind the plate...Hit in spurts in the fall but has not been a consistent hitter throughout his career...Will share catching duties when the season begins...Bats and throws right-handed.


Birthday: February 7, 1973

Major: Physical Education

RYAN THRAILKILL

Pitcher • 6 - 4 210 • Jr. Atlanta, GA

27



Walkon from DeKalb JC...Has a great arm but very little control of it ...Earned the nickname "The Thrill" in the fall for obvious reasons...But coaches like his "stuff" and he made the team on that basis...If he masters his control problems, he has the potential to make a positive contribution to the '94 staff...Right-handed.


Birthday: April 17, 1973

Major: Criminal Justice

SCOTT UTECH

Catcher • 6 - 1 195 • Sr. Wisconsin Rapids, WI

43



Transfer from Wisconsin by way of Central Florida who won an eligibility appeal after the '93 season began ...Shared top hitter honors at .306 but had only 49 at bats ... Solid receiver with a strong arm, throwing out 5 of 14 base stealers in '93...Elected one of the team captains by his peers ...Will start behind the plate...Bats left-handed, throws right-handed.

Birthday: September 3, 1971

Major: Business Marketing


Utech At Valdosta State

G AB R H RBI AVG 2B 3B HR SB-A BB K PO A E AVG 28 49 7 15 7 .306 3 0 0 0-0 8 10 70 10 0 1.000

BILLY LILLIS

First Base • 6 - 2 220 • Jr.. Albany, GA





Shared the first base job a year ago and led team in hitting...Was by far the most impressive hitter in the fall, crushing the ball at a .600-plus clip...Lack of agility hurts him defensively from a range standpoint...Outstanding hitting will have him in the lineup every day either at first or as the DH...Really enjoys the game and has leadership ability...Bats and throws right-handed.

Birthday: April 4, 1973

Major: Communication Arts

Lillis At Valdosta State

G AB R H RBI AVG 2B 3B HR SB-A BB SO PO A E AVG 39 79 6 22 15 .278 4 0 2 3-4 16 36 162 14 3 .983

JAY FOLDS

Infielder • 5 - 10 160 • Jr. Acworth, GA



Walkon returnee who played sparingly at second base last season...Solid defensively and added strength has helped him at the plate although his bat remains suspect...Could see more playing time in '94 as a backup at second, short and third...Played for VSU assistant coach Pete Meyer at Oglethorpe in 1992...Bats and throws right-handed.

Birthday: February 24, 1973

Major: Business Marketing

7 3 17 21 3 .927

Folds At Valdosta State

G AB R H RBI AVG 2B 3B HR SB-A BB K PO A E AVG

0


1-1

.059 1

SCOTT CULP

DH-First Base • 6 - 1 180 • Jr. Thomasville, GA





Transfer from Abraham Baldwin where he hit .367 for the Stallions...Recruited to bolster the Blazer offense primarily from the designated hitter spot but did not have a good fall with the bat...Very aggressive hitter who was successful against quality junior college pitching last season...Expected to be a major offensive threat despite slump in the fall...Bats left-handed, throws right-handed.

Birthday: March 21, 1973


Major: Liberal Arts and Sciences

BRIAN GARBER

23 17 2 1 0

Second Base • 5 - 10 165 • Sr. Tallahassee, FL

12



Returning starter at second base who turned in solid numbers in 1993 and further cemented his hold on the keystone job with an excellent fall with the bat...Not flashy but very steady defensively...Elected a team captain because of leadership ability...A veteran who is expected to help take the Blazers to the next level...Bats left-handed, throws right-handed.

Birthday: August 25, 1972

Major: Criminal Justice

Garber At Valdosta State

G AB R H RBI AVG 2B 3B HR SB-A BB K PO A E AVG 48 144 19 37 16 .257 4 2 1 2-3 25 14 80 96 11 .941



Funeral Homes • Cemetery • Monuments

Good Luck, VSU Blazers

JC Penney

Valdosta Mall

Store 912-244-4150

Catalog 1-800-222-6161 Salon 244-1354

AUTO HOME LIFE
Our Most Important Policy Is Trust



TATUM INSURANCE AGENCY

P. O. Box 1845 • 106 Webster Street Valdosta, Georgia 31601

(912) 244-0222





3316 North Valdosta Road

Valdosta, Georgia 31601 Phone (912) 247-2455



Blanton & Griffin INSURANCE AGENCY

908 N. Patterson St. – P. O. Box 1689 Valdosta, Georgia 31603 Telephone 247-6500

WARREN SUMNER

Infielder • 6 - 0 165 • Jr. Fitzgerald, GA





Walkon who played sparingly last season but showed dramatic improvement defensively in the fall, starting at short in Smith's absence...That performance raised his stock, but hitting remains a liability...At the least, he will add quality depth at short and third and should see much more playing time...Bats and throws right-handed.

Birthday: June 15, 1973

Major: Business Marketing

Sumner At Valdosta State

G AB R H RBI AVG 2B 3B HR SB-A BB K PO A E AVG

18 12 7 3 5 .250 1 0 1 0-1 5 4 3 7 1 .909

TONY ROY

Infielder • 5 - 10 170 • Soph. Duluth, GA

19



Walkon who was redshirted in 1993 and made the team in the fall primarily because of his defensive skills...Moved from second to third where he showed outstanding instincts and agility at the "hot corner"...His bat, like many others, was inconsistent in the fall...Ticketed for reserve duty, primarily at third base...Bats and throws right-handed.


Birthday: October 10, 1973

Major: Business Administration

BARRY ROBERSON

First Base • 6 - 1 210 • Sr. Live Oak, FL

29



Platooned at first base last season and while he didn't hit for average he did have some big hits in some big games...Was anemic with the bat in the fall and will likely begin the season in a backup role at first, catcher and DH...Has outstanding strength and surprising speed for a man his size...Streak hitter who will find himself in the lineup if he can get hot...Bats and throws right-handed.

Birthday: June 17, 1971

Major: Business Marketing

Roberson At Valdosta State

G AB R H RBI AVG 2B 3B HR SB-A BB K PO A E AVG 82 175 46 44 40 .251 11 0 8 12-15 41 44 261 19 9 .969

WILL SMITH

Shortstop • 5 - 8 160 • Sr. Sparks, GA

7



Returning starter at shortstop who missed fall work rehabilitating a knee injury which required surgery...Hit a solid .299 and stole 12 bases last season but was disappointing defensively, making 23 errors, most on bad throws...Coaching staff is counting on a big defensive improvement and similar offensive numbers...Expected to be used in the leadoff position in the batting order...Bats and throws right-handed.

Birthday: May 31, 1972 Major: Physical Education


Smith At Valdosta State

G AB R H RBI AVG 2B 3B HR SB-A BB K PO A E AVG 49 144 35 43 16 .299 5 1 2 12-15 24 20 58 116 23 .883

GENE SWIFT

Third Base • 5 - 10 205 • Jr. Silver Springs, FL





Transfer from Santa Fe CC where he hit .341 in '93...Recruited to replace Vinny Birrittieri at third base and was impressive in the fall, especially with the bat where he was one of the team's most consistent hitters...Not flashy but gets the job done defensively at third base...Will bat in the middle of the lineup and is being counted on for big production offensively...Bats and throws right-handed.

Birthday: February 28, 1973

Major: Business Administration

KEITH BOGGS

Outfield • 6 - 1 174 • Jr. Austell, GA

23



Showed marked improvement in the fall, especially defensively in the outfield where he uses his outstanding speed to good advantage...Hitting remains suspect but platoon situation in the outfield will give him the opportunity to produce offensively...Excellent baserunner which would add needed speed to the lineup...Bats and throws right-handed.

Birthday: March 7, 1973

Major: Business Marketing


Boggs At Valdosta State

G AB R H RBI AVG 2B 3B HR SB-A BB SO PO A E AVG 46 29 11 5 4 .172 0 1 0 6-12 7 11 25 0 0 1.000

NEILL JAMES

Right Field • 6 - 3 218 • Jr. Altamonte Springs, FL

24



Newcomer from Indian River CC where he played first base and hit .368 last year...Has played the outfield and was recruited to play right field for VSU...Has been drafted in the past...Being counted on to provide offense despite a lackluster performance in the fall...Has good power and will likely hit in the cleanup spot...A switch hitter who throws right-handed.


Birthday: June 18, 1973

Major: Criminal Justice

ROB LANIER

Outfield • 6 - 1 195 • Jr. Douglas, GA

49



Transfer from South Georgia JC...Showed a lot of potential in the fall but did not fulfill that potential...Has a good arm and good speed and can play all the outfield positions...His bat was very sporadic in the fall...Turned down some partial scholarship offers to walk on at VSU and was impressive enough in the fall to earn some athletic aid. Bats left-handed, throws right-handed.


Birthday: September 1, 1972

Major: Accounting

STEVE NORRIS

Outfield •5 - 9 165 • Jr. Macon, GA

39



Walkon returnee who sat out last season with an injury...Biggest asset is his speed but has not hit consistently...His hitting did come alive at the end of fall practice which was encouraging to coaching staff...At the least he will add depth in the outfield...Bats and throws right-handed.

Birthday: September 19, 1971

Major: Business Management

Norris At Valdosta State


 $\mathbf{G} \ \mathbf{AB} \ \mathbf{R} \ \mathbf{H} \ \mathbf{RBI} \ \mathbf{AVG} \ \mathbf{2B} \ \mathbf{3B} \ \mathbf{HR} \ \mathbf{SB-A} \ \mathbf{BB} \ \mathbf{SO} \ \mathbf{PO} \ \mathbf{A} \ \mathbf{E} \ \mathbf{AVG}$

14 17 3 4 2 .235 0 0 0 1-1 1 3 6 0 1 .857

MICKEY WELDON

Left Field • 6 - 0 180 • Jr. Omega, GA

43



Transfer from South Georgia JC who was first 1994 signee...Gets the job done in a very quiet way...Hit .400 in the fall and has the reputation for hitting in the clutch...Coaches like his work ethic and his approach to the game...Gets the most out of his ability and will likely own the starting job in left field when the season opens...Bats and throws right-handed.


Birthday: November 25, 1972

Major: Secondary Education

MIKE WARD

Center Field • 5-10 180 • Jr. Winter Garden, FL


22



Transferred from Valencia CC where he led the Florida JUCO league in stolen bases with 67...Attracted interest from major colleges including Miami...Was unproductive offensively in the fall...Coaches would like to see him hit the ball on the ground more to take advantage of his speed...Will be in a platoon situation in center field in the early part of the season...Bats and throws right-handed.

Birthday: June 20, 1972

Major: Business Marketing



1993 IN REVIEW

Final Statistics

Record: W-30 L-20 (H: 18-9 A: 12-10 N: 0-1) Gulf South 12-6 NCAA I: 2-2 NCAA II: 24-14 NCAA III: 0-0 NAIA: 4-4

AB	R	Н	RBI	Avg	2B	3B	HR	BB	K	Slug	OnBase	SB-A
Lillis62	3	19	13	.306	2	0	2	13	34	.435	.421	1-2
Utech49	7	15	7	.306	3	0	0	8	10	.367	.424	0-0
Smith144	35	43	16	.299	5	1	2	24	20	.389	.398	12-15
Simmons94	13	28	10	.298	4	0	2	10	21	.404	.383	0-1
Rykard153	22	45	34	.294	11	0	8	21	17	.523	.390	1-1
Young159	50	46	23	.289	7	3	3	35	38	.428	.427	26-32
King153	33	44	28	.288	5	2	7	32	34	.484	.412	10-14
Birrittieri184	38	50	48	.272	6	0	15	11	33	.549	.327	6-17
Garber144	19	37	16	.257	4	2	1	25	14	.333	.371	2-3
Hardin156	34	40	24	.256	4	2	2	30	23	.346	.387	13-18
Sumner12	7	3	5	.250	1	0	1	5	4	.583	.471	0-1
Roberson70	25	16	14	.229	4	0	4	19	14	.457	.402	9-9
Brown36	3	7	2	.194	1	0	0	13	8	.222	.256	1-1
Gray48	8	8	9	.167	2	0	2	15	13	.333	.353	0-0
Boggs18	10	3	2	.167	0	1	0	3	8	.278	.286	4-7
Pedersen10	1	1	0	.100	0	0	0	1	3	.100	.250	0-0
Folds17	2	1	0	.059	1	0	0	7	3	.118	.360	1-1
Seymour1	0	0	0	.000	0	0	0	0	0	.000	.000	0-0
Smithers1	2	0	1	.000	0	0	0	1	1	.000	.500	1-1
Shover0	0	0	0	.000	0	0	0	0	0	.000	.000	0-0
DiMartino0	0	0	0	.000	0	0	0	0	0	.000	.000	0-0
Senkbeil0	0	0	0	.000	0	0	0	0	0	.000	.000	0-0
McGee0	0	0	0	.000	0	0	0	0	0	.000	.000	0-0
MacRae0	0	0	0	.000	0	0	0	0	0	.000	.000	0-0
Hall0	0	0	0	.000	0	0	0	0	0	.000	.000	0-0
Total 1511	312	406	252	.269	60	11	49	263	273	.420	.384	88-122
Opp 1552	232	401	199	.258	69	6	24	179	365	.357	.339	57-78

Pitching Results Valdosta State Pitching as of May 25, 1993

(All games sorted by Earned run avg)

Games	W	L	S	IP	н	R	ER	ВВ	SO	ERA	GS	CG
Pedersen1	0	0	0	1.0	3	3	0	0	2	0.00	0	0
Shover16	12	3	0	102.1	77	25	19	20	112	1.67	13	10
DiMartino13	8	2	0	64.1	55	30	21	24	56	2.94	9	3
Senkbeil10	0	1	0	17.2	15	11	7	15	14	3.57	1	0
Rykard11	4	1	0	41.2	42	23	19	24	28	4.10	6	2
Smithers13	2	5	0	59.0	78	43	35	18	63	5.34	9	1
Seymour10	2	3	0	39.2	41	32	27	24	30	6.13	6	1
Hall8	1	2	1	23.0	34	21	17	18	21	6.65	2	0
McGee9	1	1	0	20.0	24	17	15	14	19	6.75	3	0
MacRae13	0	2	2	30.0	31	26	24	21	20	7.20	1	0
Total 50	30	20	3	398.2	401	232	184	179	365	4.15	50	17
Opp 50	20	30	5	392.1	406	312	242	263	273	5.55		

1993 IN REVIEW

Fielding Results

Valdosta State Fielding as of May 25, 1993 (All games sorted by Fielding pct.)

	С	PO	Α	Err	Pct	(DP	TP)	(PG	SB	CS)
Utech	80	70	10	0	1.000	4	Ó	2	9	5
Boggs	17	17	0	0	1.000	0	0	0	0	0
McGee	10	2	8	0	1.000	0	0	0	0	0
MacRae	5	1	4	0	1.000	0	0	0	0	0
Hall	3	1	2	0	1.000	0	0	0	0	0
Lillis	152	137	12	3	.980	13	0	0	0	0
Simmons	276	250	20	6	.978	2	0	8	30	9
Roberson	184	171	8	5	.973	9	0	0	0	0
King	102	96	3	3	.971	0	0	0	0	0
Brown	101	87	11	3	.970	1	0	5	18	7
Hardin	90	80	7	3	.967	1	0	0	0	0
Gray	29	28	0	1	.966	1	0	0	0	0
Garber	187	80	96	11	.941	20	0	0	0	0
Rykard	16	6	9	1	.938	2	0	0	0	0
Folds	41	17	21	3	.927	3	0	0	0	0
Shover	26	6	18	2	.923	0	0	0	0	0
Smithers	12	3	8	1	.917	0	0	0	0	0
Sumner	11	3	7	1	.909	0	0	0	0	0
Young	66	51	8	7	.894	1	0	0	0	0
Birrittieri	113	22	79	12	.894	3	0	0	0	0
Smith	197	58	116	23	.883	20	0	0	0	0
DiMartino	19	2	13	4	.789	0	0	0	0	0
Seymour		4	3	2	.778	0	0	0	0	0
Senkbeil	3	1	1	1	.667	1	0	0	0	0
Pedersen	13	3	5	5	.615	0	0	0	0	0
Total	1762	1196	469	97	.945	31	0	15	57	21
Opp	1762	1177	480	105	.940	38	0	19	88	34

Scoring

Score by Innings:	1	2	3	4	5	6	77	8	9	XInn	Total	AvPG
Valdosta State	50	50	26	52	32	26	35	26	15	0	312	6.2
Opponents	26	29	28	29	36	14	19	33	7	1	232	4.6



1993 IN REVIEW

Final Statistics

Valdosta State University Game Summary (All games)

						•				•	·	(W-L)		
Game date	Opposing team	Score	r	h	е	r	h	е	W	L	T	Pitcher of record	Attend	Time
Feb. 14, 1993	St. Leo	W 9-4	9	14	1	4	10	5	1-	0-	0	Shover (1-0)	550	3:04
Feb. 20, 1993	Augusta College	W 5- 2	5	6	2	2	7	2	2-	0-	0	Smithers (1-0)	100	2:10
Feb. 20, 1993	Augusta College	W 5- 0	5	6	0	0	5	2	3-	0-	0	Shover (2-0)	100	2:20
Feb. 23, 1993	GA Southwestern	W 7-3	7	7	2	3	12	4	4-	0-	0	DiMartino (1-0)	215	2:35
Feb. 25, 1993	St. Leo	W 4-1	4	9	0	1	4	4	5-	0-	0	Shover (3-0)	100	2:45
Feb. 27, 1993	Brewton Parker	1- 4 L	1	4	0	4	8	0	5-	1-	0	Seymour (0-1)	50	2:14
Feb. 27, 1993	Brewton Parker	2- 5 L	2	4	4	5	7	0	5-	2-	0	Senkbeil (0-1)	50	2:19
Feb. 28, 1993	North Florida	4- 5 L	4	11	1	5	10	2	5-	3-	0	Hall (0-1)	618	3:32
Mar. 2, 1993	GA Southwestern	W 10- 3	10	6	2	3	6	6	6-	3-	0	Shover (4-0)	75	3:08
Mar. 5, 1993	Florida A&M	W 17- 8	17	14	6	8	10	2	7-	3-	0	Seymour (1-1)	278	3:18
Mar. 6, 1993	Florida A&M	7-10 L	7	7	3	10	9	1	7-	4-	0	MacRae (0-1)	150	3:08
Mar. 7, 1993	Brewton Parker	W 8-3	8	4	1	3	6	3	8-	4-	0	Shover (5-0)	158	2:18
Mar. 7, 1993	Brewton Parker	W 7-4	7	6	2	4	4	3	9-	4-	0	Rykard (2-0)	173	2:17
Mar. 9, 1993	Albany State	W 6- 1	6	6	3	1	5	3	10-	4-	0	DiMartino (2-0)	50	2:49
Mar. 10, 1993	Georgia College	W 10- 4	10	11	3	4	12	4	11-	4-	0	Hall (1-1)	123	3:12
Mar. 11, 1993	North Florida	8-11 L	8	11	3	11	13	3	11-	5-	0	MacRae (0-2)	185	3:08
Mar. 16, 1993	Albany State	W 6-0	6	7	0	0	4	1	12-	5-	0	McGee (1-0)	143	1:43
Mar. 16, 1993	Albany State	W 13- 3	13	10	2	3	8	6	13-	5-	0	Rykard (2-0)	118	2:13
Mar. 20, 1993	Mississippi College	W 2- 1	2	5	0	1	7	0	14-	5-	0	Shover (6-0)	83	2:03
Mar. 20, 1993	Mississippi College	3- 4 L	3	8	0	4	6	1	14-	6-	0	Smithers (1-1)	74	2:18
Mar. 21, 1993	Mississippi College	W 12- 6	12	12	1	6	16	1	15-	6-	0	Rykard (3-0)	112	3:23
Mar. 23, 1993	Florida	4-14 L	4	5	4	14	9	1	15-	7-	0	Seymour (1-2)	636	2:58
Mar. 24, 1993	Florida	W 6-5	6	6	0	5	9	2	16-	7-	0	Shover (7-0)	467	3:01
Mar. 25, 1993	Columbus	W 7-1	7	9	1	1	6	3	17-	7-	0	DiMartino (3-0)	100	2:50
Mar. 27, 1993	Lincoln Memorial	W 8-0	8	11	2	0	3	1	18-	7-	0	Shover (8-0)	149	1:54
Mar. 27, 1993	Lincoln Memorial	4-7 L	4	4	5	7	12	0	18-	8-	0	Smithers (1-2)	159	3:09
Mar. 28, 1993	Lincoln Memorial	W 4-2	4	4	1	2	5	3	19-	8-	0	Rykard (4-0)	381	2:09
Mar. 30, 1993	Georgia College	W 7- 1	7	11	2	1	4	1	20-	8-	0	DiMartino (4-0)	100	2:51
Apr. 3, 1993	Jacksonville State	W 9- 1	9	13	0	1	5	2	21-	8-	0	Shover (9-0)	255	2:16
Apr. 3, 1993	Jacksonville State	W 7-6	7	12	0	6	9	1	22-	8-	0	DiMartino (5-0)	245	2:25
Apr. 4, 1993	Jacksonville State	6- 7 L	6	13	1	7	9	1	22-	9-	0	Hall (1-2)	98	3:07
Apr. 9, 1993	West Georgia	3- 5 L	3	2	2	5	11	2	22-	10-	0	Shover (9-1)	376	1:57
Apr. 9, 1993	West Georgia	W 19- 3	19	18	3	3	3	5	23-	10-	0	DiMartino (6-0)	381	2:23
Apr. 10, 1993	West Georgia	W 8-6	8	9	1	6	11	5	24-	10-	0	Smithers (2-2)	259	2:58
Apr. 13, 1993	Troy State	4-14 L	4	12	3	14	15	1	24-	11-	0	Seymour (1-3)	257	3:03
Apr. 17, 1993	Delta State	W 1- 0	1	9	2	0	4	1	25-	11-	0	Shover (10-1)	117	1:50
Apr. 17, 1993	Delta State	W 3- 1	3	6	1	1	7	0	26-	11-	0	DiMartino (7-0)	117	2:09
Apr. 18, 1993	Delta State	12-14 L	12	12	6	14	12	4	26-	12-	0	Smithers (2-3)	138	3:24
Apr. 20, 1993	Troy State	7-10 L	7	9	3	10	13	2	26-	13-	0	McGee (1-1)	246	3:24
Apr. 21, 1993	Columbus	W 2-1	2	3	1	1	4	2	27-	13-	0	Seymour (2-3)	237	2:28
Apr. 24, 1993	North Alabama	W 8-5	8	6	3	5	8	4	28-	13-	0	Shover (11-1)	579	2:39
Apr. 24, 1993	North Alabama	W 4-3	4	5	4	3	4	1	29-	13-	0	DiMartino (8-0)	518	2:34
Apr. 25, 1993	North Alabama	2- 6 L	2	8	0	6	9	1	29-	14-	0	Smithers (2-4)	239	2:43
Apr. 30, 1993	Livingston +	W 7- 2	7	8	1	2	5	4	30-	14-	0	Shover (12-1)	439	3:12
May 1, 1993	Jacksonville State +	1- 6 L	1	5	3	6	11	1	30-	15-	0	Smithers (2-5)	184	3:09
May 1, 1993	North Alabama +	3- 4 L	3	6	3	4	8	1	30-	16-	0	DiMartino (8-1)	334	2:33
May 4, 1993	Armstrong State	7-8 L	7	5	4	8	9	2	30-	17-	0	Shover (12-2)	239	3:43
May 9, 1993	Armstrong State	4- 5 L	4	8	1	5	9	0	30-	18-	0	DiMartino (8-2)	100	3:10
May 21, 1993	North Alabama *	7- 9 L	7	11	2	9	10	0	30-	19-	0	Rykard (4-1)	150	3:00
May 21, 1993	Troy State*	2- 4 L	2	8	2	4	8	1	30-	20-	0	Shover (12-3)	1177	2:46

⁺ Gulf South Conference Tournament, Valdosta

^{*} NCAA Division II South Central Regional, Troy, AL

HISTORY

VSU Through TheYears

Walter Cottingham, 12-25, .324; Gary Colson, 10-11, .476; Billy Grant, 93-83, .528; Tommy Thomas, 878-490, .642.

Year	W-L	Coach	Year	W-L	Coach
1955	6-5	Cottingham	1975	36-17	Thomas
1956	2-8	Cottingham	1976	28-25	Thomas
1957	2-7	Cottingham	1977	47-16	Thomas
1958	2-5	Cottingham	1978	39-20	Thomas
1959	10-11	Colson	1979	47-14	Thomas
1960	15-5	Grant	1980	45-11	Thomas
		Grant	1981	39-19	Thomas
		Grant	1982	49-22	Thomas
1963	4-8	Grant	1983	45-14	Thomas
		Grant	1984	33-23	Thomas
		Grant	1985	47-21	Thomas
1966	15-9	Grant	1986	43-17	Thomas
		Grant	1987	34-20	Thomas
		Thomas	1988	26-26	Thomas
		Thomas			Thomas
		Thomas			Thomas
		Thomas			Thomas
		Thomas			Thomas
		Thomas			Thomas
		Thomas	TOTALS		620



U.S. 84 & I-75 Exit #4 1828 W. Hill Avenue Valdosta, GA 31601 (912) 244-7711 Toll Free: 1-800-222-2222

621 Highway 376 I-75 Exit #2 Lake Park, GA 31636 (912) 559-5600



CONTRACTING & ENGINEERING
INDUSTRIAL • P.O. BOX 549 • COMMERCIAL
VALDOSTA, GEORGIA 31601

ASHLEY PAULK President

TELEPHONE (912) 242-3306

Burn 'Em Blazers!

Reames & Son Construction Company

1302 Cypress Street • P. O. Box 546 Valdosta, Georgia 31603

(912) 244-9286

HISTORY

The Blazer Record Book

		Mary TTD.	445 T T DI 1 104 07
	Individual – Game	Most 1Bs	445, JoJo Blaha, '84-87
Most ABs		MOST KBIS	209, JoJo Blaha, '84-87
Most Runs	5, Steve Crawford, '68	Most SBs	
	David DeMersseman, '77	Most Appearances	
	June Munford, '83	Most Vo	353, Jimmy Wall, '77-80
	Mike White, '85	Most Ks	
Most Hits	6, Mike Jones, '85	MOST WINS	31, Bill Petty, '74-77
Most 2Bs		Dark Winning Danson	Jimmy Wall, '77-80 950, Kelly Scott, '79-80
	Seo Torres, '80	Mass Course	950, Kelly Scott, 79-80
	June Munford, '83	Post ED A	
	Mike Cassala, '88	Most Chutouts	
	Darrien Teals, '88	Most Silutouts	, Bill Fetty, 74-77
	Tom White, '91		
Most 3Bs		Team ·	- Game
Most HRs		Most Runs	23 vs. Westmar, '75
Most HRs: Inning .	2, Billy Tyler, '76		Fort Valley State, '85
	Sal Amadeo, '78	Most Runs: Inning	Fort Valley State, '8513 vs. Jacksonville State, '79
Most TBs	13, Gene Felts, '72		Fort Valley State '85
Most RBIs	9, Rob Busch, '85	Most Hits	30 vs. Shippensburg, '85
Most SBs	6, Ćlaude Speck, '67 20, Kevin Spooner, '85	Most RBIs	20 vs. 6 teams
Most Put Outs	20, Kevin Spooner, '85	Most 2Bs	8 vs. Columbus, '83
Most Assists	10, John Gordon, '86		Wofford, '91
Most Errors	4, 5 players tied		Columbus, '91
Most IP		Most 3Bs	4 vs. Oglethorpe, '65
Most Ks	18, Kelly Scott, '80		Quachita Bantist 170
Perfect Game	Leroy Purdy, '70		Fort Valley State, '83 6 vs. Eckerd, '85
No Hitters	Eddie Fisher, '69	Most HRs	6 vs. Éckerd, '85
	Steve Sorgious, '70	Most Runs Against	28 vs. Jacksonville State, '90
	Dan Darden, '74	Most Runs: Both Teams	36 vs. Longwood (17-19), '82
	ndividual – Season	Most Extra Base Hits	11 vs. Columbus, '83
Dank D. A	433, Chuck Devane, '83	Most TBs	39 vs. Fort Valley State, '83
Post Charging %		Most Errors	9 vs. Florida Southern, '89
Most AR		Most SBs	13 vs. Armstrong State, '68
Most Runs	96 Andy Anthony 185	Most DPs	5 vs. New Orleans, 7/4
Most Runs	96, Andy Anthony, '85	Most DPs Most Innings	
Most Runs Most Hits		Most Innings	17 vs. David Lipscomb, '68
Most Runs Most Hits Most 2Bs		Most Innings	17 vs. David Lipscomb, '68
Most Runs		Most Innings Team -	- Season
Most Runs		Most Innings Team - Most Games	- Season71, 1982
Most Runs Most Hits Most 2Bs Most 3Bs Most HRs Most Consecutive F		Most Innings	- Season71, 1982
Most Runs Most Hits Most 2Bs Most 3Bs Most HRs Most Consecutive F Longest Hitting Str		Most Innings	- Season
Most Runs		Most Innings	- Season
Most Runs		Most Innings	- Season
Most Runs		Most Innings	- Season
Most Runs		Most Innings	- Season
Most Runs Most Hits Most 2Bs Most 3Bs Most HRs Most Consecutive F Longest Hitting Str Most Extra Base Hi Most Total Bases Most RBIs Most BBs (drawn) Most SBs		Most Innings	- Season
Most Runs Most Hits Most 2Bs Most 3Bs Most HRs Most Consecutive F Longest Hitting Str Most Extra Base Hi Most Total Bases Most RBIs Most BBs (drawn) Most SBs Most Appearances		Most Innings	- Season
Most Runs Most Hits Most 2Bs Most 3Bs Most HRs Most Consecutive F Longest Hitting Str Most Extra Base Hi Most Total Bases Most RBIs Most BBs (drawn) Most SBs Most Appearances Most IP		Most Innings	- Season
Most Runs Most Hits Most 2Bs Most 3Bs Most HRs Most Consecutive F Longest Hitting Str Most Extra Base Hi Most Total Bases Most RBIs Most BBs (drawn) Most SBs Most Appearances Most IP Most Consecutive S		Most Innings	- Season
Most Runs Most Hits Most 2Bs Most 3Bs Most HRs Most Consecutive F Longest Hitting Str Most Extra Base Hi Most Total Bases Most RBIs Most BBs (drawn) Most SBs Most Appearances Most IP Most Consecutive S Most Ks		Most Innings Team - Most Games Most Wins Most Consecutive Wins Best Winning Percentage Most Losses Best Batting Average Worst Batting Average Best Slugging Percentage Most ABs Most Runs Most Runs Most Runs Per Game Most Times Shut Out Fewest Runs Allowed Per Gam	
Most Runs Most Hits Most 2Bs Most 3Bs Most HRs Most Consecutive F Longest Hitting Str Most Extra Base Hi Most Total Bases Most RBIs Most BBs (drawn) Most SBs Most Appearances Most IP Most Consecutive S Most Ks Most Ks Most Ks per 9 innin		Most Innings Team - Most Games Most Wins Most Consecutive Wins Best Winning Percentage Most Losses Best Batting Average Worst Batting Average Best Slugging Percentage Most ABs Most Runs Most Runs Most Runs Per Game Most Times Shut Out Fewest Runs Allowed Per Gam Most Hits	- Season
Most Runs Most Hits Most 2Bs Most 3Bs Most HRs Most Consecutive F Longest Hitting Str Most Extra Base Hi Most Total Bases Most RBIs Most BBs (drawn) Most SBs Most Appearances Most IP Most Consecutive S Most Ks Most Ks Most Ks Most Ks per 9 innin Most Wins		Most Innings Most Games Most Games Most Wins Most Consecutive Wins Best Winning Percentage Most Losses Best Batting Average Worst Batting Average Best Slugging Percentage Most ABs Most Runs Most Runs Most Runs Most Runs Per Game Most Times Shut Out Fewest Runs Allowed Per Gam Most Hits Most 2Bs	- Season
Most Runs Most Hits Most 2Bs Most 3Bs Most HRs Most Consecutive F Longest Hitting Str Most Extra Base Hi Most Total Bases Most RBIs Most BBs (drawn) Most SBs Most Appearances Most IP Most Consecutive S Most Ks Most Ks Most Ks per 9 innin Most Wins Most Decisions		Most Innings Most Games Most Games Most Wins Most Consecutive Wins Best Winning Percentage Most Losses Best Batting Average Worst Batting Average Best Slugging Percentage Most ABs Most Runs Most Runs Per Game Most Times Shut Out Fewest Runs Allowed Per Gam Most Hits Most 2Bs Most 3Bs	- Season
Most Runs Most Hits Most 2Bs Most 3Bs Most HRs Most Consecutive F Longest Hitting Str Most Extra Base Hi Most Total Bases Most RBIs Most BBs (drawn) Most SBs Most Appearances Most IP Most Consecutive S Most Ks Most Ks Most Ks Most Ks per 9 innin Most Wins Most Decisions Most Saves		Most Innings Most Games Most Games Most Wins Most Consecutive Wins Best Winning Percentage Most Losses Best Batting Average Worst Batting Average Best Slugging Percentage Most ABs Most Runs Most Runs Per Game Most Times Shut Out Fewest Runs Allowed Per Gam Most Hits Most 2Bs Most 3Bs Most 3Bs Most 4Rs	- Season - 17 vs. David Lipscomb, '68 - Season - 17, 1982 - 49, 1982 - 22, 1983 - 804 (45-11), 1980 - 31, 1989, 1990 - 343, 1985 - 216, 1957 - 566, 1985 - 2261, 1985 - 620, 1985 - 98, 1986 - 8, 1976 - 2, 3, 1960 - 776, 1985 - 144, 1985 - 31, 1985 - 99, 1985
Most Runs Most Hits Most 2Bs Most 3Bs Most HRs Most Consecutive F Longest Hitting Str Most Extra Base Hi Most Total Bases Most RBIs Most BBs (drawn) Most SBs Most Appearances Most IP Most Consecutive S Most Ks Most Ks per 9 innin Most Wins Most Decisions Most Saves Best ERA		Most Innings Most Games Most Games Most Wins Most Consecutive Wins Best Winning Percentage Most Losses Best Batting Average Worst Batting Average Best Slugging Percentage Most ABs Most Runs Most Runs Most Runs Per Game Most Times Shut Out Fewest Runs Allowed Per Gam Most Hits Most 2Bs Most 3Bs Most HRs Most HRs Most Extra Base Hits	- Season - \$\frac{1}{2} \text{ 1982} \tag{9.1982} \tag{9.1982} \tag{9.1983} \tag{9.1984} \tag{9.1982} \tag{9.1983} \tag{9.1985} 9.
Most Runs Most Hits Most 2Bs Most 3Bs Most HRs Most Consecutive F Longest Hitting Str Most Extra Base Hi Most Total Bases Most RBIs Most BBs (drawn) Most SBs Most Appearances Most IP Most Consecutive S Most Ks Most Ks per 9 innin Most Wins Most Decisions Most Saves Best ERA		Most Innings Most Games Most Games Most Wins Most Consecutive Wins Best Winning Percentage Most Losses Best Batting Average Worst Batting Average Best Slugging Percentage Most ABs Most Runs Most Runs Most Runs Per Game Most Times Shut Out Fewest Runs Allowed Per Gam Most Hits Most 2Bs Most 3Bs Most 4Bs Most Base Most HRs Most Extra Base Hits Most Total Bases	- Season - \$\frac{1}{2} \text{ 1982} \text{ 1982} \text{ 22, 1983} \text{ 31, 1989, 1985} \text{ 260, 1985} \text{ 23, 1986} \text{ 23, 1985} \text{ 29, 1985} \text{ 29, 1985} \text{ 274, 1985} \text{ 277, 1985}
Most Runs Most Hits Most 2Bs Most 3Bs Most HRs Most Consecutive F Longest Hitting Str Most Extra Base Hi Most Total Bases Most RBIs Most BBs (drawn) Most SBs Most Appearances Most IP Most Consecutive S Most Ks Most Ks Most Ks per 9 innin Most Wins Most Decisions Most Saves Best ERA Most Shutouts		Most Innings Most Games Most Games Most Wins Most Consecutive Wins Best Winning Percentage Most Losses Best Batting Average Worst Batting Average Best Slugging Percentage Most ABs Most Runs Most Runs Fewest Runs Allowed Per Gam Most Hits Most 2Bs Most 3Bs Most HRs Most Extra Base Hits Most Total Bases Most Total Bases Most Runs Most Runs Most Total Bases Most Runs Most Total Bases Most Runs Most Runs Most Total Bases	- Season - \$\frac{1}{2} \text{ 1982} \text{ 1982} \text{ 22, 1983} \text{ 31, 1989, 1980} \text{ 343, 1985} \text{ 2261, 1985} \text{ 2261, 1985} \text{ 49, 1985} \text{ 31, 1989, 1990} \text{ 343, 1985} \text{ 216, 1957} \text{ 566, 1985} \text{ 2261, 1985} \text{ 49, 1986} \text{ 8, 1976} \text{ 620, 1985} \text{ 99, 1985} \text{ 31, 1985} \text{ 31, 1985} \text{ 31, 1985} \text{ 324, 1985} \text{ 324, 1985} \text{ 324, 1985} \text{ 324, 1985} \text{ 325, 1985} \text{ 345, 1985} \text{ 355, 1985} \text{ 355, 1985} \text{ 356, 1985} \text{ 356, 1985} \text{ 356, 1985}
Most Runs Most Hits Most 2Bs Most 3Bs Most HRs Most Consecutive F Longest Hitting Str Most Extra Base Hi Most Total Bases Most RBIs Most BBs (drawn) Most SBs Most Appearances Most IP Most Consecutive S Most Ks Most Ks per 9 innin Most Wins Most Saves Best ERA Most Shutouts		Most Innings Most Games Most Wins Most Consecutive Wins Best Winning Percentage Most Losses Best Batting Average Worst Batting Average Best Slugging Percentage Most ABs Most Runs Most Runs Most Runs Per Game Most Times Shut Out Fewest Runs Allowed Per Gam Most Hits Most 3Bs Most 3Bs Most HRs Most Extra Base Hits Most Total Bases Most RBIs Most Stolen Bases	- Season - \$\frac{1}{2} \text{ 1982} \text{ 49, 1982} \text{ 49, 1982} \text{ 22, 1983} \text{ 804 (45-11), 1980} \text{ 343, 1989, 1990} \text{ 343, 1985} \text{ 2261, 1985} \text{ 620, 1985} \text{ 620, 1985} \text{ 49, 1986} \text{ 81, 1966} \text{ 98, 1986} \text{ 81, 1976} \text{ 98, 1986} \text{ 144, 1985} \text{ 31, 1985} \text{ 99, 1985} \text{ 274, 1985} \text{ 1279, 1985} \text{ 545, 1985} \text{ 179, 1985}
Most Runs Most Hits Most 2Bs Most 3Bs Most HRs Most Consecutive F Longest Hitting Str Most Extra Base Hi Most Total Bases Most RBIs Most BBs (drawn) Most SBs Most Appearances Most IP Most Consecutive S Most Ks Most Ks per 9 innin Most Wins Most Saves Best ERA Most Shutouts Best B.A.		Most Innings Most Games Most Wins Most Consecutive Wins Best Winning Percentage Most Losses Best Batting Average Worst Batting Average Best Slugging Percentage Most ABs Most Runs Most Runs Most Runs Per Game Most Times Shut Out Fewest Runs Allowed Per Gam Most Hits Most 2Bs Most 3Bs Most 3Bs Most HRs Most Extra Base Hits Most Total Bases Most RBIS Most Stolen Bases Most Double Plays	- Season - \$\frac{1}{2} \text{ 1982} \text{ 49, 1982} \text{ 49, 1982} \text{ 22, 1983} \text{ 804 (45-11), 1980} \text{ 343, 1985} \text{ 216, 1957} \text{ 566, 1985} \text{ 2261, 1985} \text{ 620, 1985} \text{ 9.8, 1986} \text{ 8, 1976} \text{ e} \text{ 23, 1960} \text{ 776, 1985} \text{ 99, 1985} \text{ 274, 1985} \text{ 99, 1985} \text{ 274, 1985} \text{ 1279, 1985} \text{ 545, 1985} \text{ 179, 1985} \text{ 179, 1985} \text{ 179, 1985} \text{ 179, 1985} \text{ 67, 1985} \text{ 1985} \text{ 179, 1985} \text{ 179, 1985} \text{ 179, 1985} \text{ 179, 1985} \text{ 67, 1985} \text{ 1985} \text{ 179, 179, 170}
Most Runs Most Hits Most 2Bs Most 3Bs Most HRs Most Consecutive F Longest Hitting Str Most Extra Base Hi Most Total Bases Most RBIs Most BBs (drawn) Most SBs Most Appearances Most IP Most Consecutive S Most Ks per 9 innin Most Wins Most Saves Best ERA Most Shutouts Best B.A Best Slugging %		Most Innings Most Games Most Wins Most Consecutive Wins Best Winning Percentage Most Losses Best Batting Average Worst Batting Average Best Slugging Percentage Most ABs Most Runs Most Runs Most Runs Per Game Most Times Shut Out Fewest Runs Allowed Per Gam Most Hits Most 2Bs Most 3Bs Most 3Bs Most HRs. Most Extra Base Hits Most Total Bases Most RBIs Most Stolen Bases Most Double Plays Best Fielding Percentage	- Season - \$\frac{1}{2} \text{ Pseason} \tag{9.1982} \tag{9.1982} \tag{9.1982} \tag{9.1983} \tag{9.1984} \tag{9.1982} \tag{9.1983} \tag{9.1984} \tag{9.1985} \tag
Most Runs Most Hits Most 2Bs Most 3Bs Most HRs Most Consecutive F Longest Hitting Str Most Extra Base Hi Most Total Bases Most RBIs Most BBs (drawn) Most SBs Most Appearances Most IP Most Consecutive S Most Ks Most Ks Most Ks Most Sper 9 innin Most Wins Most Decisions Most Saves Best ERA Most Shutouts Best B.A Best Slugging % Most ABs		Most Innings Most Games Most Wins Most Consecutive Wins Best Winning Percentage Most Losses Best Batting Average Worst Batting Average Best Slugging Percentage Most ABs Most Runs Most Runs Per Game Most Times Shut Out Fewest Runs Allowed Per Gam Most Hits Most 2Bs Most 3Bs Most 3Bs Most HRs Most Extra Base Hits Most Total Bases Most RBIs Most Stolen Bases Most Double Plays Best Fielding Percentage Most Innings Pitched	- Season - \$\frac{1}{2} \text{ Pseason} \tag{9.1982} \tag{9.1982} \tag{9.1982} \tag{9.1983} \tag{9.1983} \tag{9.1985} \tag
Most Runs Most Hits Most 2Bs Most 3Bs Most HRs Most Consecutive F Longest Hitting Str Most Extra Base Hi Most Total Bases Most RBIs Most BBs (drawn) Most SBs Most Appearances Most IP Most Consecutive S Most Ks Most Ks Most Ks Most Sper 9 innin Most Wins Most Decisions Most Saves Best ERA Most Shutouts Best B.A Best Slugging % Most ABs Most Runs		Most Innings Most Games Most Wins Most Consecutive Wins Best Winning Percentage Most Losses Best Batting Average Worst Batting Average Best Slugging Percentage Most ABs Most Runs Most Runs Per Game Most Times Shut Out Fewest Runs Allowed Per Gam Most Hits Most 2Bs Most 3Bs Most HRs Most Extra Base Hits Most Total Bases Most RBIs Most Stolen Bases Most Double Plays Best Fielding Percentage Most Innings Pitched Most Strikeouts	- Season - \$\frac{1}{2} \text{ Pseason} \tag{9.1982} \tag{9.1982} \tag{9.1982} \tag{9.1983} \tag{9.1983} \tag{9.1985} \tag
Most Runs Most Hits Most 2Bs Most 3Bs Most HRs Most Consecutive F Longest Hitting Str Most Extra Base Hi Most Total Bases Most RBIs Most BBs (drawn) Most SBs Most Appearances Most IP Most Consecutive S Most Ks Most Ks per 9 innin Most Wins Most Saves Best ERA Most Saves Best ERA Most Shutouts Best B.A Best Slugging % Most ABs Most Runs Most Hits		Most Innings Most Games Most Wins Most Consecutive Wins Best Winning Percentage Most Losses Best Batting Average Worst Batting Average Best Slugging Percentage Most ABs Most Runs Most Runs Per Game Most Times Shut Out Fewest Runs Allowed Per Gam Most Hits Most 2Bs Most 3Bs Most HRs Most Extra Base Hits Most Total Bases Most Roll Most Stolen Bases Most Double Plays Best Fielding Percentage Most Innings Pitched Most Strikeouts Most Walks	- Season - \$\frac{1}{2} \text{ 1982} \text{ 49, 1982} \text{ 49, 1982} \text{ 22, 1983} \text{ 804 (45-11), 1980} \text{ 31, 1989, 1990} \text{ 343, 1985} \text{ 216, 1957} \text{ 566, 1985} \text{ 620, 1985} \text{ 98, 1986} \text{ 8, 1976} \text{ e} \text{ 23, 1960} \text{ 776, 1985} \text{ 144, 1985} \text{ 31, 1985} \text{ 99, 1985} \text{ 274, 1985} \text{ 1279, 1985} \text{ 545, 1985} \text{ 179, 1985} \text{ 964, 1965} \text{ 964, 1965} \text{ 5771, 1982} \text{ 412, 1986} \text{ 404, 1981} \text{ 491}
Most Runs Most Hits Most 2Bs Most 3Bs Most HRs Most Consecutive F Longest Hitting Str Most Extra Base Hi Most Total Bases Most RBIs Most BBs (drawn) Most SBs Most Appearances Most IP Most Consecutive S Most Ks Most Ks per 9 innin Most Wins Most Saves Best ERA Most Saves Best ERA Most Shutouts Best B.A Best Slugging % Most ABs Most Runs Most Hits Most JBs		Most Innings Most Games Most Wins Most Consecutive Wins Best Winning Percentage Most Losses Best Batting Average Worst Batting Average Best Slugging Percentage Most ABs Most Runs Most Runs Per Game Most Times Shut Out Fewest Runs Allowed Per Gam Most Hits Most 2Bs Most 3Bs Most HRs Most Extra Base Hits Most Total Bases Most Total Bases Most Stolen Bases Most Double Plays Best Fielding Percentage Most Strikeouts Most Walks Best ERA	- Season - \$\frac{1}{2} \text{ 1982} \text{ 49, 1982} \text{ 22, 1983} \text{ 804 (45-11), 1980} \text{ 31, 1989, 1990} \text{ 343, 1985} \text{ 2261, 1985} \text{ 620, 1985} \text{ 98, 1966} \text{ 98, 1966} \text{ 99, 1985} \text{ 31, 1985} \text{ 23, 1960} \text{ 99, 1985} \text{ 274, 1985} \text{ 274, 1985} \text{ 274, 1985} \text{ 274, 1985} \text{ 31, 1985} \text{ 99, 1985} \text{ 412, 1985} \text{ 412, 1986} \text{ 442, 1986} \text{ 444, 1981} \text{ 4464, 1981} \text{ 445, 1964}
Most Runs Most Hits Most 2Bs Most 3Bs Most HRs Most Consecutive F Longest Hitting Str Most Extra Base Hi Most Total Bases Most RBIs Most BBs (drawn) Most SBs Most Appearances Most IP Most Consecutive S Most Ks Most Ks Most Ks Most Sper 9 innin Most Wins Most Decisions Most Saves Best ERA Most Shutouts Best B.A Best Slugging % Most ABs Most Runs Most Hits Most 2Bs Most 3Bs	96, Andy Anthony, '85 114, Mike Jones, '85 23, JoJo Blaha, '86 8, Dan Darden, '75 22, Cecil Whitehead, '78 Hits. 9, Rob Bush, '85 eak 25, Rusty Brown, '90 ts. 39, JoJo Blaha, '86 Kevin Spooner, '85 166, Mike Jones, '85 76, JoJo Blaha, '85 91, Richie Johnson, '82 46, Mike White, '85 25, Mike Lee, '92 127.1, Jeff Agerter, '83 hutout Innings 28.2, Jimmy Wall, '77 112, Bryan Shover, '93 gs 12.7, Sam Bowen, '73 13, Jeff Agerter, '82 17, Jeff Agerter, '82 18, Chuck Beale, '77 0.78, Mike Perry, '64 3, 9 players tied Individual – Career 390, John Gordon, '86-87 643, Cecil Whitehead, '76-78 751, Craig Viers, '75-78 183, Sal Amadeo, '77-79 248, JoJo Blaha, '84-87 52, JoJo Blaha, '84-87 18, Gene Felts, '71-78	Most Innings Most Games Most Wins Most Consecutive Wins Best Winning Percentage Most Losses Best Batting Average Worst Batting Average Best Slugging Percentage Most ABs Most Runs Most Runs Most Runs Per Game Most Times Shut Out Fewest Runs Allowed Per Gam Most Hits Most 2Bs Most 3Bs Most HRs Most Extra Base Hits Most Extra Base Hits Most Total Bases Most RBIs Most Stolen Bases Most Double Plays Best Fielding Percentage Most Innings Pitched Most Strikeouts Most Walks Best ERA Worst ERA	- Season - \$\frac{1}{2} \text{ Pseason} \tag{9.1982} \tag{9.1982} \tag{9.1982} \tag{9.1983} \tag{9.1984} \tag{9.1982} \tag{9.1983} \tag{9.1984} \tag{9.1985} \tag
Most Runs Most Hits Most 2Bs Most 3Bs Most HRs Most Consecutive F Longest Hitting Str Most Extra Base Hi Most Total Bases Most RBIs Most BBs (drawn) Most SBs Most Appearances Most IP Most Consecutive S Most Ks Most Ks Most Ks Most Sper 9 innin Most Wins Most Decisions Most Saves Best ERA Most Shutouts Best B.A Best Slugging % Most ABs Most Runs Most Hits Most 2Bs Most 3Bs		Most Innings Most Games Most Wins Most Consecutive Wins Best Winning Percentage Most Losses Best Batting Average Worst Batting Average Best Slugging Percentage Most ABs Most Runs Most Runs Per Game Most Times Shut Out Fewest Runs Allowed Per Gam Most Hits Most 2Bs Most 3Bs Most HRs Most Extra Base Hits Most Total Bases Most Rost Rost Most Stolen Bases Most Double Plays Best Fielding Percentage Most Innings Pitched Most Strikeouts Most Walks Best ERA Worst ERA Most Shutouts	- Season - \$\frac{1}{2} \text{ 1982} \text{ 49, 1982} \text{ 22, 1983} \text{ 804 (45-11), 1980} \text{ 31, 1989, 1990} \text{ 343, 1985} \text{ 2261, 1985} \text{ 620, 1985} \text{ 98, 1966} \text{ 98, 1966} \text{ 99, 1985} \text{ 31, 1985} \text{ 23, 1960} \text{ 99, 1985} \text{ 274, 1985} \text{ 274, 1985} \text{ 274, 1985} \text{ 274, 1985} \text{ 31, 1985} \text{ 99, 1985} \text{ 412, 1985} \text{ 412, 1986} \text{ 442, 1986} \text{ 444, 1981} \text{ 4464, 1981} \text{ 445, 1964}

HISTORY

VSU Vs All Opponents

Armstrong State51-20
Ashland2-1
Auburn1-1
Auburn-Montgomery1-1
Augusta32-11
Austin Peay State2-1
Ball State3-0
Belmont Abbey0-2
Berry23-6
Birmingham Southern2-2
Bowling Green State4-4
Brewton-Parker13-7
California0-1
Cal Poly-Pomona1-2
California (PA)2-0
CSU-Northridge1-2
Campbellsville2-0
Central Arkansas1-1
Central Florida5-4
Central Missouri St0-1
Charleston43-3
Cincinnati0-1
Citadel2-0
Clemson4-13
Columbus
David Lipscomb6-9
David Lipscomb6-9 Delta State5-2
Delta State5-2
Delta State 5-2 DePauw 16-1 Duke 2-0
Delta State 5-2 DePauw 16-1 Duke 2-0 East Stroudsburg 1-0
Delta State 5-2 DePauw 16-1 Duke 2-0 East Stroudsburg 1-0 East Connecticut St 0-1
Delta State 5-2 DePauw 16-1 Duke 2-0 East Stroudsburg 1-0 East Connecticut St 0-1 Eastern Illinois 1-0
Delta State 5-2 DePauw 16-1 Duke 2-0 East Stroudsburg 1-0 East Connecticut St 0-1 Eastern Illinois 1-0 Eastern Kentucky 3-0
Delta State 5-2 DePauw 16-1 Duke 2-0 East Stroudsburg 1-0 East Connecticut St 0-1 Eastern Illinois 1-0 Eastern Kentucky 3-0 Eastern Michigan 4-0
Delta State 5-2 DePauw 16-1 Duke 2-0 East Stroudsburg 1-0 East Connecticut St 0-1 Eastern Illinois 1-0 Eastern Kentucky 3-0 Eastern Michigan 4-0 Eckerd 10-10
Delta State 5-2 DePauw 16-1 Duke 2-0 East Stroudsburg 1-0 East Connecticut St 0-1 Eastern Illinois 1-0 Eastern Kentucky 3-0 Eastern Michigan 4-0 Eckerd 10-10 Edward Waters 1-1
Delta State 5-2 DePauw 16-1 Duke 2-0 East Stroudsburg 1-0 East Connecticut St 0-1 Eastern Illinois 1-0 Eastern Kentucky 3-0 Eastern Michigan 4-0 Eckerd 10-10 Edward Waters 1-1 Erskine 17-1
Delta State 5-2 DePauw 16-1 Duke 2-0 East Stroudsburg 1-0 East Connecticut St 0-1 Eastern Illinois 1-0 Eastern Kentucky 3-0 Eastern Michigan 4-0 Eckerd 10-10 Edward Waters 1-1 Erskine 17-1 Evansville 1-0
Delta State 5-2 DePauw 16-1 Duke 2-0 East Stroudsburg 1-0 East Connecticut St 0-1 Eastern Illinois 1-0 Eastern Kentucky 3-0 Eastern Michigan 4-0 Eckerd 10-10 Edward Waters 1-1 Erskine 17-1 Evansville 1-0 Flagler 16-6
Delta State 5-2 DePauw 16-1 Duke 2-0 East Stroudsburg 1-0 East Connecticut St 0-1 Eastern Illinois 1-0 Eastern Kentucky 3-0 Eastern Michigan 4-0 Eckerd 10-10 Edward Waters 1-1 Erskine 17-1 Evansville 1-0 Flagler 16-6 Florida 5-14
Delta State 5-2 DePauw 16-1 Duke 2-0 East Stroudsburg 1-0 East Connecticut St 0-1 Eastern Illinois 1-0 Eastern Kentucky 3-0 Eastern Michigan 4-0 Eckerd 10-10 Edward Waters 1-1 Erskine 17-1 Evansville 1-0 Flagler 16-6 Florida 5-14 Florida A&M 21-9
Delta State 5-2 DePauw 16-1 Duke 2-0 East Stroudsburg 1-0 East Connecticut St 0-1 Eastern Illinois 1-0 Eastern Kentucky 3-0 Eastern Michigan 4-0 Eckerd 10-10 Edward Waters 1-1 Erskine 17-1 Evansville 1-0 Flagler 16-6 Florida 5-14 Florida A&M 21-9 Florida International 1-3
Delta State 5-2 DePauw 16-1 Duke 2-0 East Stroudsburg 1-0 East Connecticut St 0-1 Eastern Illinois 1-0 Eastern Kentucky 3-0 Eastern Michigan 4-0 Eckerd 10-10 Edward Waters 1-1 Erskine 17-1 Evansville 1-0 Flagler 16-6 Florida 5-14 Florida A&M 21-9 Florida International 1-3 Florida Southern 9-31
Delta State 5-2 DePauw 16-1 Duke 2-0 East Stroudsburg 1-0 East Connecticut St 0-1 Eastern Illinois 1-0 Eastern Kentucky 3-0 Eastern Michigan 4-0 Eckerd 10-10 Edward Waters 1-1 Erskine 17-1 Evansville 1-0 Flagler 16-6 Florida 5-14 Florida A&M 21-9 Florida International 1-3
Delta State 5-2 DePauw 16-1 Duke 2-0 East Stroudsburg 1-0 East Connecticut St 0-1 Eastern Illinois 1-0 Eastern Kentucky 3-0 Eastern Michigan 4-0 Eckerd 10-10 Edward Waters 1-1 Erskine 17-1 Evansville 1-0 Flagler 16-6 Florida 5-14 Florida A&M 21-9 Florida International 1-3 Florida Southern 9-31
Delta State 5-2 DePauw 16-1 Duke 2-0 East Stroudsburg 1-0 East Connecticut St 0-1 Eastern Illinois 1-0 Eastern Kentucky 3-0 Eastern Michigan 4-0 Eckerd 10-10 Edward Waters 1-1 Erskine 17-1 Evansville 1-0 Flagler 16-6 Florida 5-14 Florida A&M 21-9 Florida International 1-3 Florida Southern 9-31 Florida State 4-23
Delta State 5-2 DePauw 16-1 Duke 2-0 East Stroudsburg 1-0 East Connecticut St 0-1 Eastern Illinois 1-0 Eastern Kentucky 3-0 Eastern Michigan 4-0 Eckerd 10-10 Edward Waters 1-1 Erskine 17-1 Evansville 1-0 Flagler 16-6 Florida 5-14 Florida A&M 21-9 Florida International 1-3 Florida Southern 9-31 Florida State 4-23 Fort Valley State 16-0 Furman 1-1
Delta State 5-2 DePauw 16-1 Duke 2-0 East Stroudsburg 1-0 East Connecticut St 0-1 Eastern Illinois 1-0 Eastern Kentucky 3-0 Eastern Michigan 4-0 Eckerd 10-10 Edward Waters 1-1 Erskine 17-1 Evansville 1-0 Flagler 16-6 Florida 5-14 Florida A&M 21-9 Florida International 1-3 Florida State 4-23 Fort Valley State 16-0 Furman 1-1 Georgetown 1-0
Delta State 5-2 DePauw 16-1 Duke 2-0 East Stroudsburg 1-0 East Connecticut St 0-1 Eastern Illinois 1-0 Eastern Kentucky 3-0 Eastern Michigan 4-0 Eckerd 10-10 Edward Waters 1-1 Erskine 17-1 Evansville 1-0 Flagler 16-6 Florida 5-14 Florida A&M 21-9 Florida International 1-3 Florida Southern 9-31 Florida State 4-23 Fort Valley State 16-0 Furman 1-1

Georgia Southern	34-8 7-2 4-1
High Point	3-0
Illinois Benedictine	31-3
Jacksonville	
Kennesaw State	
Lake Forest (IL)	1-0
Lamar	
Lewis	
Liberty	
Lincoln Memorial	2-1
Livingston	7-6
Longwood	
Louisville	
Louisvine	
Macalester	2-0
Malone	
Maine	
Marion	
Mercer	
Mercer-Atlanta	
Miami (Ohio)	
Milligan	
Millikin	
Mississippi College	9-3
Missouri-St. Louis	2-1
Newberry	9-0
New Haven	
New Orleans	
Norfolk State	
North Alabama	
North Central (IL)	
North Florida	
North Georgia	
Northwestern	1-1
Oglethorpe	11-7
Ohio	
Oral Roberts	
Oregon State	
Otterbein	
Quachita Raptist	
A ADDRESS DESCRIPTION OF THE PROPERTY OF THE P	71

Pembroke State4-3
Phillips0-1
Piedmont25-11
Purdue-Calumet2-0
Quincy6-0
Rollins4-2
Rose-Hulman 22-0
Rose-Huiman22-0
St. Francis (IL)8-3
St. Leo14-10
St. Louis2-0
St. Mary's (MN)4-0
St. Thomas
St. Xavier
Shippensburg7-1
Shorter19-2
SIU-Edwardsville5-2
Slippery Rock1-0
South Florida2-2
SE Missouri State2-0
Southern Tech16-1
Stanford0-1
Stetson
Stetson/-/
Tampa5-11
Taylor1-0
Tennessee4-0
Tennessee Tech0-2
Trinity (IL)7-0
Troy State
110y State
UC-Riverside0-2
USF-St. Petersburg3-0
UT-Martin2-0
UWis-Parkside0-1
C 1715 Tarkside
Vanderbilt1-5
Wake Forest1-0
Washington (MO)1-0
Washington & Lee2-0
West Chester2-1
Westfield State6-3
West Georgia47-27
West Liberty State2-0
West Virginia3-0
Western Carolina1-0
Western Kentucky4-2
Westmar2-0
William Carey0-1
Wofford4-0
Wright State1-1

Welcome to NationsBank.

Welcome to innovative services, banking convenience, and a commitment to the development of Valdosta ... That's NationsBank.

NationsBank[®]

The Power To Make a Difference.

Member FDIC. © 1992 NationsBank Corporation. NationsBank of Georgia, N.A.

Ear, Nose, Throat and Allergy Associates of Valdosta

H. Briggs Smith, M.D. James E. Dennard, M.D.

2910 N. Patterson Valdosta, Georgia 31602 Telephone 244-2562

WAL-MART

ALWAYS THE LOW PRICE ON THE BRANDS YOU TRUST ALWAYS.

BURN'EM VSU BLAZERS

COMPLIMENTS OF

ALLEN, PRITCHEEE & BASSETT CERTIFIED PUBLIC ACCOUNTANTS

James L. Allen, CPA	VSU '65
Thomas C. Pritchett, CPA	VSU '74
John R. Bassett, CPA	
H. Frank Sauls, Jr., CPA	VSU '79
Calloway H. Peddy, Jr., CPA	
Joseph A. Manning, CPA	
M.E. Robinson	VSU '65
W. Bryan Truelove, CPA	VSU '83
Vicky Stripling Dees, CPA	VSU '86
Curtis W. Couch, CPA	
Russell Underwood, CPA	VSU '91
David Campbell, CPA	VSU '89
Mark Lindsey	VSU '87
Wayne Putnal	VSU '92
Huong Nguyen	VSU '93
Salina Pritchett	
Ronald Bennett	VSU '89

405 Tift Avenue • Tifton, Georgia 912-382-6960




GO BLAZERS



The Bigger the Game... The Hotter the Flame!

BLAZER AUTOGRAPHS


THE 1994 BLAZERS




Sitting, L - R: Will Smith, Tony Roy, Brian Garber, Jay Folds, Gene Swift, Paul Senkbeil, Steve Norris, Mike Ward, Jose McGee; Kneeling, L - R: Bryan Shover, Mike Hall, Scott Culp, Scott Utech, Shannon Jernigan, Mickey Weldon, Dwayne Cushman, Warren Sumner, Keith Boggs;

Standing: L - R: David Francis, Joe Chastain, Neill James, Ryan Thrailkill, Scott MacRae, Matt Seymour, Billy Lillis, Barry Roberson, Rob Lanier.

BLAZER BATGIRLS



Sitting, L - R: Heather Smith, Ginny Welch, Joanie Hungerbuhler, Kei McCarthy, Kendra Elliott, Wendy Womack, Jennifer Greely. Standing: L - R: Andrea Cole, Heather Sceales, Bobbie Guillebeau, Tammi Williams, Kari Langley, Brandi Hays, Jennifer Jordan, Betsy Allen.



When you're in a pinch for breakfast, lunch or dinner, go to Hardee's. We load up the Rise 'N' Shine™ Biscuits with everything from country ham and savory sausage to fresh eggs and crispy bacon. And our heavy hitter line-up of thicker, juicier quarter pound* burgers and specialty sandwiches are sure to score with your team. There's never a sacrifice at Hardee's.

Hardees

*Pre-cooked weight.

©1988, Hardee's Food Systems, Inc.