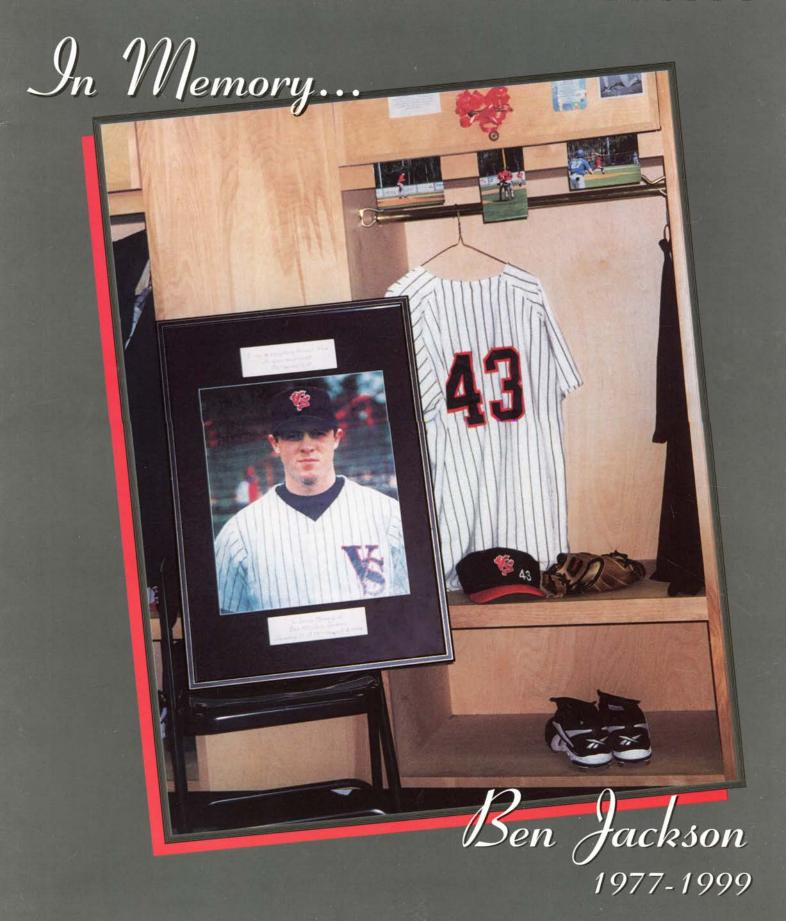
VALDOSTA STATE UNIVERSITY



2000 BLAZER BASEBALL

Head Coach Tommy Thomas

Entering his 33rd season as the outstanding head coach of Valdosta State's Blazer baseball team, Tommy Thomas has enjoyed success gained by very few. In 32 seasons, Thomas-led teams have compiled an overall record of 1061-632, a .627 winning percentage. In 1997, he became only the second NCAA Division II coach to win 1000 games, and his 1061 wins are the most among active Division II coaches.


Twenty-one of his 32 teams have reached post-season play, and eight teams, including the 1995 club, have made it to the national tournament with the 1979 team winning the national championship. As a result, Thomas has been the recipient of numerous individual awards and honors. Following the national title year, he was named National Coach of the Year for NCAA Division II by the American Baseball Coaches Association. On seven occasions he has been named regional coach of the year, once in the NAIA Area V (1969) and five times in the NCAA South Atlantic region (1974, 1977,

1779, 1983 and 1985) and once in the South Central region (1995).

The 59-year-old Valdosta native received the BS degree from Valdosta State, where he was a four-year letterman in baseball from 1959-62, ending his career with a .316 batting average. Thomas, who is single, earned the MST degree from Georgia Southern in 1967.

DIVISION II'S WINNINGEST COACHES

Difficion il o minimator con	OTTEO	
	Years	Wins
1. Tommy Thomas, Valdosta State	32	1061
2. Frank Vieira, New Haven	37	954
3. Jack Smitheran, UC Riverside	30	945
4. Bob Riesener, Montevallo	30	930
5. Gary Grob, Winona State	32	911
6. Joe Roberts, Armstrong Atlantic State	20	836
7. Irish O'Reilly, Lewis	21	832
8. Phil Swimley, UC Davis	34	817
9. Guy Murray, Nebraska-Kearney	32	786
10. Bill Aker, Norther Kentucky	28	779





General Information

Name	. Valdosta State University
Location	Valdosta, Georgia
Founded	1906
Enrollment	8650
President	Dr. Hugh C. Bailey
Colors	Red and Black
Nickname	Blazers
Home Facility	Billy Grant Field (1100)
Conference	Gulf South
National Affiliation	NCAA, Division II
1999 Record 24-3	1 overall, 9-12 in GSC East

Athletic Staff

Athletic Director	Herb Reinhard
Secretary	Debbie Wisenbaker
Faculty Athletic Representa	ative Bobby Tucker
Sports Information Directo	r Steve Roberts
Trainer	Russ Hoff


Baseball Staff

Head Coach	Tommy Thomas
Assistant Coach	Shannon Jernigan
Graduate Assistant	Jarrett Bridges
Baseball Trainer	Lori Howard
Student Trainers . Kristen H	lawkins, Andy Grubbs
Public Address Gre	g McIlvain, Bill Postel

Assistant Coach Shannon Jernigan

Shannon Jernigan, a two-year starting catcher for Valdosta State's 1994 and 1995 clubs who spent two seasons in student and graduate assistant roles, was elevated to the top assistant's position before last season. The 25-year-old Live Oak, Fla., native received his master's degree in 1998 and is a member of VSU's kinesiology and physical education faculty.

Jernigan earned all-conference honors his junior season, hitting .267 and helping the Blazers qualify for the conference tournament. His senior season, he commanded a solid pitching staff which turned in an excellent 3.43 ERA as the Blazers won their first Gulf South Conference championship. That team also won the South Central Regional and returned to the Division II World Series for the first time since 1985, finishing third.




As Thomas's top assistant, Jernigan, who married to the former Jill Vickers, an admissions counselor at VSU, has assumed the lion's share of recruiting duties in addition to the everyday operation of the baseball program. Thomas considers his top aide an integral part of his program and predicts a bright future in the sport.

"Shannon has grown up in this program and will continue to be a tremendous asset," Thomas said. "I have great confidence in his coaching, teaching and recruiting ability. He has unbelievable patience, which makes him a valuable teacher and mentor."

On the Cover

The baseball locker of the late Ben Jackson, tragically killed by a lightning strike while pitching in a summer league game last August, is the subject of this year's cover. The Blazers have dedicated the 2000 season to the memory of Jackson, who would have been a senior. Jackson's portrait hangs in the reception area of VSU's baseball fieldhouse, and his No. 43 will be displayed on players' and coaches' caps. Jackson, a lefthander, compiled a 13-8 record in his three seasons and was expected to be an integral part of the Blazers' 2000 staff.





Jeff Gillis Pitcher 5-11 Senior Acworth, GA



Toby Evans Oufield 5-8 Junior Dunedin, FL




Lance Walker Oufield 6-0 Junior Valdosta, GA




Eddie Rodriguez Infield 5-7 Junior Valdosta, GA



Andy BoutwellPitcher
6-1 Junior Valdosta, GA



Chad Zaniewski Oufield 5-11 Senior West Palm Beach, FL




Ryan Page Second Base 5-9 Junior Middleburg, FL




Blake Wilson Oufield 6-2 Senior Fitzgerald, GA



Eric Stiefel Catcher 6-0 Sophomore Valdosta, GA



Blake Lynn Pitcher 5-11 Sophomore Venice, FL




Truett Taylor Pitcher 6-2 Junior Valdosta, GA



Dustin Hudson First Base 6-1 Junior Waycross, GA

Hometown and High School



Michael Smith Pitcher 6-5 Freshman Valdosta, GA



Pitcher 6-3 Freshman Valdosta, GA

Jason Van Nus



Brent Bailey Pitcher 6-0 Senior St. Simons Island, GA

2000 Blazer Baseball Roster

Bats/Throws Birthday Height Weight Class

Number and Numb	Duto/ Hill 0413	Diffilluly	Holyin	Worgin	oldos Holliotowii dila High collosi
PITCHERS 54 Brent Bailey 34 Jeremy Baisden 20 Brett Bennett 12 Andy Boutwell 1 Jeff Gillis 22 Curt Gilmore 49 Daniel Hall 41 Matt Harrelson 27 Blake Lynn 44 Michael Smith 29 Truett Taylor 46 Jason Van Nus	L-L R-R R-R L-R R-R R-R R-R R-R L-L L-L	6-16-78 4-3-79 2-17-80 7-24-79 12-12-77 12-15-78 6-17-80 7-6-79 11-21-79 7-8-81 6-15-78 7-7-81	6-0 6-1 6-2 6-1 5-11 6-4 6-3 5-11 6-5 6-2	195 190 210 180 190 195 195 200 165 190 180	SeniorSt. Simons Island, GA (Glynn Academy) Junior
CATCHERS 19 Dan Kerrigan 35 Dwight Pope 26 Eric Stiefel	R-R R-R R-R	8-3-78 2-27-78 3-16-80	6-1 5-11 6-0	195 175 195	SeniorSt. Petersburg, FL (Northeast) SeniorAugusta, GA (Westside) SophomoreValdosta, GA (Valdosta)
INFIELDERS 17 Jason Bulger 33 Alex Gray 30 Dustin Hudson 16 Greg Olsen 24 Ryan Page 9 Eddie Rodriguez 39 Scott Simpson 23 Jamie Thomas	R-R R-R L-R R-R R-R S-R R-R	12-6-78 6-9-78 8-23-78 2-18-80 9-8-78 8-30-79 5-8-81 10-24-78	6-4 6-3 6-1 6-0 5-9 5-7 6-2 5-8	210 220 210 185 165 165 180 185	Junior
OUTFIELDERS 37 Kyle Conger 4 Toby Evans 7 Lance Walker 25 Blake Wilson 13 Chad Zaniewski	R-R R-R L-L L-L R-R	10-16-80 12-1-78 5-19-79 11-24-76 10-6-77	6-0 5-8 6-0 6-2 5-11	185 165 185 190 185	FreshmanMoultrie, GA (Colquitt) JuniorDunedin, FL (Dunedin) JuniorValdosta, GA (Valdosta) SeniorFitzgerald, GA (Fitzgerald) SeniorWest Palm Beach, FL (John I. Leonard)



Daniel Hall Pitcher 6-4 Freshman Gainesville, FL



Greg Olsen Infield 6-0 Sophomore Clearwater, FL



Jason Bulger Third Base 6-4 Junior Snellville, GA



Dan Kerrigan
Catcher
6-1 Senior
St. Petersburg, FL




Brett Bennett
Pitcher
6-2 Sophomore
Springfield, GA



Curt Gilmore Pitcher 6-4 Junior Ocala, FL




Jamie Thomas Utility 5-8 Junior Valdosta GA




Alex Gray First Base 6-3 Junior Marietta, GA



Jeremy Baisden
Pitcher
6-1 Junior
Madison, FL




Dwight Pope Catcher 5-11 Senior Augusta, GA



Kyle Conger Oufield 6-0 Freshman Moultrie, GA



Scott Simpson Shortstop 6-2 Freshman Valdosta, GA



Matt Harrelson Pitcher 6-3 Freshman Marietta, GA

41

2000 Outlook...

Valdosta State suffered many losses following 1999's disappointing 24-31 season. Gone is the leading hitter, the career home run leader and five front-line pitchers. However, the most tragic loss was the untimely death of rising senior Ben Jackson, struck down by lightning during a summer game in his hometown of Thomasville.

Blazer head coach Tommy Thomas, beginning his 33rd season, and his team have dedicated the 2000 campaign to Jackson's memory. They'll make it official in a ceremony before the Florida Southern game February 12.

Although Thomas bemoans the loss of his top hitters and pitchers, he won't miss a defense which made 138 errors that led to 101 unearned runs. He believes that defense has been dramatically improved with the addition of three new starters in the infield. Much better team speed has also been added to the equation.

"I'll be terribly disappointed if we're not a much improved defensive club," the veteran mentor said. "And I think with the added speed we'll be more exciting offensively. A big key, as always, is pitching, and with so many new faces the jury is still out."

In addition to the three new starters around the infield, VSU will have two new faces in the outfield to go along with the renovated pitching staff.

The familiarity on the Blazer roster is behind the plate where seniors Dwight Pope (.322) and Dan Kerrigan (.284) return. Like last year, the duo will

platoon. Other returning starters are junior third baseman Jason Bulger (.347, 7 HR, 36 RBI) and senior leftfielder Chad Zaniewski (.335, 34 RBI, 12 SB).

The new? The right side of the infield will consist of highly regarded junior college transfers. Alex Gray (.372 at Young Harris) and Dustin Hudson (.330 at Florida CC-Jax) will play first, and Ryan Page (.333, 30 SB at Florida CC-Jax) will open at second. True freshman Scott Simpson (.515 at state AAAA runnerup Lowndes-Valdosta) won the starting job at shortstop by virtue of an outstanding performance offensively and defensively in the fall. JC tranfer Eddie Rodriguez (.333 at Lake-Sumter CC) is a capable backup at any infield spot.

Junior Jamie Thomas (.289, 6 HR) started 41 games at different positions last season and will be a valuable utility player this year (infield, outfield and pitching). Sophomore Greg Olsen hit .256 in 43 at bats when he filled in at shortstop late last year. This year he'll primarily back up Bulger at third.

Joining Zaniewski in the outfield will be JC transfer Toby Evans (.405 at St. Petersburg) in center and junior speedster Lance Walker (.195 in 41 ABs) in right. Senior Blake Wilson (.289), sophomore Eric Stiefel and freshman Kyle Conger will provide depth.

There is no shortage of arms in the pitching department as Thomas can call as many as 14

players to the hill. The leading returnee is junior Andy Boutwell (4-3, 6.47 ERA, 67 Ks in 56 innings), who threw a no-hitter in his final 1999 start against West Alabama. Senior lefthander Brent Bailey (2-2, 5.23, 2 saves, 58 Ks in 41 innings) will again use a tremendously effective change of pace to anchor the bullpen.

Senior righthander Jeff Gillis (3-2, 7.52) has split his time between the mound and the infield in three VSU seasons. The emphasis this year will be in the pitching department.

Four transfers and five freshmen could be part of the pitching answers. Former Lowndes-Valdosta southpaw Truett Taylor and righthander Jeremy Baisden come in from North Florida JC, and righthander Curt Gilmore was recruited from Pensacola JC. Gilmore was particularly impressive in the fall, allowing no earned runs in 15 innings of work.

The Blazers added sophomore righthander Brett Bennett (Middle Georgia) this semester. Two local freshmen, Lowndes' Jason Van Nus and Valdosta's Michael Smith, round out the staff.

The schedule as always is filled with preseason top 30 teams including Gulf South Conference rivals Alabama-Huntsville, North Alabama and Delta State. Perennial powers Florida Southern, North Florida, Tampa, SIU-Edwardsville, Kennesaw State, Georgia College & State, Columbus State and St. Leo dot the 56-game slate which begins February 4 at home against Albany State.

The Record Book

Individual - Game	
muranuai - dame	
Most ABs	
Most Runs	
David DeMersseman '77 June Munford '83	
Mike White '85	
Mike White, '85 Most Hits 6, Mike Jones, '85	
MIOST HITS	
Most 2Bs	
Seo Torres, '80, June Munford, '83	
Mike Cassala, '88, Darrien Teals, '88	
Tom White '91	
Most 3Bs 2, 9 players tied	
Most HRs	
,,	
Bobby McDonald, '97	
Most HRs: Inning	
Sal Amadeo, '78	
Most TBs	
Bobby McDonald, '97 Most RBIs	
Most RBIs 9. Rob Busch. '85	
Most SBs	
Most Sps	
Most Put Outs	
Most Assists	
Most Errors 4.6 playars tight	
Most IP	
Most Ks	
Perfect Game Leroy Purdy, '70	
No Hittore Eddio Eigher '60	
No Hitters Eddie Fisher, '69 Steve Sorgious, '70, Dan Darden, '74	
Steve Sorgious, 70, Dan Darden, 74	
Dwayne Cushman, '94	
Individual - Season	
Best B.A	
Best Slugging % 839, Cecil Whitehead, '78	
Most AB	
Most AB	
Most Lite 144 Miles Japan 195	
Most Hits	
Most 2Bs 23, JoJo Blaha, '86	
Most 3Bs 8. Dan Darden. '75	
Wood obs	
Most HRs	
Most Extra Base Hits 39, Jojo Blaha, '86	
Most Extra Base Hits	
Most Extra Base Hits	
Most Extra Base Hits	
Most Extra Base Hits 39, JoJo Blana, 86 Kevin Spooner, '85 Most Total Bases 166, Mike Jones, '85 Most RBIs 76, JoJo Blaha, '85 Most BBs (drawn) 91, Richie Johnson, '82	
Most Extra Base Hits 39, JoJo Blana, '86 Kevin Spooner, '85 Most Total Bases 166, Mike Jones, '85 Most RBIs 76, JoJo Blaha, '85 Most BBs (drawn) 91, Richie Johnson, '82 Most SRs 46 Mike White '85 46 Mike White '85 46 Mike White '85 46 Mike White '85 Most SRs 46 Mike White '85 46 Mike White '	
Most Extra Base Hits 39, JoJo Blana, '86 Kevin Spooner, '85 Most Total Bases 166, Mike Jones, '85 Most RBIs 76, JoJo Blaha, '85 Most BBs (drawn) 91, Richie Johnson, '82 Most SRs 46 Mike White '85 46 Mike White '85 46 Mike White '85 46 Mike White '85 Most SRs 46 Mike White '85 46 Mike White '	
Most Extra Base Hits 39, JoJo Blana, '86 Kevin Spooner, '85 Most Total Bases 166, Mike Jones, '85 Most RBIs 76, JoJo Blaha, '85 Most BBs (drawn) 91, Richie Johnson, '82 Most SRs 46 Mike White '85 46 Mike White '85 46 Mike White '85 46 Mike White '85 Most SRs 46 Mike White '85 46 Mike White '	
Most Extra Base Hits 39, JoJo Blana, '86 Kevin Spooner, '85 Most Total Bases 166, Mike Jones, '85 Most RBIs 76, JoJo Blaha, '85 Most BBs (drawn) 91, Richie Johnson, '82 Most SRs 46 Mike White '85 46 Mike White '85 46 Mike White '85 46 Mike White '85 Most SRs 46 Mike White '85 46 Mike White '	
Most Extra Base Hits	
Most Extra Base Hits 39, JoJo Blana, 86 Kevin Spooner, 85 Most Total Bases 166, Mike Jones, 85 Most RBIs 76, JoJo Blaha, 85 Most BBs (drawn) 91, Richie Johnson, 82 Most SBs 46, Mike White, 85 Most Appearances 25, Mike Lee, 92 Most IP 127.1, Jeff Agerter, 83 Most Consecutive Shutout Innings28.2, Jimmy Wall, 177 Most Ks 112, Bryan Shover, 93 112, Bryan Shover, 93 113, Bryan Shover, 93 114, Bryan Shover, 93 115, Bryan Shover, 93 115, Bryan Shover, 93 16, Mike Shover, 93 16, Mike Shover, 93 17, Bryan Shover, 94 17, Bry	
Most Extra Base Hits 39, JoJo Blana, 86	
Most Extra Base Hits 39, JoJo Blana, 86	
Most Extra Base Hits	
Most Extra Base Hits	
Most Extra Base Hits	
Most Extra Base Hits 39, JoJo Blana, 86	
Most Extra Base Hits	
Most Extra Base Hits 39, JoJo Blana, 86 Kevin Spooner, '85 Most Total Bases 166, Mike Jones, '85 Most RBIs 76, JoJo Blaha, '85 Most BBs (drawn) 91, Richie Johnson, '82 Most SBs 46, Mike White, '85 Most Appearances 25, Mike Lee, '92 Most IP 127.1, Jeff Agerter, '83 Most Consecutive Shutout Innings28.2, Jimmy Wall, '77 Most Ks 112, Bryan Shover, '93 Most Ks per 9 innings 12.7, Sam Bowen, '73 Most Wins 13, Jeff Agerter, '82 Most Decisions 17, Jeff Agerter, '82 Most Saves 8, Chuck Beale, '77 Best ERA 0.78, Mike Perry, '64 Most Shutouts 3, 9 players tied	
Most Extra Base Hits	

Most HRs 44, Bobby McDonald, '96-99 Most TBs 445, JoJo Blaha, '84-87 Most RBIs 209, JoJo Blaha, '84-87 Most SBs 91, Sal Amadeo, '77-79 Most Appearances 70, Ted West, '85-88 Most IP 353, Jimmy Wall, '77-80 Most Ks 261, Bryan Shover, '92-A Most Wins 31, Bill Petty, '74-77 Jimmy Wall, '77-80 Best Winning Percentage 950, Kelly Scott, '79-80 Most Saves 11, Chuck Beale, '76-77 Best ERA 1.48, Eddie Fisher, '66-69 Most Shutouts 7, Bill Petty, '74-77
Team - Game Most Runs
Most TBs. 39 vs. Fort Valley State, '83 Most Errors 9 vs. Florida Southern, '89 Most SBs 13 vs. Armstrong State, '68 Most DPs 5 vs. New Orleans, '74 Most Innings 17 vs. David Lipscomb, '68 Team - Season Most Games 71, 1982 Most Wins 49, 1982 Most Consecutive Wins 22, 1983 Best Winning Percentage 804 (45-11), 1980
Most Losses 31, 1989, 1990, 1999 Best Batting Average 343, 1985 Worst Batting Average 216, 1957 Best Slugging Percentage 566, 1985 Most ABs 2261, 1985 Most Runs 620, 1985 Most Runs Per Game 9.8, 1986 Most Times Shut Out 8, 1976 Fewest Runs Allowed Per Game 2.3, 1960 Most Hits 776, 1985 Most 2Bs 144, 1985 Most 3Bs 31, 1985
Most HRs 99, 1985 Most Extra Base Hits 274, 1985 Most Total Bases 1279, 1985 Most RBIs 545, 1985 Most Stolen Bases 179, 1985 Most Double Plays 67, 1985 Best Fielding Percentage 964, 1965 Most Innings Pitched 577.1, 1982 Most Strikeouts 488, 1995 Most Walks 404, 1981 Best ERA 1.45, 1964 Worst ERA 7.36, 1990 Most Shutouts 12, 1973

2000 Blazer Schedule

FEBRUARY	1	
4, Fri.	Albany State	Valdosta3 pm
5, Sat.	Tampa	Tampa, FL 4 pm
6, Sun.	Tampa	Tampa, FL1 pm
8, Tue.	GA SW State	Americus3 pm
10, Thu.	Florida A&M	Tallahassee 3 pm
12, Sat.	Florida Southern	
12, 3at. 13, Sun.	Florida Southern	Valdosta 2 pm Valdosta 2 pm
15, Tue.	Brewton-Parker	Valdosta 3 pm
18, Fri.	Lewis	Mtgmry, AL 5:30 pm
19, Sat.	SIU-Edwardsville	Mtgmry, AL 5 pm
20, Sun.	Florida Southern	Mtgmry, AL3 pm
20, 3un. 22, Tue.	Thomas University	Thomasville5 pm
25-27	Thomas oniversity	momasvine pm
FriSun	NIJEM JEWELERS C	1224
25, Fri.	Barry	Valdosta 4:30 pm
26, Sat.	Delta State	
20, Sat. 27, Sun.	Augusta State	Valdosta 4 pm Valdosta 2 pm
ZI, Juli.	Muyusta State	valuusta 2 piii
MARCH		
2, Thu.	Florida A&M	Valdosta 5 pm
4, Sat.	St. Leo	St. Leo, FL 1 pm
5, Sun.	Valparaiso	Valdosta 1:30 pm
6, Mon.	IUPU-Fort Wayne	Valdosta 3 pm
9, Thu.	St. Leo	Valdosta
10, Fri.	GA College & State	Valdosta 5 pm
13, Mon.	Albany State	Albany3 pm
16, Thu.	Brewton-Parker	Mt. Vernon 6 pm
18, Sat.	Montevallo* (2)	Montevallo, AL 3 pm
19, Sun.	Montevallo*	Montevallo, AL 3 pm
22, Wed.	North Florida	Valdosta 5 pm
25, Sat.	West Florida* (2)	Valdosta 1 pm
26, Sun.	West Florida*	Valdosta 2 pm
28, Tue.	GA SW State	Valdosta 3 pm
29, Wed.	Columbus State	Columbus 3 pm
30, Thu.	Kennesaw State (2)	Kennesaw2:30 pm
JU, IIIu.	Remiesaw State (2)	Keimesaw 2.50 pm
APRIL		
1, Sat.	West Alabama* (2)	Livingston 4 pm
2, Sun.	West Alabama*	Livingston 2 pm
4, Tue.	GA College & State	Milledgeville 5 pm
6, Thu.	Thomas University	Valdosta 5 pm
8, Sat.	AL-Huntsville* (2)	Valdosta 1 pm
9, Sun.	AL-Huntsville*	Valdosta 2 pm
11, Tue.	North Florida	Jacksonville 5 pm
13, Thu.	Armstrong Atl. St.	Valdosta 5 pm
15, Sat.	West Georgia* (2)	Carrollton 1 pm
16, Sun.	West Georgia*	Carrollton 1 pm
18, Tue.	Armstrong Atl. St.	Savannah 3 pm
19, Wed.	Embry-Riddle	Valdosta 7 pm
21, Fri.	Linc. Memorial* (2)	Harrogate, TN Noon
22, Sat.	Linc. Memorial*	Harrogate, TN 1 pm
25, Tue.	Columbus State	Valdosta 6 pm
29, Sat.	North Alabama* (2)	Valdosta 1 pm
30, Sun.	North Alabama*	Valdosta 2 pm
50, 50ii.	Mortin Middullia	γαισσοία
MAY		
4-7	Gulf South Conference	ce Tournament
ThuSun.		ion Winner TBA
Gun South	Conference games	ALL TIMES EASTERN

Blazer Baseball Support Personnel...



Jarrett Bridges Graduate Assistant



Most 2Bs 52, JoJo Blaha, '84-87 Most 3Bs 18, Gene Felts, '71-74 Craig Viers, '75-78

Lori Howard Baseball Trainer



Kristen Hawkins Student Trainer



Andy Grubbs Student Trainer



Greg McIlvain Game Operations



Bill Postel Game Operations



Steve Roberts Sports Information



1999 Final Hitting Statistics

						_						
Name AB Scotty Layfield 53	R 15	H 21	RBI 20	AVG .396	2B 2	3B 0	HR 7	BB 4	K 7	Slug% .830	0B% .439	SB-A 0-1
Danny Antonelli223	52	87	46	.390	25	Ō	8	19	32	.610	.434	5-7
Bobby McDonald219	43	82	53	.374	17	0	11	16	22	.603	.433	3-3
Jason Bulger190	42	66	36	.347	13	2	7	23	51	.547	.417	8-11
Chad Zaniewski215	50	72	34	.335	16	1	4	26	32	.474	.408	12-13
Dwight Pope118	22	38	29	.322	7	0	6	13	17	.534	.398	1-3
Jamie Thomas142	29	41	26	.289	60	2	6	16	28	.486	.356	8-9
Blake Wilson38	7	11	6	.289	3	1	0	4	7	.421	.372	2-2
Dan Kerrigan109	19	31	12	.284	5	0	2	7	22	.385	.345	3-5
Jarrett Bridges 114	13	32	17	.281	7	0	0	4	13	.342	.308	0-0
Doug Dimma25	10	7	5	.280	2	0	1	2	6	.480	.357	4-6
Robbie Camp125	22	33	17	.264	8 7	2	2	6	21	.408	.321	0-1
Chad Parkerson 186	37	48	35	.258		0	1	14	23	.312	.330	6-8
Greg Olsen43	6	11	8	.256	7	0	0	7	11	.419	.358	0-0
Ryan Ferrell30	6	7	7	.233	2	0	1	3	9	.400	.314	0-0
Lance Walker41	10	8	2	.195	2	0	2	5	12	.390	.306	1-1
Eric Stiefel10	2	0	0	.000	0	0	0	2	1	.000	.000	0-1
VSU1922	389	601	354	.313	129	8	60	173	329	.482	.377	54-73
Opponents 1871	433	553	365	.296	104	9	47	309	521	436	403	69-116

1999 Final Pitching Statistics

						,						
Name G	W	L	S	IP	Н	R	ER	BB	SO	ERA	GS	CG
Bobby McDonald2	0	0	0	2	2	2	0	1	0	0.00	0	0
Danny Antonelli16	1	3	4	38	34	26	18	28	63	4.26	2	1
Brent Bailey21	2	2	2	41.1	41	27	24	23	58	5.23	0	0
Scotty Layfield15	4	9	0	80	100	74	53	53	87	5.96	13	3
Andy Boutwell15	4	3	0	55.2	52	43	40	44	67	6.47	11	1
William Whitaker 14	4	7	0	76	86	71	57	48	72	6.75	11	3
Ben Jackson13	1	3	0	52.1	77	63	41	32	46	7.05	9	0
Doug Dimma16	5	2	0	66.1	88	70	52	34	85	7.06	8	3
Jeff Gillis13	3	2	0	26.1	39	29	22	21	21	7.52	1	0
Greg Olsen9	0	0	0	17	25	24	24	20	19	12.71	0	0
VSU55	24	31	6	459.1	553	433	332	309	521	6.51	55	11
Opponents55	31	24	7	460.2	601	389	316	173	329	6.17	55	14

1999 Final Fielding Statistics

				•				
Name C Brent Bailey	PO 2 227 77 295 43 292 55 22 81 10 61 32 24 23 4 7 2 29	A 7 34 2 43 0 40 6 35 5 14 59 11 1 26 4 1 21 32	E 0 3 1 8 2 18 4 4 7 2 11 4 3 6 1 1 3 8	PCT 1.000 .989 .988 .977 .956 .948 .925 .923 .916 .915 .893 .889 .889 .885	DP 2 2 0 4 3 30 2 9 2 0 13 3 0 7 0 0 2 2 6	PB 0 5 0 7 0 0 0 0 0 0 0 0 0 0 0 0 0 0 0 0	SBA 2 39 0 30 0 111 0 6 0 0 122 0 0 3 0 110 110	CSB 3 17 0 24 0 4 0 0 0 0 0 0 12 0 0 8 0 7 5
Jamie Thomas	64 3 24	91 7 91	26 2 24	.856 .833 .827	17 0 9	0 0	10 0 8 0	5 0 4 0
VSU 2046 Opponents 2007	1378 1382	530 524	138 101	. 933 .950	41 52	12 10	69 54	47 19

1999 Scoring by Innings

	1	2	3	4	5	6	7	8	9	XInn	Total	AvPG
Valdosta State	43	52	45	48	26	53	63	32	27	0	389	7.0
Opponents	31	41	48	64	55	82	44	47	21	0	433	7.9

1999 Game Summary

	Record: W-24 L-31 (H	l: 16-15	A: 8-10	6) Gul	f South: 9-12
Date	Opponent Score	RHE	RHE	W L	Pitcher Att
2/8	Tampa 12-18	12-13-5	18-20-1	0 1	Layfield 0-1 351
2/9	Tampa2-7	2-5-4	7-9-0	0 2	Whitaker 0-1 289
2/11	GA Southwestern St 8-10	8-18-3	10-15-0	0 3	Jackson 0-1 282
2/13	at Florida Southern 1-4	1-7-0	4-7-1	0 4	Layfield 0-2 443
2/14	at Eckerd 5-3	5-15-4	3-6-0	1 4	Whitaker 1-1 123
2/16	Albany State 6-1	6-10-2	1-4-0	2 4	Boutwell 1-0 208
2/19	vs Eckerd 9-11	9-16-4	11-12-1	2 5	Layfield 0-3 110
2/20	vs Lewis	12-15-2	1-4-2	3 5	Whitaker 2-1 90
2/21	vs North Alabama 4-2	4-8-0	2-3-2	4 5	Boutwell 2-0 101
2/23	Thomas University 5-7	5-10-4	7-10-3	4 6	Gillis 0-1 259
2/24 2/26	Brewton-Parker 10-2 Presbyterian	10-14-2 12-17-0	2-4-2 4-10-1	5 6 6 6	Dimma 1-0 193 Layfield 1-3 396
2/27	Eckerd	8-13-2	7-8-1	76	Bailey 1-0 496
2/28	Florida Southern 11-19	11-12-0	19-23-2	7 7	Bailey 1-1 552
3/2	at GA College & St 14-10	14-12-1	10-12-6	8 7	Gillis 1-1 102
3/4	at GA Southwestern St 4-14	4-11-1	14-15-0	8 8	Dimma 1-1 103
3/6	SIU Edwardsville 4-8	4-13-4	8-11-4	8 9	Layfield 1-4 172
3/6	IUP Fort Wayne 2-7	2-10-3	7-7-1	8 10	Whitaker 2-2 255
3/7	SIU Edwardsville 6-3	6-13-2	3-7-0	9 10	Boutwell 3-0 232
3/8	at Florida A&M 5-10	5-10-4	10-9-2	9 11	Antonelli 0-1 54
3/9	IUP Fort Wayne 16-7	16-16-2	7-13-2	10 11	Dimma 2-1 178
3/11	at St. Leo 6-7	6-9-4	7-11-1	10 12	Gillis 1-2 100
3/13	Alabama-Huntsville* 5-10	5-12-3	10-9-2	10 13	Layfield 1-5
3/13	Alabama-Huntsville* 3-11	3-7-4	11-8-1	10 14	Boutwell 3-1 326
3/14	Alabama-Huntsville* 10-17	10-15-0	17-18-2	10 15	Whitaker 2-3 194
3/17	Florida A&M	11-12-1	6-12-2	11 15	Jackson 1-1 188
3/18	Columbus State 7-8	7-13-4	8-10-2	11 16	Dimma 2-2 219
3/20	at West Georgia* 8-4	8-14-2	4-6-2	12 16	Layfield 2-5 162
3/20	at West Georgia* 2-4	2-7-0	4-5-2	12 17	Boutwell 3-2 115
3/21	at West Georgia* 6-14	6-10-5	14-14-1	12 18	Whitaker 2-4 101
3/23	at Thomas University 4-7	4-8-6	7-12-2	12 19	Jackson 1-2 85
3/25	at North Florida 7-19	7-6-2	19-18-1	12 20	Whitaker 2-5 194
3/27	Lincoln Memorial* 0-7	0-4-9	7-8-0	12 21	Layfield 2-6
3/27	Lincoln Memorial* 4-3	4-8-2	3-9-3	13 21	Bailey 2-1 335
3/28	Lincoln Memorial* 8-7	8-10-4	7-9-4	14 21	Dimma 3-2 221
3/30	St. Leo 12-13	12-16-4	13-19-4	14 22	Antonelli 0-2 181
4/2	at North Alabama* 1-15	1-8-3	15-12-2	14 23	Layfield 2-7 240
4/2	at North Alabama* 6-7	6-9-2	7-8-2	14 24	Antonelli 0-3 240
4/3	at North Alabama*13-18	13-13-3	18-18-3	14 25	Whitaker 2-6 233
4/5	at Albany State 8-13	8-7-6	13-10-4	14 26	Jackson 1-3 100
4/6	GA College & State 8-9	8-10-1	9-7-2	14 27	Bailey 2-2 216
4/8	at Columbus State 10-3	10-16-0	3-6-2	15 27	Whitaker 3-6 132
4/10	Montevallo* 5-7	5-10-1	7-14-2	15 28	Layfield 2-8 195
4/10	Montevallo* 12-10	12-10-5	10-9-2	16 28	Gillis 2-2 261
4/11	Montevallo*	7-9-2	6-14-1	17 28	Dimma 4-2 217
4/13	at Brewton-Parker 17-7	17-14-3	7-8-5	18 28	Gillis 3-2 100
4/15	Armstrong Atlantic St 6-0 at West Florida* 7-5	6-10-0 7-11-2	0-5-3	19 28	Whitaker 4-6 165
4/17	at West Florida* 3-4		5-9-2	20 28	Antonelli 1-3 155
4/17 4/18	at West Florida* 2-14	3-5-1 2-7-2	4-6-0 14-17-1	20 29 20 30	Layfield 2-9 155 Boutwell 3-3 163
4/10	North Florida 5-4	5-10-1	4-8-1	20 30	Layfield 3-9 223
4/22	at Armstrong Atlantic St 1-7	1-7-2	7-8-1	21 30	Whitaker 4-7 103
4/24	West Alabama* 12-0	12-14-1	0-0-3	22 31	Boutwell 4-3 216
4/24	West Alabama* 8-4	8-10-3	4-6-1	23 31	Dimma 5-2 255
4/25	West Alabama* 9-8	9-12-1	8-11-4	24 31	Layfield 4-9 302
		V 12 1	V 11 7	VI	
* Gulf South Conference games					