

1983 SCHEDULE

DATE	OPPONENT	SITE	TIME
Sept. 10	Mississippi College#	Valdosta	7:00 p.m.
Sept. 17	Troy State#	Troy, Ala.	7:00 p.m.
Sept. 24	Savannah State	Valdosta	7:00 p.m.
Oct. 1	Central Florida	Orlando, Fla.	7:30 p.m.
Oct. 8	Delta State#	Valdosta	7:00 p.m.
Oct. 15	Jacksonville State#	Valdosta	7:00 p.m.
Oct. 22	West Georgia#	Columbus	7:00 p.m.
Oct. 29	North Alabama#	Florence, Ala.	7:00 p.m.
Nov. 5	Kentucky State	Valdosta	7:00 p.m.
Nov. 12	Livingston#	Livingston, Ala.	7:30 p.m.
Nov. 19	Georgia Southern	Valdosta	7:00 p.m.

# Gulf South Conference Game All Times Local



## **Contents**

1983 ScheduleInside Front Cover
Contents/General Information 1
Media Memo 2
Staff Directory 3
Valdosta State Information 4
President 5
Athletic Director 5
Coaches 6
Road Schedule and Information13
All Conference Teams14
1982 Final Standings/Pre-Season Poll 15
Blazer Roster16
1983 Outlook19
Player Profiles20
VSC Opponents32
VSC Final Statistics/Records44
Gulf South Records52
Media Outlets/Blazer Voice Inside Back
Composite Schedule Back Cover

# General Information

Name	. Valdosta State College
Location	Valdosta, Georgia
Founded	1906
Enrollment	5700
President	Dr. Hugh C. Bailey
Colors	Red and Black
Nickname	Blazers
Stadium	Cleveland Field
1	11,738
	Gulf South
	NCAA, Division II
Last Year's Reco	rd 5-5-1, 2-4

#### **Telephones**

Jim Goodman Head Coach Office: (912) 247-3525 Home: (912) 242-5564

Steve Roberts, SID Office: (912) 247-3317 Home: (912) 244-6560

# To the Working Media...

This copy of the 1983 Valdosta State football guide has been assembled with you in mind. We hope it will be helpful in your coverage of Blazer football.

Cleveland Field, the football home of the Blazers, is topped on the South side by a pressbox with adequate seating on the lower level for about 12 writers. Broadcasters and photographers will use the upper level. Our pressbox staff will supply you with complete statistical information. Drinks will be available.

Pressbox Coverage: Admittance to the pressbox will be granted only to authorized persons with pressbox tickets for that specific game. Tickets must be reserved in advance with Sports Information Director Steve Roberts. Newspaper press passes will not be honored. Each ticket will carry a seat assignment and will entitle the authorized staff member to the full courtesies of the pressbox. Pressbox tickets are non-transferable. Spouses, dates and non-workers are not permitted in the pressbox.

Photo Coverage: Photographers wanting pressbox space will need a pressbox ticket. The ticket will be for standing room on the upper level. Sideline passes will be issued to authorized personnel representing news media on the field and must be displayed at all times. No free-lance photographers will be admitted on the sidelines.

Radio Coverage: A modular plug will be provided for the official broad-cast team of the opponent for each game. Broadcasters will be assigned in the upper level and should obtain permission and pressbox reservations in advance from Sports Information Director Steve Roberts. Gulf South Conference opponents are provided the phone line at no charge. Other opponents are charged a \$50 fee. The visiting radio phone number is (912) 247-7277. Other radio crews wanting to broadcast must contact Steve Roberts to find out if space is available.

Picking Up Credentials: Pressbox and sideline passes will be mailed if requests are received at least two weeks prior to the game. After that, passes will be held at the Will Call Table near the Southwest ticket booth at Cleveland Field. The passes will be at the Will Call Table after 5:30 p.m. on game days.

Telecopier/Telephones: Three telephones will be available in the pressbox for your convenience. A Xerox 400-I telecopier will be available in the physical education complex is you plan to file copy by telecopier. See Steve Roberts in advance if you plan to use the telecopier.


## Football Staff

Hand Cooch	lim Goodman
Head Coach	
Alma Mater	Florida, 1973
Collegiate Record	5-5-1, 1 year
Office Phone	(912) 247-3525
Home Phone	(912) 242-5564
Best Time to Call	Mornings
Assistant Coaches	
Jim Berryman	Defensive Coordinator
Larry Nesler	Offensive Coordinator
Kenneth Hand	Linebackers
Cliff Fussell	Offensive Line
Tommy Macon	Receivers, Tight Ends
Ted Suttle	Defensive Ends
Eric Schumann	Defensive Secondary
Calvin Rackley	Defensive Line
Athletic Director	
Trainer	Jim Madaleno
Sports Information Director	Steve Roberts
Sports Information Director	Dr. Mack Greer

## Athletic Staff

Position—Name	Telephone	(Area 912)
	Office	Home
Faculty Athletic Chairman — Dr. Joe Gore	247-3310	242-3462
Athletic Director — Bill Grant	247-3317	244-1403
Assistant — Steve Roberts	247-3317	244-6560
Secretary — Kathie Gardner	247-3317	244-7247
PE/Athletics Acting Department Head — Bill Grant	247-3317	244-1403
Secretary — Nancy Sellers	247-3317	
Baseball — Tommy Thomas	247-3317	242-2577
Basketball (Men) — James Dominey	247-3317	242-0752
Assistant — Bobby Tucker	247-3317	794-3649
Basketball (Women) — Charles Cooper	247-3317	242-2366
Cross Country — Dr. Jay Whitesell	247-3245	242-6206
Football — Jim Goodman		242-5564
Golf — Bill Grant	247-3317	244-1403
Physician — Dr. Mack Greer	247-3238	247-0054
Softball — Open		
Tennis — John Hansen	247-3317	244-4790
Trainer — Jim Madaleno	247-3317	247-1018
Ticket Manager — Kathie Gardner	247-3317	244-7247
Blazer Club Executive Director — Ellis Pope		247-0769

Please display your Press Credentials at ALL Times



#### About Valdosta State

Valdosta State College, which first opened its doors to students January 2, 1913 as the South Georgia State Normal College for young ladies, is a

multi-purpose, senior unit of the University System of Georgia.

The beautiful, south Georgia college offers undergraduate degree work leading to the Associate in Applied Science, the Associate of Arts, the Bachelor of Arts in 13 major programs and the Bachelor of Science in six major programs. It offers the Bachelor of Science in Criminal Justice, the Bachelor of Science in Nursing, the Bachelor of Science in Education in 10 major programs, the Bachelor of Business Administration in six major programs, the Bachelor of Fine Arts in six major programs, and the Bachelor of Music in two major programs.

Graduate degrees offered are the Master of Education in eight major programs, the Master of Arts with majors in English, history and mathematics, the Master of Science with majors in psychology and sociology, the Master of Business Administration, the Master of Music Education and

the Education Specialist in five major programs.

A special act of the Georgia Legislature established the institution of higher learning in 1906. It was not until 1911, however, that the state appropriated \$30,000 for one building and equipment. The city of Valdosta, enthused over the idea of having a college in their city, gave a campus of 60 acres and \$50,000 in money. In 1912, the future of the institution was assured when the Legislature granted it adequate annual appropriation for maintenance. In 1922, the school's name was changed to Georgia State Womans College and a four-year program leading to the bachelor's degree was authorized. In 1950, the Board of Regents made the college coeducational and also changed the name to Valdosta State College.

#### President

#### Hugh C. Bailey

Valdosta State athletics was the beneficiary of unparalleled support when Dr. Hugh C. Bailey became the college's sixth president on July 1, 1978.

The 54-year-old Berry, Ala., native has been instrumental in the tremendous advances VSC has made in the last four years in its total athletic program. His latest contribution has been the enthusiasm with which he has supported the introduction of football to the campus.

Dr. Bailey considers athletics to be an integral part of the overall picture of Valdosta State and stays completely informed concerning developments in the entire athletic

program.

Dr. Bailey came to VSC from Francis Marion College in Florence, S.C., where he was vice president for academic affairs and dean of the college. He went to Francis Marion from Samford University in Birmingham where he joined the faculty of the Department of History and Political

Science in 1953. He was at Samford for 22 years, the last five as Dean of the College of Arts and Sciences.

He earned the A.B. degree from Samford in 1950 and his master's and Ph.D. degrees from the University of Alabama in 1951 and 1954 respectively.

He is a member of numerous civic and professional organizations and has published more than 25 articles in various professional journals. He is also the author of six books.

Dr. Bailey is married to the former Ahleida Joan Seever of Mobile, Ala., and has two daughters,

Debra Jane and Laura Joan.



#### Athletic Director Bill Grant

Bill Grant, in his 25th year at Valdosta State College, has been the school's athletic director since 1970 and in that capacity handles the business affairs of the athletic department.

A native Valdostan, Grant coached baseball at VSC for eight years and directed the 1965 team to the school's first conference title. He turned over the baseball job to Tommy Thomas in 1968. In addition to his teaching duties in the physical education department, he is also the school's golf coach. He is an avid golfer, playing the game to a onehandicap.

An outstanding high school athlete at Valdosta High School, Grant was the quarterback on the undefeated 1948 team which won the state championship. He received a scholarship to the University of Georgia to play football, but a broken ankle early in his sophomore year curtailed a promising college career.

Grant received the B.S. degree from Georgia, and after four years in the Air Force, he attended George Peabody College in Nashville, Tenn., where he received the Master of Arts degree in 1958. He coached at Valdosta High for two years before joining the VSC faculty.

Grant is married to the former Susan Mercer of Moultrie and lives a two-iron from the college's new physical education complex.



# Head Coach Jim Goodman

He's glad he came. He accomplished more than anybody had a right to expect in his first year on the job. But he wasn't satisfied with his first year's work.

Jim Goodman in the late fall of 1981 accepted the tremendous challenge of starting an intercollegiate football program at Valdosta State. Less than 10 months after he came on the job, he sent a group of inexperienced players onto the field against a veteran Mississippi College team.

The Blazers lost that game, 28-13, but the team served notice with its hard-nosed style of play that it didn't intend to be a doormat of the Gulf South Conference. That was verified the next week when the upstart Blazers stunned GSC foe Troy State, 24-21, in Valdosta to the delight of 9300 first time fans.



As the newspaper account of the game stated: "The football Blazers took their act to the Valdosta community, and they were accepted."

As the season progressed, Goodman and his club rode the waves of ecstacy and agony. And when the first season was history in late November, the final ledger read 5-5-1. It was indeed a much better record than anybody had predicted. But Goodman wasn't satisfied.

Jim Goodman is a winner, and while he agreed with the media that it would be tough to win a game in his first year, he constantly told his players that he expected to win every game. He worked extremely hard. He worked his young coaching staff extremely hard. He worked his players extremely hard. The results were very satisfying, but Goodman wasn't satisfied.

"Yes, we have a great deal to be proud of from our first year," Goodman said. "But we have so far to go before we're a quality football team in the Gulf South Conference. We started out crawling and we learned to walk last year. We even ran on occasion. We've got to remember how we ran because to keep up in this league you've got to run flat out all the time."

Goodman has not stood still since he arrived on the Valdosta State scene in December 1981. He is an excellent recruiter and a sound organizer. He has hired excellent coaches and has been given first class facilities by a most supportive administration.

Valdosta State's decision to enter the Gulf South Conference was a sound one, Goodman believes, even though it makes the initial challenge even greater. "Being in a conference is a big plus in every area," he said. "It's a very tough league in all sports and especially tough in football."

Goodman, who celebrated his 31st birthday in May, has packed a lot of experience in 10 years of coaching. He graduated from the University of Florida in 1973 and began his coaching career at Vanguard High School in Ocala, Fla., where he was an assistant for two years. He received his master's degree from the University of North Alabama and coached there from 1976-79, directing the junior varsity to two undefeated seasons.

He became head coach and athletic director at Marion Military Institute (an Alabama junior college) in 1979 and led his two teams to 8-3 and 8-2 records. His first team won the Wool Bowl in Roswell, N.M., and finished 14th in the final junior college national poll. His second team was ranked 12th in the last juco poll.


Goodman joined the Air Force Academy staff in the spring of 1981, coaching receivers and coordinating the passing game during spring drills. In the fall of 1981 he coached the outside linebackers before becoming the first Valdosta State football coach in December of that year.


Goodman and his wife Jennie, who is a registered pharmacist, are the parents of two children, Jeff, 5 and Nancy, 2.














# Defensive Coordinator Jim Berryman

Jim Berryman was given a clear cut assignment when he came on the job last spring — build a competitive defensive unit by Sept. 10, 1983. That's the date of the opening game this fall, and Berryman faces a tough challenge.

The Blazers' young defenders were at the bottom in most defensive statistics in 1982, but some progress was made. The defense received much of the recruiting attention, and Berryman inherited a solid nucleus on which to begin construction of a respectable stop 'em crew.

Berryman, 32, came to Valdosta State from Troy State where he had worked with the offensive line for three years. He was a successful high school coach at McAdory High School in Birmingham, leading the 1979 team to the school's only undefeated regular season.



Berryman was an all-American offensive tackle at Livingston University in 1972 and played on the 1971 national championship team and the 1972 runner-up. He graduated from Livingston in 1972 and received his master's degree in physical education that same year.

A Birmingham native, Berryman is married and he and his wife Patsy have two children, Jillian, 4, and Jay, 1.

# Offensive Coordinator Larry Nesler

Moving the football was seldom a problem for the 1982 Blazers, and a major reason for VSC's offensive success was offensive coordinator Larry Nesler.

Valdosta State's passing game quickly gained a feared reputation among Blazer opponents, and at the season's end VSC had tied or broken 10 passing and pass receiving records.

While Nesler was justly proud of the Blazers' aerial attack last season, he wants his offense to become more balanced in 1983 and spent many hours in spring drills toward that end.

The Booneville, Miss., native came to Valdosta State in the spring of 1982 from Northeast Louisiana University

where he coached for two seasons. Before going to NLU he coached the defensive backs at Northeast Mississippi Junior College for two seasons.

In addition to his coaching and recruiting chores, Nesler also is an instructor in the physical education department.

Nesler, 26, is a graduate of the University of Mississippi and received his master's degree from Northeast Louisiana. He is single.



#### Defensive Ends. Linebackers Kenneth Hand

Kenneth Hand spent much of the 1982 season working with a defensive secondary which because of injuries and position shifts changed from week to week.

As a result the Blazer secondary never found the consistency which is so vital to those positions. But by the season's end, Hand could be very happy with the play of two freshmen who had been thrown into battle before they were ready and survived. Cornerback Jimmy Francis and safety Timmy Massey were playing outstanding defense by the end of the year, and Francis was a second team allconference selection.

This season Hand will work with the defensive ends and linebackers as Valdosta State seeks to improve a much maligned 1982 defense.

Hand, 31, is a Griffin native who joined the Blazer staff in June of 1982, coming from Enterprise, Ala., where he coached the defensive secondary at Enterprise High School for three seasons.

He received his bachelor's and master's degrees from Livingston University and coached there for two seasons.

Hand and his wife Phyllis have one daughter, Laura Faye.



#### Offensive Line Cliff Fussell

One of the most pleasant surprises form 1982 was the outstanding play of the offensive line, especially from a pass protection standpoint.

The man behind that forward wall was Cliff Fussell, an extremely tough taskmaster on the practice field who has the ability to get the most from his players.

Fussell was fortunate in that injuries were not a serious problem during the year and he was able to keep basically the same group working together. And the results were excellent. Junior tackle Mark Catano was a second team allconference choice and was a Kodak all-American in the college division, becoming Valdosta State's first football all-American.

A native of Ocilla, Fussell played college football at the

University of Southern Mississippi where he received his bachelor's degree. He did some graduate work at Auburn and completed work on his master's at VSC last spring.

Fussell, 30, has been offensive coordinator and strength coach at three Alabama high schools since 1975. In addition to his coaching and recruiting duties, he coordinates the off-season weight program for the football team.

He is single.



# Defensive Line Calvin Rackley

Calvin Rackley's first real taste of college coaching was a bit frustrating last season as he watched one defensive lineman after another go down with injuries serious enough to limit or prohibit playing time. Consequently he was forced to play musical chairs at the down linemen positions much of the year.

A good recruiting year and some position shifts have given Rackley more to work with, and he saw reason for more optimism during spring drills.

Rackley, a native of Camilla, played college football at Marion Military Institute where he was a junior college all-American at defensive tackle, and at Jacksonville State where he was a member of two national playoff teams.



He was a student coach at Jax State in the spring of 1982 before coming to Valdosta State in time for fall practice last year. He received his undergraduate degree in health and recreation from JSU and is working on his master's at VSC.

Rackley, 23, was married on the weekend of the VSC-Jacksonville State game last fall. His wife Wendy is a makeup consultant.

# Secondary Eric Schumann

Eric Schumann joined the VSC staff in time for spring practice last year and turned his attention to the young Blazer secondary which had its problems in 1982.


Those positions look much improved for 1983 due to experience and some solid recruits, and Schumann expects capable play out of the secondary, especially at the corners where he is primarily assigned.

Schumann, 28, brings a solid background to VSC, having played four years as a defensive back at Alabama. During his stay the Tide won four Southeastern Conference championships and one national title.

The Blue Island, Ill., native began his coaching career at McAdory High School in Birmingham where he worked

with receivers and the defensive secondary for four years. Last season he was at Troy State where he coached the outside linebackers.

Schumann, who is single, has received both his bachelor's and master's degrees from Alabama and is doing additional graduate work at Valdosta State.



#### Tight Ends, Receivers Tommy Macon

Tommy Macon had a good year in 1982, coaching the receivers in Valdosta State's pass oriented offense. Eight different tight ends and wide receivers caught passes last season as Macon used all of the talent at his disposal.

The Blazers' top two catchers, wide receivers Carl Armstrong and Kelvin Sheppard, caught 92 balls between them, 12 for touchdowns. Armstrong was a first team allconference selection after catching 61 passes for 1028 yards, both new GSC records.

Macon came to Valdosta State in January 1982 from Opelika High School in Alabama where he coached basketball and the defensive secondary in football for three seasons.

The Dalton native was a standout performer at Jackson-

ville State University where he started at strong safety in 1977 and 1978 and at defensive end in 1979. The 1977 team lost the national championship game in the Pioneer Bowl, and Jacksonville State won the GSC title all three years Macon was a starter.

Macon, 26, graduated from JSU in 1979 and completed work on his master's degree as VSC last spring. He is single.



The newest addition to the Blazer coaching staff is 26-year-old Ted Suttle, a former standout tight end at Troy State where he was a member of the 1976 Gulf South Conference championship team.

Suttle comes to VSC from Jess Lanier High School in Bessemer, Ala., where he coached the offensive line and the kicking game in football for two seasons.

An all-round athlete, Suttle played football, basketball and baseball at Foley (Ala.) High School, making all-county and all-region teams in all three sports.

Suttle has a big responsibility this season, rebuilding the Blazers' defensive end corps which was a weak link in the defensive scheme in 1982.

A 1980 graduate of Troy State, Suttle is married to the former Theresa Jerkins of Atmore, Ala., also a Troy State graduate. He is working on his master's degree at Valdosta State.






#### Athletic Trainer Jim Madaleno

An added bonus that the new football program at Valdosta State gave the entire athletic program was a fulltime athletic trainer. Before football, the various sports had to rely on students or coaches to handle the important training chores. Now Valdosta State has Jim Madaleno, a fully certified athletic trainer who has proven himself invaluable to the total athletic program.

Madaleno came to VSC in time for spring practice in 1982 and has since instituted and excellent training program. He maintains and staffs two fully equipped training rooms, one in the football complex and another in the physical education complex. He has recruited a very capable staff of student trainers and teaches a course in athletic training as a part of the physical education curriculum.



Before coming to VSC, Madaleno was an assistant trainer at Florida State University, working primarily with football. The Dearborn, Mich., native graduated from Michigan State University where he was a student trainer for four years.

He received a graduate assistantship to Florida State and earned his master's degree in movement science in 1981. Madaleno, 25, is single.

#### Staff Assistants



John Lampert STUDENT TRAINER



Larry Lampert **EQUIPMENT MANAGER** 



James Gamber STUDENT TRAINER



#### Blazers on the Road

Game 2 **Troy State** Sept. 17, 7 p.m. (CDT)

Leave: Friday, Sept. 16 Pre-Game Headquarters: Holiday Inn, Troy, Ala. (205) 566-1150

Return: Sept. 17 (after game) Travel Time: 4 hours (200 miles)

Game 4 Central Florida Oct. 1, 7:30 p.m. (EDT)

Leave: Friday, Sept. 30 Pre-Game Headquarters: Ramada Inn Court of Flags, Orlando, Fla. (305) 351-3340 Return: Oct. 1 (after game) Travel Time: 4 hours (200 miles)

Game 7 West Georgia in Columbus Oct. 22, 7 p.m. (EDT)

Leave: Friday, Oct. 21 Pre-Game Headquarters: Martinique Quality Inn, Columbus (404) 322-6641 Return: Oct. 22 (after game) Travel Time: 3 ½ hours (170 miles)

Game 8 North Alabama Oct. 29, 7 p.m. (CDT)

Leave: Friday, Oct. 28 Pre-Game Headquarters: Holiday Inn, Sheffield, Ala. (205) 381-4710

Return: Oct. 29 (after game) Travel Time: 8 hours (400 miles)

Game 10 Livingston Nov. 12, 7:30 p.m. (CST)

Leave: Friday, Nov. 11 Pre-Game Headquarters: Holiday Inn, Selma, Ala. (205) 872-0461 Return: Nov. 12 (after game) Travel Time: 7½ hours (370 miles)

## Pre-Season All-Conference Team

		<b>OFFENSE</b>			
Position	Player	School	Class	Height	Weight
Tight End	Rusty Fuller	Jacksonville State	Senior	6-1	215
Tackles	Mark Catano	Valdosta State	Senior	6-4	255
	Dexter Rutherford	North Alabama	Junior	6-5	260
Guards	Chris Ray	Jacksonville State	Senior	6-1	235
	Mike Rollins	North Alabama	Senior	6-1	225
Center	Wayne Frazier	Mississippi College	Senior	6-2	245
Ouarterback	Rusty Towery	North Alabama	Senior	6-3	185
Running Backs	Reginald Goodloe	Jacksonville State	Senior	5-5	165
	Clarence Johnson	North Alabama	Junior	5-8	150
Wide Receivers	Tony Champion	Tennessee-Martin	Junior	6-2	175
	Carl Smith	Troy State	Senior	5-9	170
Kicker	Chris Hobbs	Jacksonville State	Junior	5-9	150
		DEFENSE			
Position	Player	School	Class	Height	Weight
Ends	Kyle McGovern	Jacksonville State	Junior	6-2	215
	Gary Bradshaw	Troy State	Senior	6-3	225
Tackles	Dean Sanders	North Alabama	Junior	6-5	230
	Alvin Wright	Jacksonville State	Senior	6-2	260
Nose Guard	Leonard Jackson	Livingston	Senior	5-11	260
Linebackers	Lenny Parker	Valdosta State	Junior	6-0	190
	Gary Ihnen	Tennessee-Martin	Senior	5-10	190
Backs	Ralph Battle	Jacksonville State	Senior	6-2	195
	Paul Meyerchick	Mississippi College	Senior	6-1	195
	Donnie Arnold	Troy State	Senior	6-0	170
	Rod Brooks	North Alabama	Senior	6-1	180
Punter	Harlow Fikes	North Alabama	Sophomore	6-0	180

# 1982 All-Conference Team

Position	Player	School	Class	Height	Weigh
Tight End	Rusty Fuller*	Jacksonville State	Junior	6-1	215
Tackles	Hubert Hurst*	Livingston	Senior	6-4	260
Tuckies	James Jones	Trov State	Senior	6-3	255
Guards	Chris Rav*	Jacksonville State	Junior	6-1	235
Guaras	Mike Rollins	North Alabama	Junior	6-1	225
Center	Don Smith	North Alabama	Senior	6-2	240
Quarterback	Ed Lett*	Jacksonville State	Senior	5-10	200
Running Backs	Major Everett*	Mississippi College	Senior	5-11	205
realining Ducks	Johnny Shepherd*	Livingston	Senior	5-10	185
Wide Receivers	Carl Armstrong*	Valdosta State	Sophomore	6-4	200
Wide Receives	Mike Gilley	North Alabama	Junior	6-3	218
Kickers	Chris Hobbs	Jacksonville State	Sophomore	5-10	150
		DEFENSE			
Position	Player	School	Class	Height	Weigh
Ends	Mike Ricker*	Mississippi College	Senior	6-3	235
	Ron Harris	North Alabama	Senior	6-0	205
Tackles	Charles Martin	Livingston	Senior	6-4	275
	Ted Watson	Jacksonville State	Senior	6-2	235
Nose Guard	Mitchell Price	Livingston	Senior	6-3	255
Linebackers	Frank Condon*	North Alabama	Senior	6-1	210
	Warren Conway	Mississippi College	Senior	5-11	230
Backs	Ralph Battle*	Jacksonville State	Junior	6-2	195
	Paul Meyerchick*	Mississippi College	Junior	6-1	195
	Rod Brooks	North Alabama	Junior	6-2	180
	Wilbur Myers	Delta State	Senior	6-1	195
Punter	Gregg Lowery*	Jacksonville State	Senior	6-1	190

#### **Gulf South Conference**

# Final 1982 Standings

Team	GSC	Pct.	PF	PA	OverallPct.	PF	PA
Jacksonville State	7-0	1.000	303	127	10-2-0 .833	413	221
Mississippi College	6-1	.857	187	110	8-3-0 .727	300	173
North Alabama	4-3	.571	184	112	7-3-0 .700	284	138
Delta State	3-4	.429	155	134	6-4-0 .600	244	176
Livingston	3-4	.429	86	146	6-4-0 .600	172	166
Valdosta State	2-4	.333	77	193	5-5-1 .500	230	298
Troy State	2-5	.286	157	165	2-8-0 .200	177	220
Tennessee-Martin	0-6	.000	56	218	5-6-0 .455	152	266

#### Pre-Season Polls

#### Coaches Poll\*

- 1. North Alabama, 54 (5)
- 2. Jacksonville State, 52 (3)
- 3. Troy State
- 4. Mississippi College, 37
- 5. Delta State, 33
- 6. Tennessee-Martin, 25
- 7. Livingston, 23
- 8. Valdosta State, 19

#### SIDs Poll

- 1. Jacksonville State, 56 (3)
- 2. North Alabama, 55 (3)
- 3. Delta State, 43 (2)
- 4. Mississippi College, 39 (1)
- 5. Livingston, 33
- 6. Troy State, 30
- 7. West Georgia, 28
- 8. Valdosta State, 26
- 9. Tennessee-Martin, 14
- \* West Georgia had not been formally admitted to the conference when coaches voted.



## When the Blazers Want the Ball

(Alphabetical Order By Class)

ENDS	CLASS	HT.	WT.	LETTERS	HOMETOWN/HIGH SCHOOL
Anthony Newsome	Junior	6-0	190	0	Gainesville, FL/Gainesville
John Turley	Junior	5-11	195	0	Morristown, TN/Morristown East
Vince Capece	Sophomore	6-1	210	1	Tallahassee, FL/Leon
Derrick Dawson	Sophomore	5-10	185	0	St. Marys/Camden Co.
Willie Jefferson	Sophomore	6-1	225	1	Jasper, FL/Hamilton Co.
Earl Johnson	Freshman	6-3	225	0	Jacksonville, FL/Bishop Kenny Miami, FL/Killian
Cliff Lee	Freshman	6-0	200	0	Brunswick/Brunswick
Keith Reddings	Freshman	6-1 6-0	210 190	0	Valdosta/Valdosta
James Robinson Jerome Smith	Freshman Freshman	6-2	205	0	Hinesville/Bradwell Inst.
Jessie Tuggle	Freshman	6-0	200	ŏ	Griffin/Griffin
Jessie Taggie					
TACKLES					
Elson Bolar	Junior	6-1	235	0	Daphne, AL/Fairhope
John Gray	Sophomore	6-3	225	1	Fayetteville/Fayette Co.
Pete Shutters	Sophomore	6-2	230	1	Ocala, FL/Forest
Jay Walls	Sophomore	6-4	240	0	Panama City, FL/Rutherford
James Gibson	Freshman	6-2	225	0	Brunswick/Brunswick
Chip Green	Freshman	6-3	235	0	Callahan, FL/West Nassau
Charles McGruder	Freshman	6-2 6-4	210 295	0	Cordele/Crisp Co. Sweetwater, TN/TMI
Buddy Ratledge	Freshman	0-4	293	U	Sweetwater, TN/TMI
NOSE GUARDS					
Daham Danma	Junior	6-0	235	0	Cross City, FL/Dixie Co.
Robert Boyette Eddie Curl	Sophomore	5-8	220	ŏ	Live Oak, FL/Suwannee
Phillip Simmons	Freshman	5-10	205	Õ	Nashville/Berrien Co.
Dan Strickland	Freshman	6-1	230	0	Patterson/Pierce Co.
LINEBACKERS					
Cliff Fouty	Senior	6-0	205	1	Jackson, OH/Jackson •
Lenny Parker	Junior	6-0	190	0	Berwyn Heights, MD/Parkdale
Curtis Thompson	Junior	5-11	195	0	Charlotte, NC/West Mecklenburg
Mark Lawson	Sophomore	6-2	195 220	1	Sneads, FL/Sneads Fort Myers, FL/Riverdale
Rusty Rivers	Sophomore Sophomore	6-1 5-11	210	0	Jacksonville, FL/Fletcher
Jim Stepp Chris Crocker	Freshman	6-2	190	ő	Orange Park, FL/Orange Park
Tod Edwards	Freshman	5-10	195	ŏ	Valdosta/Valdosta
Chris McKendree	Freshman	6-2	225	0	Fernandina Beach, FL/Fernandina Beach
Tommy Pitts	Freshman	6-1	200	0	Atlanta/Paulding Co.
Lee Rourk	Freshman	6-1	195	0	Orange Park, FL/Orange Park
Anthony Smith	Freshman	5-11	210	0	Douglas/Coffee
Victor Waymon	Freshman	6-1	195	0	Valdosta/Valdosta Ft. Walton Beach, FL/Choctahatchee
Cedric Williams	Freshman	5-11	230	0	Ft. Walton Beach, FL/Choctanatchee
CORNERBACKS					
D. Cal. Western	Junior	5-9	175	0	Warren, OH/Warren Reserve
Derrick Harris Jimmy Francis	Sophomore	5-8	155	1	Thomasville/Thomasville
Jeff Hanton	Sophomore	5-9	175	i	Brunswick/Brunswick
Jackson Mosley	Sophomore	6-0	180	1	Wauchula, FL/Hardee
David Duncan	Freshman	6-0	175	0	Haddock/Jones Co.
Homer Sanders	Freshman	5-10	185	0	Tampa, FL/King
Pat Sharpton	Freshman	6-0	160	0	Jacksonville, FL/Ribault
Dallas Smith	Freshman	6-0	185	0	Albany/Westover Albany/Westover
Dennis Smith	Freshman Freshman	6-0 5-11	185 170	0	Atlanta/Chamblee
Al White	Presiman	3-11	170	V	Attanta/ Chambles
SAFETIES					
Derrick Hammond	Junior	5-11	170	0	Lithonia/Lithonia
Cary Arneson	Sophomore	5-10	180	1	Miami, FL/North Miami
Kenny Jennings	Sophomore	6-0	170 180	0 1	Keystone Heights, FL/Keystone Heights Woodbine/Camden Co.
Timmy Massey	Sophomore Sophomore	6-1 6-2	195	0	Ft. Lauderdale, FL/St. Thomas Aquinas
Chris Nixon Quinton Reed	Sophomore	5-11	175	ő	Panama City, FL/Mosley
Mike Cornell	Freshman	6-1	175	Ö	Monroe/Monroe Area
Two Davis	Freshman	6-0	180	0	Valdosta,/Lowndes
Jeff Hooks	Freshman	5-11	190	0	Gainesville, FL/Gainesville
Fitzgerald Williams	Freshman	5-11	180	0	Blackshear/Pierce Co.

# When the Blazers Have the Ball

(Alphabetical Order By Class)

QUARTERBACKS	CLASS	HT.	WT.	LETTERS	HOMETOWN/HIGH SCHOOL
Steve Griffin	Junior	5-11	180	1	Bonifay, FL/Holmes Co.
Doug Hunter	Sophomore	6-1	195	0	Gainesville, FL/Gainesville
Mark Nixon	Sophomore	6-1	180	1	Ft. Lauderdale, FL/St. Thomas Aquinas
Tom Annexstad	Freshman	6-1	205	0	Joliet, IL/Joliet
Terry Mallory	Freshman	6-1	185	0	Tampa, FL/Chamberlain
Richard Walewski	Freshman	6-1	180	0	Miami, FL/Sunset
Geoff Walters	Freshman	6-1	185	0	Birmingham, AL/Banks
FULLBACKS					
Henry Chubb	Senior	5-9	205	1	Cave Spring/Darlington
Alton Battle	Junior	5-9	200	0	Valdosta/Valdosta
Glenn Guthrie	Sophomore	5-10	190	1	Lithonia/Lithonia
Jerome Jackson	Sophomore	6-1	205	1	Quitman/Brooks Co.
Mike Scantling	Freshman	6-2	210	0	Jacksonville, FL/Wolfson
John Talley	Freshman	6-1	185	0	Leesburg, FL/Leesburg
Max Vickers	Freshman	5-11	185	0	Douglas/Coffee
RUNNING BACKS					
Tracy Soles	Senior	5-10	185	1	Stone Mountain/Stone Mountain
Alex McKinnie	Sophomore	5-10	175	1	Campbellton, FL/Graceville
Mike Smolchek	Sophomore	5-10	205	0	Sarasota, FL/Riverview
Pernell Bee	Freshman	5-10	180	0	Valdosta/Valdosta
Terry Brisbon	Freshman	5-8	175	0	Jacksonville, FL/Bishop Kenny
Barry Gray	Freshman	5-9	165	0	Ft. Walton Beach, FL/Choctahatchee
Darryl Mason	Freshman	5-11	195	0	Fernandina Beach, FL/Fernandina Beach
Joe Reese	Freshman	5-9	175	0	Newnan/Newnan
WIDE RECEIVERS					
Kelvin Sheppard	Senior	5-10	175	1	Lithonia/Lithonia
Jay Coley	Sophomore	5-10	175	1	Fayetteville/Fayette Co.
James Faulk	Sophomore	5-10	170	0	Miami, FL/Edison
Ken Fausnacht	Sophomore	5-9	175	0	Orange Park, FL/Orange Park
B. B. Chubb	Freshman	6-3	195	0	Cave Spring/Georgia School For The Deaf
Kris Coleman	Freshman	6-2	175	0	Jonesboro/Stockbridge
Monte Henderson	Freshman	6-3	195	0	Augusta/Aquinas
Iay Jaghory	Freshman	6-0	160	0	Pompano Beach, FL/Ely

Max Vickers	Freshman	3-11	183		Douglas/ Correc
RUNNING BACKS					
Tracy Soles	Senior	5-10	185	1	Stone Mountain/Stone Mountain
Alex McKinnie	Sophomore	5-10	175	1	Campbellton, FL/Graceville
Mike Smolchek	Sophomore	5-10	205	0	Sarasota, FL/Riverview
Pernell Bee	Freshman	5-10	180	Ō	Valdosta/Valdosta
Terry Brisbon	Freshman	5-8	175	ő	Jacksonville, FL/Bishop Kenny
Barry Gray	Freshman	5-9	165	0	Ft. Walton Beach, FL/Choctahatchee
	Freshman	5-11	195	ő	Fernandina Beach, FL/Fernandina Beach
Darryl Mason	Freshman	5-11	175	0	Newnan/Newnan
Joe Reese	rresnman	3-9	173	U	Newhall/ Newhall
WIDE RECEIVERS					
Kelvin Sheppard	Senior	5-10	175	1	Lithonia/Lithonia
Jay Coley	Sophomore	5-10	175	1	Fayetteville/Fayette Co.
James Faulk	Sophomore	5-10	170	0	Miami, FL/Edison
Ken Fausnacht	Sophomore	5-9	175	0	Orange Park, FL/Orange Park
B. B. Chubb	Freshman	6-3	195	0	Cave Spring/Georgia School For The Deaf
Kris Coleman	Freshman	6-2	175	Ō	Jonesboro/Stockbridge
Monte Henderson	Freshman	6-3	195	Õ	Augusta/Aquinas
Jay Jaghory	Freshman	6-0	160	Ö	Pompano Beach, FL/Ely
Brad Martin	Freshman	6-3	200	Ŏ	Valdosta/Valdosta
Rob Mitchell	Freshman	5-9	165	ŏ	Valdosta/Valdosta
	Freshman	5-10	160	0	Melbourne, FL/Eau Gallie
Mike Moscrid		6-1	200	0	Fallon, IL/Fallon
Allen Scott	Freshman		175	0	Roberta/Crawford Co.
Doug Walker	Freshman	5-11			Sebring, FL/Sebring
Jerry Yarbrough	Freshman	5-9	165	0	Scoring, FL/Scoring
TIGHT ENDS					
Wayne Hamm	Sophomore	6-2	220	0	Gray/Jones Co.
Taylor Jones	Sophomore	6-2	200	0	St. Louis, MO/Normandy
Kevin Henry	Freshman	6-2	210	0	Winter Park, FL/Winter Park
Ben Reaves	Freshman	6-1	225	0	Valdosta/Valdosta
Jimmy Trimier	Freshman	6-1	200	0	Toccoa/Stephens Co.
TACKLES					
Steve Allen	Senior	6-4	250	1	Conowingo, MD/Killeen
Mark Catano	Senior	6-4	255	1	Peckskill, NY/Hendrick Hudson
Stacey Blake	Sophomore	6-4	225	1	Alachua, FL/Santa Fe
Mike Sutton	Sophomore	6-3	250	0	Rochelle/Wilcox Co.
Guerry Wooten	Sophomore	6-5	250	0	West Palm Beach, FL/John I. Leonard
Ken Barnett	Freshman	6-4	235	ō	Lithia Springs/Lithia Springs
Butch Edenfield	Freshman	6-3	270	ŏ	Baxley/Appling Co.
	1100				,
GUARDS			250		Tolone CA/Fort
Stan Long	Junior	6-2	250	0	Tulare, CA/East
Greg Alley	Sophomore	6-2	220	1	Fayetteville/M.D. Collins
Chuck Dunmon	Sophomore	6-4	250	1	Americus/Southland Academy
Andy Sharpless	Sophomore	6-1	220	1	Atlanta/Peachtree
Keith Bonnell	Freshman	6-0	250	0	Dalton/Dalton
Robert Joyner	Freshman	6-2	235	0	Cairo/Cairo
R. D. Swain	Freshman	6-2	235	0	Cairo/Cairo
Frank Varona	Freshman	5-11	190	0	Miami, FL/Christopher Columbus

CENTERS	CLASS	HT.	WT.	LETTERS	HOMETOWN/HIGH SCHOOL
James Strickland	Senior	6-3	245	1	Valdosta/Valdosta
Eric Jarvis	Junior	6-3	235	1	Lake Park/Marietta
Mike Henry	Freshman	6-0	215	0	Winter Park, FL/Winter Park
Ray Lloyd	Freshman	6-2	245	0	Brunswick/Brunswick
Bill Wilhelm	Freshman	6-1	195	0	Umatilla, FL/Umatilla
KICKERS/PUNTERS					
Glenn Matthews	Junior	5-11	195	0	Lincolnton/Lincolnton
Brad Bauer	Sophomore	6-0	185	1	Ft. Lauderdale, FL/Northeast
David Crawford	Freshman	6-0	185	0	Madison/Morgan Co.
Michael Ferguson	Freshman	5-10	180	0	Apopka, FL/Apopka
Keith Moore	Freshman	6-2	175	0	Augusta/Aquinas
Luis Reveiz	Freshman	5-8	170	0	Miami, FL/Sunset



#### 1983 Outlook

The baby learned to walk in 1982. It fell down a lot and picked up a lot of bruises along the way, but before the year was over the baby didn't need any help. Now it must learn to run.

The baby is the still new Valdosta State College football program which premiered very successfully in the fall of 1982, finishing 5-5-1 while playing in the toughest Division II conference in America.

For Coach Jim Goodman, his staff and his players, the break even record will be a tough act to follow. For one thing the element of surprise is gone. For another the conference is even tougher with the addition of West Georgia College, the defending Division III national champions. And for another the Blazers lost both ends of a dynamic and record-setting passing duo.

But there are some positive aspects as VSC prepares for its second year of intercollegiate football. For one thing the Blazers had what Goodman thinks was an outstanding recruiting season. For another the all important depth situation appears to be much improved. And for another the returning players know what to expect.

"It's going to be extremely tough again this year to win," Goodman said. "We open with two traditionally tough conference teams so we're going to have to get ready right away. The players know they had better report in shape because there will be little time for conditioning once we start fall practice."

In contrast to the spring of 1982, Goodman and his staff learned a great deal more about their football team in the spring of '83, primarily because most of the players had been in the program for a year.

"At least we won't be starting from scratch this August," Goodman said. "We accomplished a good deal in the spring. We found a lot of players best position. We improved defensively, but we are still by no means a good defensive team. None of our young quarter-backs really took charge, and that position is of course a major concern.

"Our depth is better, but it too still has a long way to go. Actually, almost everything is better but you must remember where we're trying to go. We have by no means turned the corner."

Everybody applauded the baby for learning to walk. Now everybody is anxiously waiting for the baby to run.

#### The Offense

The quarterback situation makes what was the strong point of last year's team a definite question mark in 1983. Five starters plus kicking specialist Brad Bauer return, but the middle of the offensive line, tight end and the quarterback spot must be rebuilt.

# Quarterbacks

This is a definite code red position. James Owens, a second team allconference choice, graduated after setting or tieing five league records. The only other QB to play any in 1982 transferred, leaving inexperience at the all-important position.

Junior Steve Griffin and sophomore Doug Hunter battled on even terms in the spring. Sophomore Mark Nixon, who held for field goals and



Blazers Must Find Replacement For James Owens, A Record-Setting QB In 1982.

extra points last year, was injured in the spring, and he and four freshmen will join in the scramble this fall. Recruits Terry Mallory from Tampa/ Chamberlain and Geoff Walters from Birmingham/Banks come highly regarded.



Steve Griffin Bonifay, Fla. 5-11 180 Junior



**Doug Hunter** Gainesville, Fla. 6-1 195 Sophomore



Mark Nixon Fort Lauderdale, Fla. 6-1 180 Sophomore

Senior tailback Tracy Soles solidified this position last season after moving from defense. His 222 yard rushing in eight games was third on the squad and his five rushing touchdowns led all rushers. He also caught 16 passes for 290 yards and two more scores.

Sophomores Alex McKinnie and Mike Smolchek will be joined by eight freshmen recruits, including Joe Reese from Newnan and Pernell Bee

from Valdosta.

Fullback is perhaps the deepest position on the team with senior Henry Chubb and sophomore Jerome Jackson returning. The twosome divided playing time last year with Chubb leading the team in rushing with 475 yards. Sophomore Glenn Guthrie and freshmen Max Vickers from Douglas and John Talley from Leesburg, Fla., will add even more depth.



Jerome Jackson Quitman, Ga. 6-1 205 Sophomore






Alex McKinnie Campbellton, Fla. 5-10 175 Sophomore



Alton Battle Valdosta, Ga. 5-9 200 Junior

# Running Backs



**Henry Chubb** Cave Spring, Ga. 5-9 205 Senior



Glenn Guthrie Lithonia, Ga. 5-10 190 Sophomore



Mike Smolchek Sarasota, Fla. 5-10 205 Sophomore

# Tight Ends, Wide Receivers



Kelvin Sheppard Lithonia, Ga. 5-10 175 Senior



Wayne Hamm Gray, Ga. 6-2 220 Sophomore



**Jay Coley**Fayetteville, Ga.
5-10 175 Sophomore




**J. D. Daniels**Jasper, Fla.
6-2 185 Sophomore

will add competition and depth this fall.

The team's strongest position in 1982 was hurt somewhat when all-conference receiver Carl Armstrong was suspended last winter. The talented Armstrong set two new league records with his 61 catches for 1028 yards. But the Blazers are blessed with a stable of outstanding receivers led by senior Kelvin Sheppard who caught 31 passes for 491 yards and four touchdowns in 1982. J. D. Daniels leads a group of sophomores who performed well in the spring, and 10 freshmen receivers

Tight end is the exact opposite of the wide receiver position. David Williams, last year's fourth leading receiver with 18 catches for 190 yards, graduated and his backup transferred. Wayne Hamm, a sophomore who saw limited playing time, had a good spring. One of the Blazers' recruits was Ben Reaves, a 6-1, 225-pound tight end off Valdosta's state championship team.



The Great Hands Of Kelvin Sheppard Head Up A Young But Promising Wide Receiver Corps



Eric Jarvis Lake Park, Ga. 6-3 235 Junior



Roy Lloyd Brunswick, Ga. 6-2 245 Freshman



Stacey Blake Alachua, Fla. 6-4 225 Sophomore



Mike Sutton Rochelle, Ga. 6-3 250 Sophomore




**Greg Alley**Fayetteville, Ga.
6-2 220 Sophomore



Chuck Dunmon Americus, Ga. 6-4 250 Sophomore

# Offensive Linemen



VSC's First All-American Mark Catano, An Offensive Tackle, With The Kodak Plaque And Coaches Larry Nesler (Offensive Coordinator), L, Cliff Fussell (Offensive Line) And Head Coach Jim Goodman, R.

#### Offensive Linemen



Mark Catano Peekskill, N.Y. 6-4 255 Senior



Steve Allen Conowingo, Md. 6-4 250 Senior



Stan Long Tulare, Calif. 6-2 250 Junior



Andy Sharpless
Atlanta, Ga.
6-1 220 Sophomore

The tackle spot is in good shape with the return of starters Mark Catano (6-4, 255) and Steve Allen (6-4, 250). Catano was a second team all-conference choice and is a member of this year's pre-season all-conference team. He became VSC football's first all-American when he was selected to the Kodak College Division team. Sophomore Stacey Blake (6-5, 225), moved from defensive end in the spring, and sophomore Mike Sutton (6-3, 250), a transfer from UT-Chattanooga, will add depth.

Guard was the weakest of the offensive line positions in '82, and the spot was overhauled last spring. Sophomore Andy Sharpless (6-1,220), a backup guard last season, moved up and junior Stan Long (6-2, 250), a transfer from College of the Sequoias, was a solid addition. Sophomore Chuck Dunmon (6-4, 250), moved from defense, adds depth as will highly regarded freshmen Robert Joyner and R. D. Swain, both from Cairo.

Last year's starting center also graduated, but junior Eric Jarvis (6-3, 235) made a successful switch from defense during the spring. Three freshmen, including redshirt Ray Lloyd (6-2, 245), will back up Jarvis.





Brad Bauer, Kicking The Game-Winner Against Troy State, Led The Blazers In Scoring In 1982

# The Kicking Game

Sophomore Brad Bauer did an exceptional job place kicking in 1982, especially considering the little time VSC had to work on the kicking game. He hit 24 of 26 extra points and connected on 8 of 13 field goal tries, and his 48 points scored led the team. His 37.1 punting mark was



**Brad Bauer**Fort Lauderdale, Fla.
6-0 185 Sophomore



Glenn Matthews Lincolnton, Ga. 5-11 195 Junior

average at best and his kickoffs were neither high nor deep enough. Other kickers were in camp in the spring, including junior Glenn Matthews, a transfer from Western Carolina, and four freshmen will increase competition this fall.

#### The Defense

The offense was the 1982 team's biggest strength. The defense was its biggest weakness. The 1982 Blazer defenders were young, small and inexperienced. Throw in several injuries at critical positions early in the year and it's easy to see why VSC's defense was at the bottom of the league. Defense received major attention in the spring and great improvement was shown. Time will tell just how much improvement was made.

## Down Linemen

Only two players who saw much playing time along the front wall return, but some help transferred in and improvement was made in the spring. Junior Anthony Newsome (6-0, 190) and freshman Jerome Smith (6-2, 205) had productive springs at defensive end, and the Blazers were successful in getting several recruits for the flanks, most notably Earl Johnson (6-3, 225) from Jacksonville / Bishop Kenny and Keith Reddings (6-1, 210) from Brunswick.

Junior Elson Bolar (6-1, 235), a juco transfer, was a welcome addition at tackle where he joined sophomore returnee Pete Shutters (6-2, 230). Sophomores John Gray (6-3, 225) and Jay Walls (6-4, 240) showed improvement, and that foursome will be joined by a highly regarded group of freshmen recruits.

The nose is being completely revamped with junior college transfer Mike Shawver (6-0, 235) and freshman Dan Strickland (6-1, 230) having good springs. Junior Robert Boyette (6-0, 235), a starting tackle before a knee injury early last year, will move to nose.



Elson Bolar Daphne, Ala. 6-1 235 Junior



**Jay Walls**Panama City, Fla.
6-4 240 Sophomore



Anthony Newsome Gainesville, Fla. 6-0 190 Junior



Mike Shawver Tazewell, Va. 6-0 235 Junior



Jerome Smith Hinesville, Ga. 6-2 205 Freshman



Linebacker Cliff Fouty Shows Why He Was The Team Leader In Tackles In 1982

# Linebackers

Several transfers will be counted on to join returnees Cliff Fouty and Mark Lawson at the all-important position. Senior Fouty (6-0, 205) led the team in tackles and sophomore Lawson (6-2, 195) made steady improvement in the spring. One of the transfers, junior Lenny Parker (6-0, 190), made the pre-season allconference team. Seven freshmen recruits will join the battle for jobs this fall.



Mark Lawson Sneads, Fla. 195 Sophomore



Cliff Fouty Jackson, Ohio 6-0 205 Senior



Lenny Parker Berwyn Heights, Md. 6-0 190 Junior



Cornerback Jeff Hanton, Making Tackle, Gained Valuable Experience In 1982

# The Secondary

The Blazers' young secondary was picked-on last season, but the group gained experience and continued to improve in the spring. Several juco transfers joined the fold, and the corners and safeties should be much improved. Sophomore Jimmy Francis (5-8, 155) heads the list at cornerback, but he has help from sophomore Jeff Hanton (5-9, 175), iunior Derrick Harris (5-9, 175) and freshman Homer Sanders (5-10, 185). Sophomore Timmy Massey (6-1, 180) at strong safety and sophomore Quinton Reed (5-11, 175) at free safety are solid performers.



Jimmy Francis Thomasville, Ga. 5-8 155 Sophomore



Jeff Hanton Brunswick, Ga. 5-9 175 Sophomore



**Timmy Massey** Woodbine, Ga. 6-1 180 Sophomore



**Ouinton Reed** Panama City, Fla. 5-11 175 Sophomore

# Also in the **Picture**



Jim Stepp Linebacker Jacksonville, Fla.. 5-11 210 Sophomore



Cornerback Atlanta, Ga. 5-11 170 Freshman



**Curtis Thompson** Linebacker Charlotte, N.C. 5-11 195 Junior



Cary Arneson Safety Miami, Fla. 5-10 180 Sophomore



**Derrick Harris** Cornerback Warren, Ohio 5-9 175 Junior



**Derrick Hammond** Safety Lithonia, Ga. 5-11 170 Junior



**Jackson Mosley** Cornerback Wauchula, Fla. 6-0 180 Sophomore



Kenny Jennings Safety Keystone Hgts., Fla. 6-0 170 Sophomore



**Homer Sanders** Cornerback Tampa, Fla. 5-10 185 Freshman



Chris Nixon Safety Fort Lauderdale, Fla. 6-2 195 Sophomore



Willie Jefferson
Defensive End
Jasper, Fla..
6-1 225 Sophomore



Robert Boyette

Nose Guard

Cross City, Fla.
6-0 235 Junior



**James Faulk**Wide Receiver
Miami, Fla.
5-10 170 Sophomore



Frank Varona
Offensive Guard
Miami, Fla.
5-11 190 Freshman



**Doug Walker**Wide Receiver
Roberta, Ga.
5-11 175 Freshman



Mike Henry Center Winter Park, Fla. 6-0 215 Freshman



Kevin Henry Tight End Winter Park, Fla. 6-2 210 Freshman



Bill Wilhelm Center Umatilla, Fla. 6-1 195 Freshman



Ken Barnett Offensive Tackle Lithia Springs, Ga. 6-4 235 Freshman



Vince Capece
Defensive End
Tallahassee, Fla.
6-1 210 Sophomore



Guerry Wooten
Offensive Tackle
West Palm Beach, Fla.
6-5 250 Sophomore



Derrick Dawson
Defensive End
St. Marys, Ga.
5-10 185 Sophomore



John Turley
Defensive End
Morristown, Tenn.
5-11 195 Junior



Phillip Simmons
Nose Guard
Nashville, Ga.
5-10 205 Freshman



John Gray Defensive Tackle Fayetteville, Ga. 6-3 225 Sophomore



Dan Strickland
Nose Guard
Patterson, Ga.
6-1 230 Freshman



Buddy Ratledge Defensive Tackle Sweetwater, Tenn. 6-4 295 Freshman



Tod Edwards
Linebacker
Valdosta, Ga.
5-10 195 Freshman







Rusty Rivers
Linebacker
Fort Myers, Fla.
6-1 220 Sophomore



## VSC Opponents

#### Game One Mississippi College

September 10 7 pm (EDT) Cleveland Field Valdosta, Georgia

Location: Clinton, Miss. 39058

Enrollment: 3600

President: Dr. Lewis Nobles Head Coach: John Williams Alma Mater: Mississippi College,

1957

Record at MC: 58-54-2 (11 years)

Phone: (601) 924-5131

Assistants: Terry McMillan, Don Skelton, Ricky Herzog, Hap Hudson, Tom Gladney Athletic Director: John Williams

Phone: (601) 924-5131 Trainer: Hap Hudson SID: Norman H. Gough Phone: O (601) 924-5131;

H (601) 924-5115

Stadium: Robinson Field (6000)

Nickname: Choctaws

Colors: Navy Blue, Old Gold

1982 Record: 8-3

Conference: Gulf South (NCAA II)

Basic Offense: Multiple Basic Defense: 50s

Lettermen Lost/Returning: 27/21

#### **Returning Starters**

OFFENSE (4): Wayne Frazier, center; Chip Dean, guard; Steve Davis,

guard: Tommy Nester, quarterback.

DEFENSE (5): Paul Meyerchick, cornerback; Bruce Howell, cornerback; Reginald Hathrone, free safety; Howard Jones, linebacker: Steve Rodgers, end.

#### 1983 Schedule

#### 1982 Results

Sep 3	at Southeastern Louisiana	20	Northwestern Louisiana	24
Sep 10	at VALDOSTA STATE*	28	VALDOSTA STATE*	13
Sep 17	at Stephen F. Austin	16	Presbyterian	17
Sep 24	Southern Arkansas	35	Southern Arkansas	8
Oct 1	Troy State*	31	Troy State*	7
Oct 8	Jacksonville State*	36	Jacksonville State*	52
Oct 15	at Ouachita Baptist	42	Ouachita Baptist	14
Oct 22	Tennessee-Martin* (HC)	16	Tennessee-Martin*	9
Oct 29	Livingston*	21	Livingston*	3
Nov 5	at North Alabama*	27	Delta State*	6
Nov 19	at Delta State*	28	North Alabama*	20

<sup>\*</sup>Gulf South Conference game

# **VSC Opponents**

# Game Two Troy State

September 17 7 pm (CDT) Memorial Stadium Troy, Alabama

Location: Troy, Ala. 36082

Enrollment: 4000

President: Dr. Ralph Adams Head Coach: Chan Gailey Alma Mater: Florida, 1974 Record at TSU: First Year Phone: (205) 566-3000

Assistants: Jay Jefcoat, Willie Slater, Rick Rhoades, Robert Maddox

Athletic Director: Robert Earl Stewart

Phone: (205) 566-3000 Trainer: Steve Cole SID: Tom Ensey

Phone: O (205) 566-3000;

H (205) 566-2038

Stadium: Memorial Stadium (8600)

Nickname: Trojans

Colors: Cardinal, Black, Gray,

White

1982 Record: 2-8

Conference: Gulf South (NCAA II)

Basic Offense: Wishbone

Basic Defense: 50s

Lettermen Lost/Returning: 10/45

#### **Returning Starters**

OFFENSE (8): Jim Kremer, center; J. R. McKinnon, quarterback; Norman Kleinschmidt, guard; Mitch Geier, tackle; Bennie Smith, tight end; Carl Smith, wide receiver; Andre Pollard, wide receiver; Dewayne Thompson, running back.

DEFENSE (7): Anthony Henton, nose guard; Willie Collins, tackle; Gary Bradshaw, end; Gabe Thomas, linebacker; Stewart Lowery, linebacker; Ron Gibbs, defensive back; Donnie Arnold, defensive back.

#### 1983 Schedule

ocp 5	I uskegee Institute
Sep 10	Nicholls State
Sep 17	VALDOSTA STATE*
Sep 24	at Georgia Southern
Oct 1	at Mississippi College*
Oct 8	Southeastern Louisiana

Sen 3 Tuskegee Institute

Oct 15 at Delta State\*

Oct 22 North Alabama\* (HC)

Oct 29 at Tennessee-Martin\* Nov 5 at Livingston\*

Nov 12 Jacksonville State\*

\*Gulf South Conference game

#### 1982 Results

10	Tennessee-Chattanooga	24
21	VALDOSTA STATE*	24
3	Nicholls State	10
7	Mississippi College*	31
7	Southeastern Louisiana	21
10	Delta State*	13
6	North Alabama*	38
54	Tennessee-Martin*	10
45	Livingston*	0
14	Jacksonville State*	49

## **VSC Opponents**

# Game Three Savannah State

September 24 7 p.m. (EDT) Cleveland Field Valdosta, Georgia

Location: Savannah, Ga. 31404

Enrollment: 2100

President: Dr. Wendell G. Rayburn Head Coach: Frank Ellis, Jr.

Alma Mater: Savannah State, 1966

Record at SSC: 29-29-1 (6 years) Phone: (912) 356-2278 Assistants: John Mason, Joseph Turner, Frankie Harper, Tim Jordan, Tim Walker

Athletic Director: Russell Ellington

Phone: (912) 356-2439 Trainer: Greg Wilson SID: Lee Grant Pearson Phone: O (912) 356-2439; H (912) 232-5972

Stadium: Tiger Stadium (7500)

Nickname: Tigers Colors: Blue, Orange 1982 Record: 4-6

Conference: Southern Intercollegiate

(NCAA II)

Basic Offense: Pro Set Basic Defense: 4-3

Lettermen Lost/Returning: 10/49

#### **Returning Starters**

OFFENSE (6): Cacey Grigly, running back; Mark Merritt, center; Larry Strozier, wide receiver; Vernon Howell, guard; Kevin Pullin, tackle; Anthony Alvin, tight end.

DEFENSE (6): Gary Jones, defensive back; Warren Washington, defensive back; William White, defensive back; Earnest Miller, linebacker; James Brown, tackle; Luther Mayfield, tackle.

#### 1983 Schedule

#### 1982 Results

Sep 3	at Middle Tennessee State	3	Middle Tennessee State	12
	Tuskegee Institute*	8	Tuskegee Institute*	13
Sep 24	at VALDOSTA STATE	17	Millersville State	14
Oct 1	Morris Brown*	17	Morehouse*	0
Oct 8	at Mars Hill	7	Morris Brown*	9
Oct 15	Clark* (HC)	20	Mars Hill	0
Oct 22	at Morehouse*	16	Clark*	12
Nov 5	at Fort Valley State*	43	Newberry	57
Nov 12	Albany State*	3	Fort Valley State*	48
Nov 19	Alabama A&M	19	Albany State*	22
Nov 24	Georgia Southern			

\*SIAC game

# Game Four Central Florida

October 1 7:30 p.m. (EDT) Tangerine Bowl Orlando, Florida

Location: Orlando, Fla. 32816

Enrollment: 14,000

President: Dr. Trevor Colbourn

Head Coach: Lou Saban

Alma Mater: Baldwin-Wallace, 1948

Record at UCF: First Year Phone: (305) 275-2281

Assistants: Jerry Anderson, Bill

Cubit, Tod Goodyear, Jeremiah Davis, Ken Jaworski,

Al Seagraves, Pete Stewart Athletic Director: Bill Peterson

Trainer: Ron Ribaric

SID: Vince Cotroneo Phone: O (305) 275-2729;

H (305) 862-6252

Stadium: Tangerine Bowl (50,000) Nickname: Fighting Knights

Colors: Black, Gold 1982 Record: 0-10

Conference: Independent (NCAA II)

Basic Offense: Pro Set Basic Defense: Multiple

Lettermen Lost/Returning: 26/27

# **Returning Starters**

OFFENSE (3): Jeff Froehlich, wide receiver; Jim Rountree, wide receiver;

Dana Thyhsen, quarterback.

DEFENSE (4): Greg Atterberry, defensive back; Jeff Bolle, defensive back; Darrell Rudd, tackle; Glenn Whelpley, linebacker.

### 1983 Schedule

### Sep 3 Elizabeth City State Sep 10 at Georgia Southern Sep 17 at Southeastern Louisiana Sep 24 North Alabama Oct 1 VALDOSTA STATE Oct 8 Bethune-Cookman

Oct 15 VMI

Oct 29 Austin Peay

Nov 5 Carson-Newman

Nov 12 Nicholls State

Nov 19 Fort Lewis

9	Georgia Southern	16
14	Southeastern Louisiana	24
0	VMI	69
7	VALDOSTA STATE	13
21	Bethune-Cookman	40
10	Alabama A&M	31
10	Nicholls State	60
7	West Georgia	41
17	Carson-Newman	36
14	Eastern Kentucky	26

# Game Five Delta State

October 8 7 p.m. (EDT) Cleveland Field Valdosta, Georgia

Location: Cleveland, Miss. 38733

Enrollment: 3600

President: Dr. Kent Wyatt

Head Coach: Jim "Red" Parker Alma Mater: Arkansas-Monticello,

1953

Record at DSU: 6-4, 1 year

Phone: (601) 843-2658 Assistants: Willie Coats, Larry Dorsey, J. B. Grimes,

Jim Jordan

Athletic Director: Dr. Brad Hovious

Phone: (601) 843-2640 Trainer: Andy Bryan SID: Jody Correro

Phone: O (601) 843-4226;

H (601) 843-4217

Stadium: Delta Field (8000)

Nickname: Statesmen Colors: Green, White 1982 Record: 6-4

Conference: Gulf South (NCAA II)

Basic Offense: Veer Basic Defense: 50s

Lettermen Lost/Returning: 27/28

# **Returning Starters**

OFFENSE (8): Scott Butler, quarterback; Ronnie Parker, running back; Manuel Grays, running back; Mike Bradley, tackle; Steve Frazier, guard; Tim LeBlanc, center; Marty Bradshaw, guard; Kyle Finney, wide receiver.

DEFENSE (3): William Price, tackle; Dickie Peralto, linebacker; Mike Parker, strong safety.

### 1983 Schedule

Sep	10	at Oauchita Baptist	16	Liberty Baptist	13
Sep	17	West Georgia*			14
Sep	24	at Southeast Missouri State	42	Southeast Missouri State	15
Oct	1	at North Alabama*	19	North Alabama*	27
Oct	8	at VALDOSTA STATE*	27	VALDOSTA STATE*	0
Oct	15	Troy State*	13	Troy State*	10
Oct	22	at Livingston*	7	Livingston*	14
Oct	29	Jacksonville State*	36	Jacksonville State*	56
Nov	12	at Tennessee-Martin*	6	Mississippi College*	27
Nov	19	Mississippi College*	47	Tennessee-Martin*	0

<sup>\*</sup>Gulf South Conference game

# Game Six Jacksonville State

October 15 7 p.m. (EDT) Cleveland Field Valdosta, Georgia

Location: Jacksonville, Ala. 36265

Enrollment: 6500

President: Dr. Theron Montgomery

Head Coach: Jim Fuller Alma Mater: Alabama, 1967 Record at JSU: 48-20 (6 years)

Phone: (205) 435-9820

Assistants: Jim Tompkins,

Don Jacobs, Bubba Gibson, Randy Ragsdale, Frank Vohun

Athletic Director: Jerry Cole

Phone: (205) 435-9820 Trainer: James Skidmore

SID: Rudy Abbott

Phone: O (205) 435-9820;

H (205) 820-1650

Stadium: Paul Snow Memorial

Stadium (14,500) Nickname: Gamecocks Colors: Red, White 1982 Record: 10-2

Conference: Gulf South (NCAA II)

Basic Offense: Multiple Basic Defense: 5-2

Lettermen Lost/Returning: 17/43

# **Returning Starters**

OFFENSE (7): Reginald Goodloe, running back; Walter Broughton, running back; Rusty Fuller, tight end; Roger Loveridge, tackle; Chris Ray, guard; Gary Cunningham, guard, Barrett Lloyd, center.

DEFENSE (6): Mark Hampton, end; Kyle McGovern, end; Alvin Wright, tackle; Pete Hatcher, linebacker; Ralph Battle, strong safety; Quintin Stevenson, free safety.

### 1983 Schedule

### 1982 Results

	1900 Schedule		1902 Results	
Sep 3	at Tennessee-Chattanooga	21	Alabama A&M	13
Sep 10	Alabama A&M	42	Liberty Baptist	13
Sep 24	at West Georgia*	34	Livingston*	7
Oct 1	Livingston*	52	Mississippi College*	36
Oct 8	at Mississippi College*	43	VALDOSTA STATE*	11
Oct 15	at VALDOSTA STATE	0	Tennessee-Chattanooga	28
Oct 22	Tuskegee Institute	56	Delta State*	36
Oct 29	at Delta State*	41	Tennessee-Martin*	13
Nov 5	Tennessee-Martin* (HC)	49	Troy State*	14
Nov 12	at Troy State*	28	North Alabama*	10
Nov 19	at North Alabama*	34	Northeast Missouri St.**	21
		14	Southwest Texas St.**	19

\*Gulf South Conference game

\*\*NCAA Playoffs

# Game Seven **West Georgia**

October 22 7 p.m. (EDT) Memorial Stadium Columbus, Georgia

Location: Carrollton, Ga. 30118

Enrollment: 6050

President: Dr. Maurice Townsend

Head Coach: Bobby Pate Alma Mater: Georgia, 1963 Record at WGC: 21-1 (2 years)

Phone: (404) 834-1473 Assistants: Mike Earwood, Jack Brinkley, Chuck Taylor, Pete Peterson, Bobby Swofford Athletic Director: Roger Kaiser

Phone: (404) 834-1357 Trainer: Russ Sharp SID: Dan Minish

Phone: O (404) 834-1465; H (404) 834-4068

Stadium: Grisham Stadium (6500)

Nickname: Braves Colors: Red, Blue 1982 Record: 12-0

Conference: Gulf South (NCAA II)

Basic Offense: Pro Set Basic Defense: 50s

Lettermen Lost/Returning: 2/54

# **Returning Starters**

OFFENSE (8): Harold Long, running back; Todd Clifton, running back; Mike McConnell, wide receiver; Mike Shackleford, center; Charlie Whitlock, guard; Scott Daniel, tackle; Harry Broughton, tackle; Brian McCormick, tight end.

DEFENSE (10):Marion Erwin, tackle; Mac McCoy, tackle; Angelo Snipes, end; Ken Terry, end; Derrick Germaine, linebacker; Lawrence Erwin, linebacker; Bubba O'Brien, cornerback; Danny Elrod, cornerback; Steve South, free safety; Keith Harrison, strong safety.

### 1983 Schedule

### 1982 Results

Sep 10	Gardner Webb	38	Miles	6
Sep 17	at Delta State*	45	Baptist	0
Sep 24	Jacksonville State*	41	Millsaps	6
Oct 1	Tennesse-Martin*	48	Hampden-Sydney	0
Oct 8	at Livingston*		Knoxville	3
Oct 22	VALDOSTA STATE*	34	Randolph-Macon	0
	Newberry (HC)		Central Florida	7
Nov 5	at Morehouse	42	Morehouse	6
Nov 12	North Alabama*	45	Maryville	13
Nov 19	at Liberty Baptist	31	Widener**	24
		27	Bishop**	6
		14	Augustana**	0

\*Gulf South Conference game

\*\*NCAA Division III Playoffs

# Game Eight **North Alabama**

October 29 7 p.m. (CDT) Braly Municipal Stadium Florence, Alabama

Location: Florence, Ala. 35632

Enrollment: 5500

President: Dr. Robert Guillot Head Coach: Wayne Grubb Alma Mater: Tennessee, 1961 Record at UNA: 43-19-1 (6 years)

Phone: (205) 766-4100

Assistants: Bill Hyde, Steve Davis, Mike McGowan, Jim Keith,

Gerald Goodman

Athletic Directors: Wayne Grubb,

Bill Jones

Phone: (205) 766-4100 Trainer: Johnny Long

SID: Jeff Hodges

Phone: O (205) 766-4100 Stadium: Braly Municipal Stadium

(15,000)

Nickname: Lions Colors: Purple, Gold 1982 Record: 7-3

Conference: Gulf South (NCAA II)

Basic Offense: I Basic Defense: 5-2

Lettermen Lost/Returning: 9/30

# **Returning Starters**

OFFENSE (7): Rusty Towery, quarterback; Clarence Johnson, running back; Mike Rollins, guard; Dexter Rutherford, tackle; Jeff Claunch, tackle; Mike Gilley, tight end; Germaine Young, wide receiver.

DEFENSE (9): Charlie Glass, end; Billy Whitt, end; Dean Sanders, tackle; Robert Moore, nose guard; Clifford Mason, linebacker; Gary Davis, defensive back; Rod Brooks, defensive back; Bruce Jones, defensive back; Daryl Smith, defensive back.

### 1983 Schedule

Sep 17	Livingston*	17	Southwest Missouri Stat	e 3
Sep 24	at Central Florida	45	Miles	6
Oct 1	Delta State*	3	Livingston*	14
Oct 8	at Alabama A&M	27	Delta State*	19
Oct 15	at Tennessee-Martin*	38	Alabama A&M	17
Oct 22	at Troy State*	33	Tennessee-Martin*	10
Oct 29	VALDOSTA STATE*	38	Troy State*	6
Nov 5	Mississippi College* (HC)	53	VALDOSTA STATE*	7
Nov 12	at West Georgia*	20	Mississippi College*	28
Nov 19	Jacksonville State*	10	Jacksonville State*	28

<sup>\*</sup>Gulf South Conference games

# Game Nine Kentucky State

November 5 7 p.m. (EST) Cleveland Field Valdosta, Georgia

Location: Frankfort, Ky. 40601

Enrollment: 2300

President: Raymond Burse Head Coach: Larry Kirksey

Alma Mater: Eastern Kentucky, 1973

Record at KSU: First Year Phone: (502) 564-6011

Assistants: Tom Turshetta, Theo Lemon, Lester Boyd, Henry Ross Athletic Director: Ron Mitchell

Phone: (502) 564-6011 Trainer: Corrie Odom

SID: Open

Phone: O (502) 564-6011 Stadium: Alumni Field (6000)

Nickname: Thorobreds Colors: Green, Gold 1982 Record: 2-9

Conference: Independent (NCAA II)

Basic Offense: Multiple Basic Defense: 50s

Lettermen Lost/Returning: 21/32

1982 Results

# **Returning Starters**

OFFENSE (5): Frank Hill, wide receiver; Benson Green, tackle, Reginald Bell, center; Ken Joiner, wide receiver; Dana Hayes, tight

end.

DEFENSE (4): Henry Blair, tackle; Darryl Taltoan, linebacker; Eric Calhoun, linebacker; Victor Clay, cornerback.

# 1983 Schedule

### Sep 3 at Kentucky Wesleyan Lincoln 12 Austin Peav Sep 10 Morehead State 24 31 Sep 17 at Austin Peay Morehead State 28 6 Sep 24 at Knoxville Knoxville 0 Oct 8 at Clark 21 Clark 14 Oct 15 Central State (HC) 0 Central State 50 Oct 22 at Arkansas Pine Bluff 10 Arkansas Pine-Bluff 32 Oct 29 at Hillsdale 0 Hillsdale 48 VALDOSTA STATE Nov 5 at VALDOSTA STATE 13 48 Nov 12 Fort Valley State Eastern Illinois 73 0 Nov 19 Wayne State Tennessee-Martin 20

# Game Ten Livingston

November 12 7:30 p.m. (CST) Tiger Stadium Livingston, Alabama

Location: Livingston, Ala. 35470

Enrollment: 1500

President: Dr. Asa Green Head Coach: Frank North

Alma Mater: Tennessee Tech, 1950

Record at LU: 20-20 (4 years)

Phone: (205) 652-9661

Assistants: Joe D'Alessandris, Mike Ledford, Charlie Coles,

Chris Kincaid

Athletic Director (Acting): Jim Pate

Phone: (205) 652-9661 Trainer: R. T. Floyd SID: Dee Outlaw

Phone: O (205) 652-9661;

H (205) 652-2221

Stadium: Tiger Stadium (8500)

Nickname: Tigers Colors: Red, White 1982 Record: 6-4

Conference: Gulf South (NCAA II)

Basic Offense: Veer and I

Basic Defense: 5-2

Lettermen Lost/Returning: 21/33

# **Returning Starters**

OFFENSE (3): Randy Brooks, tackle; Dennis Walker, guard; Mickey Bentley, quarterback.

DEFENSE (5): Phillip Propst, end; Leonard Jackson, nose guard; Fletcher Louallen, cornerback; Kelly Kiner, cornerback; Richard Groover, free safety.

### 1983 Schedule

Sep 3	Miles	34	Miles	0
Sep 10	Arkansas Tech	31	Arkansas Tech	0
Sep 17	at North Alabama*	14	North Alabama*	3
Sep 24	at Tennessee-Martin*	27	Tennessee-Martin*	14
Oct 1	at Jacksonville State*	7	Jacksonville State*	34
Oct 8	West Georgia*	21	Tuskegee Institute	20
Oct 22	Delta State* (HC)	14	Delta State*	7
Oct 29	at Mississippi College*	3	Mississippi College*	21
	Troy State*	0	Troy State*	45
Nov 12	VALDOSTA STATE*	21	VALDOSTA STATE*	22

<sup>\*</sup>Gulf South Conference games

# Game Eleven **Georgia Southern**

November 19 7 p.m. (EST) Cleveland Field Valdosta, Georgia

Location: Statesboro, Ga. 30460

Enrollment: 6500

President: Dr. Dale Lick Head Coach: Erk Russell Alma Mater: Auburn, 1949 Record at GSC: 7-3-1 (1 year)

Phone: (912) 681-5522 Assistants: Ben Griffith, Mike Healey, Paul Johnson, Hugh Nall, Paul Johnson

Athletic Director: Dr. David Wagner

Phone: (912) 681-5376 Trainer: Ted Smith SID: Glenn Greenspan Phone: O (912) 681-5500; H (912) 489-8121

Stadium: Womack Field (6000)

Nickname: Eagles Colors: Blue, White 1982 Record: 7-3-1 Conference: Independent (Non-Designated)

Basic Offense: I
Basic Defense: 50s

Lettermen Lost/Returning: 15/40


# **Returning Starters**

OFFENSE (8): Delano Little, wide receiver; Scott LaSalle, tackle; Larry West, guard; Buddy Beauchamp, center; Vance Pike, tackle; Tracy Ham, quarterback; Ben Holt, running back; Melvin Bell, running back.

DEFENSE (7): Jeff Evans, tackle; Theoriea Ward, nose guard; Pat McDevitt, linebacker; Jessie Jenkins, tackle; John Richardson, end; Danny Durham, linebacker; Hugo Rossignol, linebacker.

# 1983 Schedule

Sep 10	Central Florida	16	Central Florida	9
Sep 17	Presbyterian	42	Baptist	C
Sep 24	Troy State	27	VALDOSTA STATE	27
Oct 1	Gardner Webb	6	Gardner Webb	44
Oct 15	at East Tennessee State	56	Fort Benning	6
Oct 22	Newberry	36	Newberry	14
Oct 29	at Catawba	7	Catawba	10
Nov 5	at Wofford	7	Wofford	28
Nov 12	Mars Hill (HC)	17	Mars Hill	3
Nov 19	at VALDOSTA STATE	45	VALDOSTA STATE	29
Nov 24	at Savannah State	31	Florida State JVs	20



Overall Record: 5-5-1	GSC: 2-4	
	VSC	OPP
TOTAL FIRST DOWNS	193	235
Rushing	65	134
Passing	116	89
Penalty	12	12
RUSHING ATTEMPTS	367	525
Yards Gained	1411	2952
Yards Lost		
NET YARDS RUSHING	894	2664
Avg. Per Game	81.3	242.2
PASSING ATTEMPTS	396	285
Completions	191	145
Had Intercepted	18	14
NET YARDS PASSING	2635	1731
Avg. Per Game	239.5	157.4
OFFENSIVE PLAYS	767	810
Total Offense	3543	4395
Avg. Per GameNUMBER OF PUNTS	322.1	399.5
NUMBER OF PUNTS	61	51
Avg. Per Punt	37 . 1	35.7
Punts Had Blocked	0	0
KICKOFFS RETURNED	38	50
Yards	675	788
Avg. Per Return	17.8	15.8
PENĂLTIES	82	89
Yards	699	773
FUMBLES	26	31
Fumbles Lost	12	18
TOUCHDOWNS	29	40
Rushing	12	26
Passing	17	10
Interception Return		4
EXTRA POINTS	27-29	35-40
By Kicking	24-26	33-37
Other	3-3	2-3
FIELD GOALS	8-13	5-13
SAFETIES	1	3
TOTAL POINTS	230	298
Avg. Per Game	20.9	27.1
SCORE AND ATTENDANCE		
13, at Mississippi College 28		2850
24 Troy State 21		9300
24 Troy State 21		7724
13, Central Florida 7		9500
0, at Delta State 27		2069
11, at Jacksonville State 43		7500
36, at Albany State 13	• • • • • • • • • • • • • • • • • • • •	2000
7. North Alabama 53		5000
48. at Kentucky State 13		500
22, Livingston 21		4000
29, Georgia Southern 45		9000

RUSHING         G         No.         YdG         YdL         NET         AvgPG         AvgPC         TD           Henry Chubb<         11         100         519         44         475         43.2         4.8         3           Curt Garrett         7         82         341         36         305         43.6         3.7         3           Tracy Soles         8         62         242         20         222         27.8         3.6         5           Jerome Jackson         11         39         122         11         111         10.2         8         0.7         8.0         0           Steve Griffin         1         1         0         7         -7         -7.0         -7.0         0           Team Rush         1         1         0         22         -22         -22.0         0           Rick Davis         6         18         34         70         -36         -6.0         -2.0         0           James Owens         339         169         14         .449         2258         15           Rick Davis         55         22         3         .400         377         2	Overall Record: 5-5-1 GSC: 2-4								
Curt Garrett         7         82         341         36         305         43.6         3.7         3           Tracy Soles         8         62         242         20         222         27.8         3.6         5           Jerome Jackson         11         39         122         11         111         10.1         2.8         1           Kelvin Sheppard         11         1         0         7         -7         -7.0         -7.0         0           Steve Griffin         1         1         0         7         -7         -7.0         -7.0         0           Rick Davis         6         18         34         70         -36         -6.0         -2.0         0           James Owens         10         63         145         307         -162         -16.2         -2.8         0           PASSING         ATT         COMP         INT         PCT         VDS         TD           James Owens         339         169         14         .449         2258         15           Rick Davis         55         22         3         .400         377         2           St	RUSHING G	No.	YdG	YdL	NET	AvgPG	AvgPC	TD	
Curt Garrett         7         82         341         36         305         43.6         3.7         3           Tracy Soles         8         62         242         20         222         27.8         3.6         5           Jerome Jackson         11         39         122         11         111         10.1         2.8         1           Kelvin Sheppard         11         1         0         7         -7         -7.0         -7.0         0           Steve Griffin         1         1         0         7         -7         -7.0         -7.0         0           Rick Davis         6         18         34         70         -36         -6.0         -2.0         0           James Owens         10         63         145         307         -162         -16.2         -2.8         0           PASSING         ATT         COMP         INT         PCT         VDS         TD           James Owens         339         169         14         .449         2258         15           Rick Davis         55         22         3         .400         377         2           St	Henry Chubb11	100	519	44	475	43.2	4.8	3	
Decimination			341	36	305	43.6	3.7	3	
Relvin Sheppard	Tracy Soles 8	62	242	20	222	27.8	3.6	5	
Steve Griffin	Jerome Jackson11	39	122	11	111	10.1	2.8	1	
Team Rush         1         1         0         22         -22         -22.0         -22.0         0           Rick Davis         6         18         34         70         -36         -6.0         -2.0         0           James Owens         10         63         145         307         -162         -16.2         -2.8         0           PASSING         ATT COMP INT PCT. YDS TD           James Owens         339         169         14         .449         2258         15           Rick Davis         55         22         3         .400         377         2           Steve Griffin         1         0         0         .000         0         0           Hugh Thompson         1         0         1         .000         0         0           RECEIVING         No.         YDS         AvgPC         CPG         TD           Carl Armstrong         61         1028         16.9         5.5         8           Kelvin Sheppard         31         491         15.8         2.8         4           Tracy Soles         16         209         13.1         2.0         2	Kelvin Sheppard11	1	8	0	8	0.7	8.0	0	
Rick Davis         6         18         34         70         -36         -6.0         -2.0         0           James Owens         10         63         145         307         -162         -16.2         -2.8         0           PASSING         ATT         COMP         INT         PCT         YDS         TD           James Owens         339         169         14         .449         2258         15           Rick Davis         55         22         3         .400         377         2           Steve Griffin         1         0         0         .000         0         0           Hugh Thompson         1         0         1         .000         0         0           RECEIVING         No.         YDS         AvgPC         CPG         TD           Carl Armstrong         61         1028         16.9         5.5         8           Kelvin Sheppard         31         491         15.8         2.8         4           Tracy Soles         16         209         13.1         2.0         2           David Williams         18         190         10.6         1.6         1      <	Steve Griffin 1	1	0	7	-7	-7.0	-7.0	0	
PASSING	Team Rush 1	1	0	22	-22	-22.0	-22.0	0	
PASSING         ATT         COMP         INT         PCT.         VDS         TD           James Owens         339         169         14         .449         2258         15           Rick Davis         55         22         3         .400         377         2           Steve Griffin         1         0         0         .000         0         0           Hugh Thompson         1         0         1         .000         0         0           RECEIVING         No.         YDS         AvgPC         CPG         TD           Carl Armstrong         61         1028         16.9         5.5         8           Kelvin Sheppard         31         491         15.8         2.8         4           Tracy Soles         16         209         13.1         2.0         2           David Williams         18         190         10.6         1.6         1           Cary Cody         9         170         18.9         1.0         0           Jerome Jackson         8         145         18.1         0.7         1           Curt Garrett         19         102         5.4         2.7	Rick Davis 6	18	34	70	-36	-6.0	-2.0	0	
Sames Owens	James Owens10	63	145	307	-162	-16.2	-2.8	0	
Rick Davis       55       22       3       .400       377       2         Steve Griffin       1       0       0       .000       0       0         Hugh Thompson       1       0       1       .000       0       0         RECEIVING       No.       YDS       AvgPC       CPG       TD         Carl Armstrong       61       1028       16.9       5.5       8         Kelvin Sheppard       31       491       15.8       2.8       4         Tracy Soles       16       209       13.1       2.0       2         David Williams       18       190       10.6       1.6       1         Cary Cody       9       170       18.9       1.0       0         Jerome Jackson       8       145       18.1       0.7       1         Cary Cody       9       170       18.9       1.0       0         Jerome Jackson       8       145       18.1       0.7       1         Cary Cody       9       170       18.9       1.0       0         Jerome Jackson       8       145       18.1       0.7       1         Larry Pividal <th>PASSING</th> <th></th> <th>AT</th> <th>T CC</th> <th>MP I</th> <th>INT PC</th> <th>r. YDS</th> <th>TD</th>	PASSING		AT	T CC	MP I	INT PC	r. YDS	TD	
Rick Davis         55         22         3         .400         377         2           Steve Griffin         1         0         0         .000         0         0           Hugh Thompson         1         0         1         .000         0         0           RECEIVING         No.         YDS         AvgPC         CPG         TD           Carl Armstrong         61         1028         16.9         5.5         8           Kelvin Sheppard         31         491         15.8         2.8         4           Tracy Soles         16         209         13.1         2.0         2           David Williams         18         190         10.6         1.6         1           Cary Cody         9         170         18.9         1.0         0           Jerome Jackson         8         145         18.1         0.7         1           Cary Cody         9         170         18.9         1.0         0           Jerome Jackson         8         145         18.1         0.7         1           Curt Garrett         19         102         5.4         2.7         0           R	James Owens		339	9 1	69	14 .44	9 2258	15	
Steve Griffin         1         0         0         .000         0         0           Hugh Thompson         1         0         1         .000         0         0           RECEIVING         No.         YDS         AvgPC         CPG         TD           Carl Armstrong         61         1028         16.9         5.5         8           Kelvin Sheppard         31         491         15.8         2.8         4           Tracy Soles         16         209         13.1         2.0         2           David Williams         18         190         10.6         1.6         1           Cary Cody         9         170         18.9         1.0         0           Jerome Jackson         8         145         18.1         0.7         1           Curt Garrett         19         102         5.4         2.7         0           Reggie Ford         8         101         12.6         0.7         1           Larry Pividal         3         62         20.7         3.0         0           Henry Chubb         12         61         5.1         1.1         0           Jay Coley									
Hugh Thompson				-				_	
Carl Armstrong       61       1028       16.9       5.5       8         Kelvin Sheppard       31       491       15.8       2.8       4         Tracy Soles       16       209       13.1       2.0       2         David Williams       18       190       10.6       1.6       1         Cary Cody       9       170       18.9       1.0       0         Jerome Jackson       8       145       18.1       0.7       1         Curt Garrett       19       102       5.4       2.7       0         Reggie Ford       8       101       12.6       0.7       1         Larry Pividal       3       62       20.7       3.0       0         Henry Chubb       12       61       5.1       1.1       0         Jay Coley       4       47       11.8       0.8       0         Richard Schielie       2       29       14.5       1.0       0         PASS INTERCEPTIONS       No.       YDS       TD         Timmy Massey       3       3       30       0         Jimmy Francis       3       20       0         Tracy Soles								_	
Kelvin Sheppard       31       491       15.8       2.8       4         Tracy Soles       16       209       13.1       2.0       2         David Williams       18       190       10.6       1.6       1         Cary Cody       9       170       18.9       1.0       0         Jerome Jackson       8       145       18.1       0.7       1         Curt Garrett       19       102       5.4       2.7       0         Reggie Ford       8       101       12.6       0.7       1         Larry Pividal       3       62       20.7       3.0       0         Henry Chubb       12       61       5.1       1.1       0         Jay Coley       4       47       11.8       0.8       0         Richard Schielie       2       29       14.5       1.0       0         PASS INTERCEPTIONS       No.       YDS       TD         Timmy Massey       3       30       0         Jimmy Francis       3       20       0         Tracy Soles       2       10       0         Teddy Watson       1       41       0 <td>RECEIVING</td> <td></td> <td></td> <td>N</td> <td>o. YD</td> <td>S AvgP</td> <td>C CPG</td> <td>TD</td>	RECEIVING			N	o. YD	S AvgP	C CPG	TD	
Kelvin Sheppard       31       491       15.8       2.8       4         Tracy Soles       16       209       13.1       2.0       2         David Williams       18       190       10.6       1.6       1         Cary Cody       9       170       18.9       1.0       0         Jerome Jackson       8       145       18.1       0.7       1         Curt Garrett       19       102       5.4       2.7       0         Reggie Ford       8       101       12.6       0.7       1         Larry Pividal       3       62       20.7       3.0       0         Henry Chubb       12       61       5.1       1.1       0         Jay Coley       4       47       11.8       0.8       0         Richard Schielie       2       29       14.5       1.0       0         PASS INTERCEPTIONS       No.       YDS       TD         Timmy Massey       3       30       0         Jimmy Francis       3       20       0         Tracy Soles       2       10       0         Teddy Watson       1       41       0 <td>Carl Armstrong</td> <td></td> <td></td> <td>6</td> <td>1 102</td> <td>8 16 9</td> <td>5.5</td> <td>8</td>	Carl Armstrong			6	1 102	8 16 9	5.5	8	
Tracy Soles       16       209       13.1       2.0       2         David Williams       18       190       10.6       1.6       1         Cary Cody       9       170       18.9       1.0       0         Jerome Jackson       8       145       18.1       0.7       1         Curt Garrett       19       102       5.4       2.7       0         Reggie Ford       8       101       12.6       0.7       1         Larry Pividal       3       62       20.7       3.0       0         Henry Chubb       12       61       5.1       1.1       0         Jay Coley       4       47       11.8       0.8       0         Richard Schielie       2       29       14.5       1.0       0         PASS INTERCEPTIONS       No.       YDS       TD         Timmy Massey       3       30       0         Jimmy Francis       3       20       0         Tracy Soles       2       10       0         Teddy Watson       1       41       0         David Gilyard       1       15       0         Jackson Mosley									
David Williams       18       190       10.6       1.6       1         Cary Cody       9       170       18.9       1.0       0         Jerome Jackson       8       145       18.1       0.7       1         Curt Garrett       19       102       5.4       2.7       0         Reggie Ford       8       101       12.6       0.7       1         Larry Pividal       3       62       20.7       3.0       0         Henry Chubb       12       61       5.1       1.1       0         Jay Coley       4       47       11.8       0.8       0         Richard Schielie       2       29       14.5       1.0       0         PASS INTERCEPTIONS       No.       YDS       TD         Timmy Massey       3       30       0         Jimmy Francis       3       20       0         Tracy Soles       2       10       0         Teddy Watson       1       41       0         David Gilyard       1       25       0         Jackson Mosley       1       17       0         Charles Smith       1       1<									
Cary Cody.       9       170       18.9       1.0       0         Jerome Jackson       8       145       18.1       0.7       1         Curt Garrett       19       102       5.4       2.7       0         Reggie Ford       8       101       12.6       0.7       1         Larry Pividal       3       62       20.7       3.0       0         Henry Chubb       12       61       5.1       1.1       0         Jay Coley       4       47       11.8       0.8       0         Richard Schielie       2       29       14.5       1.0       0         PASS INTERCEPTIONS       No.       YDS       TD         Timmy Massey       3       30       0         Jimmy Francis       3       20       0         Tracy Soles       2       10       0         Teddy Watson       1       41       0         David Gilyard       1       25       0         Jackson Mosley       1       17       0         Charles Smith       1       1       6       0         Cliff Fouty       1       3       0     <									
Serial								-	
Curt Garrett       19       102       5.4       2.7       0         Reggie Ford       8       101       12.6       0.7       1         Larry Pividal       3       62       20.7       3.0       0         Henry Chubb       12       61       5.1       1.1       0         Jay Coley       4       47       11.8       0.8       0         Richard Schielie       2       29       14.5       1.0       0         PASS INTERCEPTIONS       No.       YDS       TD         Timmy Massey       3       30       0         Jimmy Francis       3       20       0         Tracy Soles       2       10       0         Teddy Watson       1       41       0         David Gilyard       1       25       0         Jackson Mosley       1       17       0         Charles Smith       1       12       0         Elkannah Crockett       1       6       0         Cliff Fouty       1       3       0         PUNT RETURNS       No.       YDS       AVG       TD								-	
Reggie Ford       8       101       12.6       0.7       1         Larry Pividal       3       62       20.7       3.0       0         Henry Chubb       12       61       5.1       1.1       0         Jay Coley       4       47       11.8       0.8       0         Richard Schielie       2       29       14.5       1.0       0         PASS INTERCEPTIONS       No.       YDS       TD         Timmy Massey       3       30       0         Jimmy Francis       3       20       0         Tracy Soles       2       10       0         Teddy Watson       1       41       0         David Gilyard       1       25       0         Jackson Mosley       1       17       0         Charles Smith       1       12       0         Elkannah Crockett       1       6       0         Cliff Fouty       1       3       0         PUNT RETURNS       No.       YDS       AVG       TD					-			_	
Larry Pividal.       3       62       20.7       3.0       0         Henry Chubb       12       61       5.1       1.1       0         Jay Coley       4       47       11.8       0.8       0         Richard Schielie       2       29       14.5       1.0       0         PASS INTERCEPTIONS       No.       YDS       TD         Timmy Massey       3       30       0         Jimmy Francis       3       20       0         Tracy Soles       2       10       0         Teddy Watson       1       41       0         David Gilyard       1       25       0         Jackson Mosley       1       17       0         Charles Smith       1       12       0         Elkannah Crockett       1       6       0         Cliff Fouty       1       3       0         PUNT RETURNS       No.       YDS       AVG       TD									
Henry Chubb       12       61       5.1       1.1       0         Jay Coley       4       47       11.8       0.8       0         Richard Schielie       2       29       14.5       1.0       0         PASS INTERCEPTIONS       No.       YDS       TD         Timmy Massey       3       30       0         Jimmy Francis       3       20       0         Tracy Soles       2       10       0         Teddy Watson       1       41       0         David Gilyard       1       25       0         Jackson Mosley       1       17       0         Charles Smith       1       12       0         Elkannah Crockett       1       6       0         Cliff Fouty       1       3       0         PUNT RETURNS       No.       YDS       AVG       TD								_	
Jay Coley       4       47       11.8       0.8       0         Richard Schielie       2       29       14.5       1.0       0         PASS INTERCEPTIONS       No.       YDS       TD         Timmy Massey       3       30       0         Jimmy Francis       3       20       0         Tracy Soles       2       10       0         Teddy Watson       1       41       0         David Gilyard       1       25       0         Jackson Mosley       1       17       0         Charles Smith       1       12       0         Elkannah Crockett       1       6       0         Cliff Fouty       1       3       0         PUNT RETURNS       No.       YDS       AVG       TD	·							0	
Richard Schielie       2       29       14.5       1.0       0         PASS INTERCEPTIONS       No.       YDS       TD         Timmy Massey       3       30       0         Jimmy Francis       3       20       0         Tracy Soles       2       10       0         Teddy Watson       1       41       0         David Gilyard       1       25       0         Jackson Mosley       1       17       0         Charles Smith       1       12       0         Elkannah Crockett       1       6       0         Cliff Fouty       1       3       0         PUNT RETURNS       No.       YDS       AVG       TD					_			0	
Timmy Massey       3       30       0         Jimmy Francis       3       20       0         Tracy Soles       2       10       0         Teddy Watson       1       41       0         David Gilyard       1       25       0         Jackson Mosley       1       17       0         Charles Smith       1       12       0         Elkannah Crockett       1       6       0         Cliff Fouty       1       3       0         PUNT RETURNS       No.       YDS       AVG       TD					•			-	
Jimmy Francis       3       20       0         Tracy Soles       2       10       0         Teddy Watson       1       41       0         David Gilyard       1       25       0         Jackson Mosley       1       17       0         Charles Smith       1       12       0         Elkannah Crockett       1       6       0         Cliff Fouty       1       3       0         PUNT RETURNS       No.       YDS       AVG       TD	PASS INTERCEPTION	ONS				No.	YDS	TD	
Jimmy Francis       3       20       0         Tracy Soles       2       10       0         Teddy Watson       1       41       0         David Gilyard       1       25       0         Jackson Mosley       1       17       0         Charles Smith       1       12       0         Elkannah Crockett       1       6       0         Cliff Fouty       1       3       0         PUNT RETURNS       No.       YDS       AVG       TD	Timmy Massey					3	30	0	
Tracy Soles       2       10       0         Teddy Watson       1       41       0         David Gilyard       1       25       0         Jackson Mosley       1       17       0         Charles Smith       1       12       0         Elkannah Crockett       1       6       0         Cliff Fouty       1       3       0         PUNT RETURNS       No.       YDS       AVG       TD									
Teddy Watson       1       41       0         David Gilyard       1       25       0         Jackson Mosley       1       17       0         Charles Smith       1       12       0         Elkannah Crockett       1       6       0         Cliff Fouty       1       3       0         PUNT RETURNS       No.       YDS       AVG       TD								-	
David Gilyard       1       25       0         Jackson Mosley       1       17       0         Charles Smith       1       12       0         Elkannah Crockett       1       6       0         Cliff Fouty       1       3       0         PUNT RETURNS       No.       YDS       AVG       TD								-	
Jackson Mosley       1       17       0         Charles Smith       1       12       0         Elkannah Crockett       1       6       0         Cliff Fouty       1       3       0         PUNT RETURNS       No.       YDS       AVG       TD								-	
Charles Smith       1       12       0         Elkannah Crockett       1       6       0         Cliff Fouty       1       3       0         PUNT RETURNS       No.       YDS       AVG       TD								_	
Elkannah Crockett         1         6         0           Cliff Fouty         1         3         0           PUNT RETURNS         No.         YDS         AVG         TD								_	
Cliff Fouty								•	
							-	-	
	PUNT RETURNS			No.	Y	DS A	AVG	TD	
				30	1	99	6.6	0	

Overa	all Recor	rd: 5-5-1	<b>GSC: 2-4</b>		
KICKOFF RETURNS		No.	YDS	AVG	TD
Kelvin Sheppard		20	422	21.1	0
Curt Garrett			83	13.8	0
Reggie Ford		4	55	13.8	0
Jerome Jackson		2	44	22.0	0
Teddy Watson		2	29	14.5	0
Henry Chubb		2	25	12.5	0
Tracy Soles		1	13	13.0	0
Jay Coley		1	0	0.0	0
PUNTING	No.		YDS	AVG	Long
Brad Bauer	60		2228	37.1	55
Team Punt	1		35	35.0	35
SCORING	TD	PAT	2-PT	FG	TP
Carl Armstrong	8				48
Brad Bauer		24		8	48
Tracy Soles					42
Kelvin Sheppard	4		1		26
Curt Garrett					18
Henry Chubb	3				18
Jerome Jackson	2				12
David Williams	1		2		10
Reggie Ford Team Safety					6 2
Team Safety	••••••		••••••		2
SCORE BY QUARTER	S 1	2	3	4	TP
Opponents	59	102	60	77	298
Valdosta State	96	36	45	53	230
FUMBLE RECOVERIE	<u>s</u>				No.
Cliff Fouty					3
Eric Jarvis					3
David Niemeyer					2
Jody Allen					2
David Gilyard					1
Jimmy Francis					1
Tracy Soles					1
Chuck Dunmon					1
Mark Lawson					1
Jeff Hanton					1
Vince Capece					
Willie Jefferson		• • • • • • • • • • • • • • • • • • • •		• • • • • • • • • • • • • • • • • • • •	1

### Overall Record: 5-5-1 GSC: 2-4

### **DEFENSIVE STATISTICS**

PLAYER	UT	AT	TOTAL	FOR LOSS	FUMBLE RECOVERY	PASS INT.	PASS BrUP
Cliff Fouty	20	135	155	9	3	1	4
David Gilyard							
Jody Allen					2		
Harvey Carter			50	6	0	0.	0
Jimmy Francis		36	49	0	1	3 .	7
David Niemeyer		30	37	5	2	0.	0
Eric Jarvis		27	32	1	3	0.	0
Ashley Abrams		27	32	0	0	0.	4
Willie Jefferson		23	30	0	1	0.	0
Elkannah Crockett	7	21	28	1	0	1.	4
Jeff Hanton	7	19	26	0	1	0.	4
Timmy Massey	10	14	24	0	0	3 .	6
Ricky Sutton	7	15	22	4	0	0.	0
Brett Calzaretta	7	11	18	0	0	0.	0
Cary Arneson	2	14	16	0	0	0.	1
Pete Shutters	4	11	15	2	0	0.	0
Stacey Blake	2	12	14	0	0	0.	0
Teddy Watson	5.,	9	14	0	0	1 .	1
Chuck Dunmon	0	9	9	0	1	0.	0
Mark Lawson	3	6	9	0		0.	0
Vince Capece	1				1		
Alex McKinnie	2	6	8	0	0	0.	1
Don Pumphrey	0	7			0		
Robert Boyette	0	6			0		
Tracy Soles	2	4			1		
George Mackey	0	5	5	0	0	0.	0
Charles Smith	1				0		
Jackson Mosley		4			0		
John Gray		_			0		
Wayne Hamm					0		
Clint McCrory					0		
Kelvin Sheppard	1	0	1	0	0	0.	0

### INDIVIDUAL IN A GAME

MOST POINTS — 18, Tracy Soles vs. Kentucky State, Livingston; Carl Armstrong vs. Georgia Southern, 1982

LONGEST RUN FROM SCRIMMAGE — 43, Henry Chubb vs. Georgia Southern, 1982

MOST YARDS RUSHING — 134, Tracy Soles vs. Kentucky State, 1982

MOST YARDS LOST RUSHING — 77, James Owens vs. Jacksonville State, 1982

MUST RUSHING ATTEMPTS — 26, Curt Garrett vs. Central Florida, 1982

BEST RUSHING AVERAGE — 6.4, Tracy Soles vs. Kentucky State (21-134), 1982

MOST TDs RUSHING — 3, Tracy Soles vs. Kentucky State, 1982

BEST PASSING PERCENTAGE — .688, James Owens vs. Georgia Southern (22-32), 1982

MOST PASSES ATTEMPTED — 48, James Owens vs. Georgia Southern, 1982

MOST PASSES COMPLETED — 27, James Owens vs. Georgia Southern, 1982

MOST CONSECUTIVE COMPLETIONS — 6, James Owens vs. Georgia Southern, 1982

MOST TD PASSES THROWN — 4, James Owens vs. Georgia Southern, 1982

MOST YARDS PASSING — 406, James Owens vs. Georgia Southern, 1982

MOST PASSES HAD INTERCEPTED — 4, James Owens vs. Troy State, 1982

LONGEST PASS RECEPTION — 63, James Owens to Kelvin Sheppard vs. Troy State, 1982

MOST YARDS BY RECEIVING — 186, Carl Armstrong vs. Georgia Southern, 1982

MOST PASSES CAUGHT — 10, Carl Armstrong vs. Georgia Southern, 1982

MOST TD PASSES CAUGHT — 3, Carl Armstrong vs. Georgia Southern, 1982

MOST PASSES INTERCEPTED -1, several players

LONGEST INTERCEPTION RETURN — 41, Teddy Watson vs. Troy State, 1982

MOST FUMBLES RECOVERED — 1, several players

MOST PUNT RETURNS — 6, Jimmy Francis vs. Troy State, 1982

LONGEST PUNT RETURN — 30, Jimmy Francis vs. Mississippi College, 1982

MOST YARDS PUNT RETURNS — 61, Jimmy Francis vs. Mississippi College, 1982

MOST KICKOFF RETURNS — 5, Kelvin Sheppard vs. North Alabama, 1982

LONGEST KICKOFF RETURN — 42, Kelvin Sheppard vs. Livingston, 1982

MOST YARDS KICKOFF RETURNS — 91, Kelvin Sheppard vs. North Alabama, 1982

MOST FIELD GOALS ATTEMPTED — 3, Brad Bauer vs. Central Florida, 1982

MOST FIELD GOALS MADE — 2, Brad Bauer vs. Mississippi College, Central Florida, Kentucky State, 1982

LONGEST FIELD GOAL — 43, Brad Bauer vs. Troy State, 1982

MOST PATs ATTEMPTED — 6, Brad Bauer vs. Kentucky State, 1982

MOST PATs MADE — 6, Brad Bauer vs. Kentucky State, 1982

MOST TOTAL OFFENSE ATTEMPTS — 55, James Owens vs. Georgia Southern, 1982

MOST YARDS TOTAL OFFENSE — 363, James Owens vs. Georgia Southern, 1982

MOST PUNTS — 9, Brad Bauer vs. Delta State, 1982

LONGEST PUNT — 55 Brad Bauer vs. Georgia Southern, 1982

MOST TACKLES — 9, Cliff Fouty vs. Livingston, 1982

MOST ASSISTED TACKLES — 18, Harvey Carter vs. Georgia Southern, 1982

### INDIVIDUAL IN A SEASON

MOST PLAYS — 402, James Owens, 1982

MOST POINTS — 48, Carl Armstrong, Brad Bauer, 1982

MOST YARDS RUSHING — 475, Henry Chubb, 1982

MOST RUSHING ATTEMPTS — 100, Henry Chubb, 1982

MOST YARDS LOST RUSHING — 307, James Owens, 1982

BEST RUSHING AVERAGE PER CARRY — 4.8, Henry Chubb, 1982 (100-475)

BEST RUSHING AVERAGE PER GAME — 43.6, Curt Garrett, 1982 (305, 7 games)

MOST TDs RUSHING — 5, Tracy Soles, 1982

BEST PASSING PERCENTAGE — .449, James Owens, 1982

MOST PASSES ATTEMPTED — 339, James Owens, 1982

MOST PASSES COMPLETED — 169, James Owens, 1982

MOST COMPLETIONS PER GAME — 16.9, James Owens, 1982

MOST YARDS PASSING — 2258, James Owens, 1982

MOST YARDS PASSING PER GAME — 225.8, James Owens, 1982

MOST TD PASSES COMPLETED — 15, James Owens, 1982

MOST PASSES HAD INTERCEPTED — 14, James Owens, 1982

MOST YARDS BY RECEIVING — 1028, Carl Armstrong, 1982

MOST PASSES CAUGHT — 61, Carl Armstrong, 1982

MOST TD PASSES CAUGHT — 8, Carl Armstrong, 1982

MOST PASSES INTERCEPTED — 3, Jimmy Francis, Timmy Massey, 1982

MOST FUMBLES RECOVERED — 3, Cliff Fouty, Eric Jarvis, 1982

MOST FIELD GOALS ATTEMPTED — 13, Brad Bauer, 1982

MOST FIELD GOALS MADE — 8, Brad Bauer, 1982

MOST PATs ATTEMPTED — 26, Brad Bauer, 1982

MOST PATs MADE — 24, Brad Bauer, 1982

MOST PUNTS — 60, Brad Bauer, 1982

BEST PUNTING AVERAGE - 37.1, Brad Bauer, 1982

MOST PUNT RETURNS — 30, Jimmy Francis. 1982

MOST YARDS PUNT RETURNS — 199, Jimmy Francis, 1982

MOST KICKOFF RETURNS — 20, Kelvin Sheppard, 1982

MOST YARDS KICKOFF RETURNS — 422, Kelvin Sheppard, 1982

MOST YARDS TOTAL OFFENSE — 2096, James Owens, 1982

MOST TDs RUSHING AND RECEIVING - 7, Tracy Soles, 1982

MOST TACKLES — 20, Cliff Fouty, 1982

MOST ASSISTED TACKLES — 135, Cliff Fouty, 1982

### **TEAM IN A GAME**

MOST PLAYS — 87 vs. Central Florida, 1982

MOST POINTS - 48 vs. Kentucky State, 1982

MOST FIRST DOWNS — 25 vs. Georgia Southern, 1982

MOST RUSHES — 48 vs. Central Florida, 1982

MOST YARDS RUSHING — 217 vs. Kentucky State, 1982

MOST FIRST DOWNS RUSHING — 12 vs. Kentucky State, 1982

MOST TDs RUSHING — 4 vs. Kentucky State, 1982

MOST FIRST DOWNS PASSING — 19 vs. Georgia Southern, 1982

MOST PASSES ATTEMPTED — 48 vs. Georgia Southern, 1982

MOST FIRST DOWNS BY PENALTY — 2 vs. Jacksonville State, Albany State, UNA, Georgia Southern, 1982

MOST PASSES COMPLETED — 27 vs. Georgia Southern, 1982

MOST YARDS LOST RUSHING - 89 vs. Jacksonville, State, 1982

MOST YARDS PASSING - 406 vs. Georgia Southern, 1982

BEST RUSHING AVERAGE — 5.3 vs. Kentucky State, 1982

BEST PASSING PERCENTAGE - .688 vs. Georgia Southern, 1982

BEST AVERAGE PER COMPLETION — 22.5 vs. Troy State, 1982

MOST TDs PASSING — 4 vs. Georgia Southern, 1982

MOST PASSES HAD INTERCEPTED — 4 vs. Troy State, 1982

MOST PASSES INTERCEPTED — 3 vs. Troy State, Albany State, Livingston, 1982

MOST FUMBLES LOST — 2 vs. Troy State, Albany State, Kentucky State, Livingston, 1982

MOST FUMBLES RECOVERED — 4 vs. Kentucky State, 1982

BEST PUNTING AVERAGE — 48.0 vs. Georgia Southern, 1982

MOST PENALTIES — 12 vs. Livingston, 1982

MOST YARDS PENALIZED — 118 vs. Kentucky State, 1982

FEWEST PENALTIES — 2 vs. Georgia Southern, 1982

MOST TDs RUSHING AND PASSING — 6 vs. Kentucky State, 1982

FEWEST YARDS PENALIZED — 10 vs. Georgia Southern, 1982

MOST YARDS TOTAL OFFENSE - 470 vs. Kentucky State, 1982

LONGEST TD PLAY — 63-yard pass vs. Troy State, 1982

MOST PUNTS 9 vs. Delta State, 1982

MOST PUNT RETURNS — 6 vs. Troy State, 1982

MOST YARDS PUNT RETURNS — 61 vs. Mississippi College, 1982

MOST KICKOFF RETURNS — 6 vs. North Alabama, 1982

MOST YARDS KICKOFF RETURNS — 91 vs. North Alabama, 1982

MOST FIELD GOALS ATTEMPTED — 3 vs. Central Florida, 1982

MOST FIELD GOALS MADE — 2 vs. Mississippi College, Central Florida, Kentucky State, 1982

MOST PATs ATTEMPTED — 6 vs. Kentucky State, 1982

MOST PATs MADE — 6 vs. Kentucky State, 1982

### **TEAM IN A SEASON**

MOST WINS — 5, 1982

MOST LOSSES — 5, 1982

MOST TIES — 1, 1982

MOST POINTS — 230, 1982

MOST POINTS PER GAME — 20.9, 1982

MOST FIRST DOWNS — 193, 1982

MOST FIRST DOWNS RUSHING — 65, 1982

MOST FIRST DOWNS PASSING — 116, 1982

MOST FIRST DOWNS BY PENALTY — 12, 1982

MOST YARDS RUSHING 894 - 1982

MOST YARDS LOST RUSHING — 517, 1982

MOST YARDS PASSING — 2635, 1982

BEST RUSHING AVERAGE PER CARRY — 2.4, 1982

MOST PASSES ATTEMPTED — 396, 1982

BEST RUSHING AVERAGE PER GAME — 81.3, 1982

MOST PASSES COMPLETED — 191, 1982

BEST AVERAGE PER COMPLETION — 13.8, 1982

MOST TOUCHDOWNS - 29, 1982

MOST PASSES HAD INTERCEPTED — 18, 1982

MOST TDs RUSHING — 12, 1982

MOST TDs PASSING — 17, 1982

MOST YARDS TOTAL OFFENSE - 3543, 1982

MOST INTERCEPTIONS — 14, 1982

MOST INTERCEPTION RETURN YARDS — 164, 1982

MOST PUNTS — 60, 1982

BEST PUNTING AVERAGE — 37.1, 1982

MOST FUMBLES Lost — 12, 1982

MOST FUMBLES RECOVERED — 18, 1982

MOST PUNT RETURNS — 30, 1982

MOST YARDS PUNT RETURNS — 199, 1982

MOST KICKOFF RETURNS — 38, 1982

MOST YARD KICKOFF RETURNS — 675, 1982

MOST FIELD GOALS ATTEMPTED — 13, 1982

MOST FIELD GOALS MADE — 8, 1982

MOST PATS ATTEMPTED — 26, 1982

MOST PATs MADE — 24, 1982

MOST 2-POINT PATs ATTEMPTED — 3, 1982

MOST 2-POINT PATs MADE — 3, 1982

# INDIVIDUAL IN A GAME

RUSHING	NO.	PLAYER	SCHOOL	OPPONENT	YEAR
Most Attempts	. 41	Horace Belton	Southeastern	Delta State	1974
Most Net Yards Gained	. 307	Major Everett	Miss. College	Delta State	1981
Highest Avg. Per Rush	.21.3	Clarence Johnson	North Alabama	Valdosta, St.	1982
Most Consecutive Attempts	. 10	Ronald Joseph	Nicholls St.	Southeastern	1974
		Willie Dickson	Delta State	Troy State	1974
		Horace Belton	Southeastern	Delta State	1974
		Louis Henry	Nicholls St.	Southeastern	1977
FORWARD PASSING					
Most Attempts	. 51	Steve Lyles	Delta State	Miss. College	1981
Most Completions	. 27	Ed Lett	Jax State	North Alabama	1981
		James Owens	Valdosta St.	Ga. Southern	1982
Most Had Intercepted	. 4	Gene Estapa	Southeastern	Louisiana Tech	1972
		Kenny Pritchard	Nicholls St.	North Alabama	1973
		Ronnie Massey	Livingston	UT-Martin	1973
		Ted Bergeron	Nicholls St.	Jax State	1976
		Bobby Moore	Livingston	Troy State	1978
		Ed Lett	Jax State	UT-Chattanooga	1981
		Steve Lyles	Delta State	Miss. College	1981
		James Owens	Valdosta St.	Troy State	1982
Best Pct. Completed		Kirk Patterson	Jax State	Delta State	1981
Most Yards		James Owens	Valdosta St.	Ga. Southern	1982
Most TD Passes	. 4	Ralph Brock	Jax State	4 opponents	1972
		Ralph Brock	Jax State	Nicholls St.	1973
		David Bradberry	Delta State	Livingston	1973
		Steve Clark	North Alabama	Jax State	1974
		Ed Lett	Jax State	3 opponents	1981
		Fred Riley	North Alabama	SW Missouri St.	1981
		James Owens	Valdosta, St.	Ga. Southern	1982
		Ed Lett	Jax State	Delta State	1982
Consecutive Completions TOTAL OFFENSE		Tony Bowen	Delta State	Livingston	1978
Most Plays		Harold Hogan	Troy State	Southeastern	1972
Most Yards PASS RECEIVING	. 420	Harold Hogan	Troy State	Southeastern	1972
Most Caught	. 14	Donald Young	Jax State	North Alabama	1978
Most Yards		Perry Griggs	Troy State	North Alabama	1974
Most TDs		Roger Ralph	North Alabama	Jax State	1974
		Dwayne McKinney	UT-Martin	Morris Brown	1980
PASS INTERCEPTIONS					
Most Intercepted		Terry Stephens	Jax State	Alabama A&M	1981
Most Yards Returned	. 100	Nels Strickland	Livingston	North Alabama	1971
		Jimmy Randolph	UT-Martin	Morehead	1977
PUNTING					
Most Punts		David Brown	UT-Martin	Nicholls St.	1975
Best Average	54.4	Mike Quinn	Troy State	Southeastern	1977
PUNT RETURNS	_	I	Dales Co :	NI-male All I	1072
Most Returned	. 7	Larry Miller	Delta State	North Alabama	1972
		Virgil Seay	Troy State	Livingston	1979
Most Vanda Datamad	215	Jerry Reese	UT-Martin	Ft. Valley St.	1982
Most Yards Returned		Virgil Seay	Troy State	Livingston	1979
Best Avg. Per Return  KICKOFF RETURNS	39.3	Perry Griggs	Troy State	Livingston	1974
Most Returned	. 7	Hassell Walls	Jax State	Two Ctoto	1971
Wost Returned	. /	Jim Witt	North Alabama	Troy State Jax State	1971
Most Yards Returned	106	Burnis Rose	North Alabama	Miss. College	1974
SCORING	170	Duling Kosc	THOI III AIAUAIIIA	Miss. College	17/4
Most TDs	4	12 different players			
Most PAT Attempts Kicking	9	Joe Hix	Jax State	NE Louisiana	1973
Most PATs Made Kicking		Joe Hix	Jax State	NE Louisiana	1973
Most FGs Attempted		Jim Turcotte	Miss. College	Troy State	1981
Most FGs Made		Ronnie Slovensky	Livingston	Henderson St.	1974
		Ronnie Slovensky	Livingston	Nicholls St.	1974
		Mickey Hamilton	UT-Martin	Tennessee St.	1976
Most Points Scored	. 24	12 different players			_

# INDIVIDUAL IN A SEASON

RUSHING	NO.	PLAYER	SCHOOL	YEAR
Most Attempts	. 245	Horace Belton	Southeastern	1975
Most Net Yards		Calvin Howard	Miss. College	1979
Average Per Rush		Rogers Wilson	Southeastern	1974
Most Yards Per Game		Ezra Tate	Miss. College	1978
FORWARD PASSING				
Most Attempts	. 368	Ed Lett	Jax State	1982
Most Completions	. 201	Ed Lett	Jax State	1982
Most Had Intercepted	. 20	Gene Estapa	Southeastern	1972
Best Pct. Completed	. 61.5	Bobby Ray Green	Jax State	1978
Lowest Pct. Intercepted	. 1.8	Bobby Lee	Troy State	1975
Most Yards	. 2484	Ed Lett	Jax State	1982
Most TD Passes	. 21	Ed Lett	Jax State	1982
Most Yards Per Game	.225.8	James Owens	Valdosta St.	1982
Completion Avg./Game	. 17	Ed Lett	Jax State	1980
TOTAL OFFENSE				
Most Plays	. 449	Ed Lett	Jax State	1980
Most Yards	2330	Willie Tullis	Troy State	1980
Highest Avg. Per Play	. 7.6	Willie Tullis	Troy State	1980
Most TDs	. 22	Ralph Brock	Jax State	1973
Most Yards Per Game	. 233	Willie Tullis	Troy State	1980
PASS RECEIVING				
Most Caught	. 61	Carl Armstrong	Valdosta St.	1982
Most Yards	. 1028	Carl Armstrong	Valdosta St.	1982
Most TDs	. 8	Ronald George	UT-Martin	1977
		Dwayne McKinney	UT-Martin	1980
		Carl Armstrong	Valdosta St.	1982
PASS INTERCEPTIONS				
Most Intercepted	. 11	Stanley King	Livingston	1975
Most Yards Returned	. 269	Clay Blalack	UT-Martin	1976
Most TDs	. 4	Clay Blalack	UT-Martin	1980
PUNTING				
Most Punts	. 92	Carl Schultz	Southeastern	1971
Best Average	. 43.5	Gregg Lowery	Jax State	1982
PUNT RETURNS				
Most Returned	. 39	Jerome Coleman	Jax State	1977
Most Yards	. 457	Virgil Seay	Troy State	1979
Best Average	. 28	Perry Griggs	Troy State	1974
Most TDs	. 3	Perry Griggs	Troy State	1974
		Virgil Seay	Troy State	1979
KICKOFF RETURNS				
Most Returned	. 28	Billy Wilkins	UT-Martin	1982
Most Yards	. 581	Michael Kincaid	Miss. College	1982
Best Average	. 29.7	Larry Lightfoot	Livingston	1973
Most TDs	. 1	11 different players		
SCORING				
Most TDs	. 16	Walter Broughton	Jax State	1982
Most PAT Attempts Kicking	. 41	Rocky Riddle	Jax State	1977
Most PATs Made Kicking	. 38	Rocky Riddle	Jax State	1977
Most Consecutive PATs	. 32	James Mullinax	Livingston	1975
Most Two-Point Attempts		Clemit Spruiell	Livingston	1971
Most Two-Pointers Made	. 3	Roger Ralph	North Alabama	1975
		Cedric Brownlee	Jax State 1980	
Most FGs Attempted	. 24	Nelson McMurrain	North Alabama	1980
Most FGs Made	. 16	Nelson McMurrain	North Alabama	1980
Most Points Scored Kicking		Nelson McMurrain	North Alabama	1980
Most Points Scored	. 96	Walter Broughton	Jax State	1982

### **TEAM IN A GAME**

RUSHING	NO.	SCHOOL	OPPONENT	YEAR
Most Attempts	. 80	Livingston	Northern Michigan	1975
Most Yards		North Alabama	Valdosta St.	1982
Most Yards Lost		Nicholls St.	Jax State	1974
Most Net Yards	. 545	North Alabama	Valdosta St.	1982
Best Average Per Rush		North Alabama	Valdosta St.	1982
Most TDs		Miss. College	Arkansas-Monticello	1975
		North Alabama	Valdosta St.	1982
FORWARD PASSING				
Most Attempts	. 59	Delta State	Miss. College	1981
Most Completions		Jax State	Miss. College	1982
Most Yards		Jax State	Miss. College	1982
Most TDs		Jax State	3 opponents	1981
141031 1123	. ,	Jax State	Miss. College	1982
Most Without Interception	. 46	Jax State	Miss. College	1982
TOTAL OFFENSE	. 40	Jax State	Wilss. College	1702
	0.5	I Ct-t-	Y total and an	1070
Most Plays		Jax State	Livingston	1978
Most Yards		Jax State	Miss. College	1982
Best Avg. Yards Per Play	. 8.5	North Alabama	Valdosta St.	1982
PASS INTERCEPTIONS				
Most Intercepted	. 6	North Alabama	Nicholls St.	1973
		Miss. College	Harding	1976
		Troy State	Tennessee Tech	1978
		Livingston	Delta State	1979
Most Yards Returned PUNTING	. 140	Troy State	Tennessee Tech	1978
Most Punts	. 14	UT-Martin	Nicholls St.	1975
		Miss. College	Livingston	1976
PUNT RETURNS			e e	
Most Returned	10	Nicholls St.	Southeastern	1976
Most Yards Returned		Troy State	Livingston	1976
KICKOFF RETURNS	. 221	110y State	Livingston	1970
Most Returned		Niamah, Alabama	Jax State	1971
		North Alabama		
Most Yards Returned SCORING	. 322	Troy State	North Alabama	1975
Most TDs	. 9	Jax State	NE Louisiana	1973
Most 1Ds	. ,	Troy State		1973
		Jax State	Livingston	
Mark DATA Mada Vialia	0		Liberty Baptist	1981
Most PATs Made Kicking		Jax State	NE Louisiana	1973
Most FGs Made	. 4	Livingston	Nicholls St.	1974
		Livingston	Henderson St.	1974
		UT-Martin	Tennessee Tech	1976
Most Points	. 64	Troy State	Livingston	1979
PIDGE DOMAIG		Jax State	Liberty Baptist	1981
FIRST DOWNS				
Most Rushing		North Alabama	Valdosta St.	1982
Most Passing		Jax State	North Alabama	1978
Most by Penalties	. 6	Delta State	Liberty Baptist	1982
		Delta State	Jax State	1982
Most Total	. 30	Jax State	North Alabama	1974
FUMBLES				
Most Fumbles	. 9	Livingston	Southeastern 1974	
		Nicholls St.	Delta State	1976
		Troy State	Southern Miss.	1977
		Miss. College	Delta State	1982
Most Fumbles Lost	. 7	Delta State	North Alabama	1972

### **TEAM IN A SEASON**

RUSHING	NO.	TEAM	YEAR
Most Attempts	828	Livingston	1975
Most Yards		Livingston	1975
Most Yards Lost		UT-Martin	1975
Best Average Per Game		Miss. College	1979
Most Attempts	433	Jax State	1982
Most Completions		Jax State	1982
Most Had Intercepted	22	Southeastern	1972
Most Yards		Jax State	1982
Most TDs	28	Jax State	1981
Best Completion Pct	59	Jax State	1981
*	9.6		1974
Best Avg. Gain Per Attempt		Troy State	
Best Avg. Gain Per Completion		Livingston	1975
Best Avg. Yards Per Game		Jax State	1982
Most Without Interception TOTAL OFFENSE	77	Troy State	1971
Most Plays	1055	Jax State	1977
Most Yards	4777	Jax State	1977
Best Average Per Play	5.9	Troy State	1980
Best Average Per Game	402.9	UT-Martin	1977
Most Intercepted	28	Livingston	1971
Most Yards Returned	485	UT-Martin	1976
Best Avg. Per Return	27	Troy State	1979
Most TDs	6	UT-Martin	1976
Most Punts	92	Southeastern	1971
Fewest Punts.	38	North Alabama	1975
		Jax State	1982
Best Average			
Most Punts Had Blocked	5	Livingston Troy State	1976 1978
PUNT RETURNS			
Most Returned	48	Nicholls St.	1976
Most Yards	495	Jax State	1972
Best Average Per Return	17.8	Troy State	1979
Most Returned	54	North Alabama	1971
Most Yards	952	North Alabama	1971
Best Avg. Per ReturnSCORING	26.5	Livingston	1972
Most TDs	43	Jax State	1977
Most PATs Kicking	40	Jax State	1981
Most Two-Point Attempts	10	Troy State	1974
Most Two-Pointers Made	6	North Alabama	1975
Most FGs Made	16	North Alabama	1980
Most Safeties.	4	North Alabama	1980
Most Points	414	Jax State	1982
Most Points Per Game	35.4	Jax State	1973
FIRST DOWNS			
Most Rushing		Livingston	1975
Most Passing		Valdosta St.	1982
Most By Penalties	28	Delta State	1982
Most Total	274	Jax State	1977

### TEAM IN A SEASON

PASSING YARDS	COMP-ATT	YARDS	TD	PCT.	INT
Ed Lett, JSU (79-82)	563-1027	7145	61	.548	42
Willie Tullis, TSU (78-80)		4661	25	.509	23
Bobby Ray Green, JSU (74-78)		3428	20	.595	21
Bobby Lee, TSU (72-75)	190-351	3278	25	.543	13
Alvin Smalls, UT-M (75-77)	200-441	2866	23	.453	17
RUSHING YARDS	ATT	YARDS		AVG.	TD
Major Everett, MC (79-82)	597	3459		5.8	32
Horace Belton, SE (73-75)		3222		4.7	31
Ezra Tate, MC (74-78)		3116		5.5	26
Boyce Callahan, JSU (71-73)		2944		4.9	29
Lawson Fletcher, UNA (78-82)	490	2432		5.0	22
TOTAL OFFENSE	PLAYS	RUSH	PASS	TOTAL	TDR
Ed Lett, JSU (79-82)	1263	-371	7145	6774	65
Willie Tullis, TSU (78-80)		1149	3456	4605	40
Alvin Smalls, UT-M (75-77)		1250	2866	4116	30
David Bradberry, DSU (72-73)	647	1188	2616	3804	30
Bobby Ray Green, JSU (74-78)	) 754	31	3428	3459	38
Major Everett, MC (79-82)	597	3459	0	3459	32
RECEIVING	PASSES	YARDS		AVG.	TD
Robert Hill, MC (73-75)	131	1768		13.7	12
Donald Young, JSU (76-78)	128	1680		13.1	7
Roger Ralph, UNA (73-75)		1932		15.3	14
Perry Griggs, TSU (73-76)	110	1975		17.9	19
Gerald Butler, NSU (73-76)		1470		14.0	11
PUNTING AVERAGE		PUNTS		YARDS	AVG.
Gregg, Lowery, JSU (79-82)		278		11,576	41.6
Randy Walker, NW (72-73)		125		5,169	41.4
Terry Magee, NSU (72-75)		292		11,966	40.9
Mike Quinn, TSU (77-80)				8,461	39.7
Dale Mathis, UNA (71-73)		125		4,937	39.4
PUNT RETURN YARDS	RET	YARDS		AVG.	TD
Virgil Seay, TSU (78-79)	47	783		16.6	5
Wayne Bond, JSU (71-73)	47	780		16.5	1
Des Ball, DSU (78-82)	93	755		8.1	4
Michael Kincaid, MC (79-82)	75	736		8.9	3
Clayton Lundy, UNA (73-76)	86	728		8.5	2
KICKOFF RETURN YARDS	RET	YARDS		AVG.	TD
Burnis Rose, UNA (74-76)	62	1681		27.1	0
Michael Kincaid, MC (79-82)		1494		23.3	0
Perry Griggs, TSU (73-76)		1375		23.3	1
Randall Mallard, LU (78-82)		1297		21.3	2)
Jessie Jackson, DSU (75-77)		1192		23.8	1
PASS INTERCEPTIONS	INT	YARDS		AVG.	TD
Tyrone Ferguson, TSU (74-77)		136		8.5	1
Stanley King, LU (75-77)		233		21.5	2
Robert Hudson, MC (75-78)		219		14.6	3
Robbie Hudson, UNA (72-75).		122		8.1	0
John Kelly, NW (72-73)		174		12.4	0
KICK SCORING	EP-EPA	FG-FGA		TOTAL	
Nelson McMurrain, UNA (78-		40-64		224	
Rocky Riddle, JSU (76-79)		28-54		200	
James Mullinax, LU (75-78)		30-55		163	
Ronnie Slovensky, LU (72-74).		28-37		148 125	
Jim Turcotte, MC (79-82)		17-25	FG	2-PT.	TOTAL
SCORING Nelson McMurrain, UNA (78-	<b>TD</b> 81) 0	<b>EP</b> 104	40	2-P1.	224
Major Everett, MC (79-82)		0	0	2	214
Rocky Riddle, JSU (76-79)		116	28	0	200
Horace Belton, SE (73-76)		0	0	ő	196
Boyce Callahan, JSU (71-73)		0	0	0	174
Boyce Cananan, 350 (71-75)		•	v	v	1/4

# Area Press, Radio & TV Outlets

Sport Editor\* Valdosta Daily Times Box 968 Valdosta, GA 31601

Sports Editor\*
The Spectator
Valdosta State College
Valdosta, GA 31698

Ray McNulty Times-Union Sports One Riverside Drive Jacksonville, FL 32202

Earnest Reese Journal-Constitution Sports Box 4689 Atlanta, GA 30302

Andy Cook Macon Telegraph Box 4167 Macon, GA 31213

Sports Desk Associated Press 30 Pryor St. SW Atlanta, GA 30335

Sports Desk, UPI 1819 Peachtree Road Suite 415 Atlanta, GA 30367

Sports Desk Georgia Radio News 50 Pharr Road NE Atlanta, GA 30363 Sports Desk, Georgia Network 1800 Peachtree Suite 808 Atlanta, GA 30309

Sports Director WVSC-TV Valdosta State College Valdosta, GA 31698

Sports Director WVGA-TV Box 1588 Valdosta, GA 31601

Sports Director WALB-TV Box 3130 Albany, GA 31706

Sports Director WCTV-TV Box 3048 Tallahassee, FL 32303

Sports Director# WVLD Box 1529 Valdosta, GA 31601

Sports Director WLGA-FM Box 1327 Valdosta, GA 31601

Sports Director WGAF Box 100 Valdosta, GA 31601 Sports Director WJEM Box 368 Valdosta, GA 31601

Sports Director WGOV Box 1207 Valdosta, GA 31601

Sports Director# WTIF Box 968 Tifton, GA 31794

Sports Director# WMOG Box 100 Brunswick, GA 31520

Sports Director# WMAF Country Club Road Madison, FL 32340

Sports Director# WOFF Box 434 Camilla, GA 31730

Sports Director# WDDQ Box 508 Adel, GA 31620

\*Will use photos.

#A Blazer Football
Network station.
WVLD is the flag station



# Voice of the Blazers

Pete Butler, 24, came to Valdosta in May 1982 to head up the sports program at WVLD, which is the flag station for all Blazer sports. The Kentucky native is a graduate of Red Bank High School in Chattanooga and Middle Tennessee State University in Murfreesboro, where he was sports director at WMOT-FM for two years.

Butler has organized a total sports program for WVLD with an emphasis on Valdosta State athletics. WVLD is building a network of other radio stations which will carry Blazer football and basketball games.

# Composite Football Schedule of 1983 Opponents

						11						_
Georgia Southern	Livingston	Kentucky State	North Alabama	West Georgia	Jacksonville State	Delta State	Central Florida	Savannah State	Troy State	Mississippi College	Valdosta State	*Night Game (HC) Homecoming
Open	Miles*	at Kentucky Wesleyan	Open	Open	at UT Chattanooga*	Open	Elizabeth City State*	at Middle Tennessee State	Tuskegee Institute in Montgomery	at Southeastern Louisiana*	Open	Sept.3
Central Florida*	Arkansas Tech*	Morehead State	Open	Gardner Webb*	Alabama A & M*	at Ouachita Baptist*	at Georgia Southern*	Tuskegee Institute*	Nicholls State*	at VSC*	Mississippi College	Sept. 10
Presbyterian* in Savannah	at North Alabama*	at Austin Peay*	Livingston*	Delta State	Open	West Georgia	at Southeastern Louisiana*	Open	VSC*	at Stephen F. Austin*	at Troy State*	Sept. 17
Troy State*	at UT Martin*	at Knoxville*	at Central Florida*	Jacksonville State*	at West Georgia*	at Southeast Missouri State*	North Alabama*	at VSC	at Georgia Southern*	Southern Arkansas	Savannah State*	Sept. 24
Gardner Webb*	at Jacksonville State*	Open	Delta State	UT Martin*	Livingston*	at North Alabama*	VSC*	Morris Brown*	at Mississippi College*	Troy State*	at Central Florida*	Oct. 1
Open	West Georgia*	at Clark	at Alabama A & M*	at Livingston*	at Mississippi College*	at VSC*	Bethane Cookman*	at Mars Hill	Southeastern Louisiana*	Jacksonville State*	Delta State* (HC)	Oct. 8
at East Tennessee State	Open	Central State (HC)	at UT Martin*	Open	at VSC*	Troy State	*IMV	Clark (HC)	at Delta State	at Quachita Baptist	Jacksonville State*	Oct. 15
Newberry* in Augusta	Delta State (HC)	at Arkansas Pine Bluff	at 110 tate	VSC*	Tuskegee Institute*	at Livingston	Open	at Morehouse	North Alabama (HC)	UT Martin* (HC)	West Georgia* in Columbus	Oct. 22
at Catawba	at Mississippi College*	at Hillsdale	VSC	Newberry (HC)	at Delta State	Jacksonville State	at Austin Peay	Open	at UT Martin	Livingston*	at North Alabama*	Oct. 29
at Wafford*	Troy State*	at VSC*	Mississippi College (HC)	at Morehouse*	UT Martin (HC)	Open	at Carson Newman	at Fort Valley State	at Livingston*	at North Alabama	Kentucky State*	Nov. 5
Mars Hill* (HC)	VSC*	Fort Valley State	at West Georgia	North Alabama	Troy State	at UT Martin	Nicholls State*	Albany State*	Jacksonville State	Open	at Livingston*	Nov.12
at VSC*	Open	Wayne State	Jacksonville State	at Liberty Baptist	at North Alabama	Mississippi College	Fort Lewis*	Alabama A & M*	Open	Delta State	Georgia Southern*	Nov. 19
at Savannah State*	Open	Open	Open	Open	Open	Open	Open	Georgia Southern*	Open	Open	Open	Nov. 24