

## To The Working Media

PRESS BOXES: Rebuilt Cleveland Field and Bazemore-Hyder Stadium, the football home of Valdosta State's Blazers, is topped on both sides by press boxes to accommodate event personnel. The booth on the south (home) side will house game operations, media, sports information, home coaches, home radio and filmers for both teams. The booth on the north (visitor) side will house visiting coaches, visiting radio and film crews for coachesí shows and television stations.

PRESS BOX SERVICES: Standard services are provided in both press boxes for media personnel - flip cards, cumulative statistics, media guides, programs, playbyplay accounts at the conclusion of each quarter, abbreviated statistics at halftime and complete final statistics as soon as possible at the end of the game. Ample telephone service is available. Soft drinks and a snack will be served.

MEDIA CREDENTIALS: Contact Steve Roberts, SID, for press passes as far in advance as possible. Passes will be mailed if time permits. If not, they will be left at the Will Call table at the southeast corner of Cleveland Field. The passes will be at the Will Call table two hours before kickoff.

MEDIA PARKING: Parking for the media is available in a lot near southwest end of Cleveland Field. The media credential serves as the parking pass.

RADIO: Valdosta State has a radio booth in the south side press box for the originating station for the Blazer Football network. A modular plug phone line is provided the official broadcast team of the opponent for each game. The visiting radio crew will work from the lower level of the north side press box and should obtain permission and credentials in advance from Steve Roberts, SID. The visiting radio phone number as well as a trouble number will be given on request.

FILM: Official game filmers will shoot from the press box on the south side. Coaches' show filmers, television film crews and tape delay television will use the film deck on the second level of the press box on the north side. Media can also film from either sideline (goal line to the 25-yard-line).

SCOUTS: Requests for scouting credentials should be made directly to Steve Roberts, SID, early during the week of the game to be scouted.

**OFFICES:** Offices of all football coaches are located in the old gymnasium, which also houses the football fieldhouse. The offices of the athletic director, ticket manager and sports information director, are located in the physical education complex.

**CREDITS:** Editor and Writer: Steve Roberts; Design & Printing: Colson Printing Company, Valdosta, GA

Sports Information Mailing Address: Steve Roberts Sports Information Director Athletic Department Valdosta State University Valdosta, GA 31698

#### PHOTO CREDITS

Many thanks to Valdosta Daily Times photographers Paul Leavy and Mike Tanner, professional photographers Ellen Wiley, Jack Hartley, Ed Doherty and Wes Sewell of Valdosta and the University Relations staff for their time and talent which produced the photos in this media guide.



## VALDOSTA STATE SPORTS OUTLETS

College Writer (TBA) College Writer Valdosta Daily Times P.O. Box 968 Valdosta, GA 31698 229-244-1880

**Tiffany Farrow** Valdosta Daily Times P.O. Box 968 Valdosta, GA 31698 229-244-1880

Christian Malone Valdosta Daily Times P.O. Box 968 Valdosta, GA 31698 229-244-1880

Paul Leavy Valdosta Daily Times P.O. Box 968 Valdosta, GA 31698 229-244-1880

**Dick Rockey** 807 Mill Pond Road Valdosta, GA 31602 229-247-7669

Mike DiRocco FTU Sports P.O. Box 1949-F Jacksonville, FL 32231 904-359-4246

Alex Abrams FTU Sports P.O. Box 1949-F Jacksonville, FL 32231 904-359-4246

**Derrick Mahone** Atlanta J-C Sports P.O. Box 4689 Atlanta, GA 30302 404-526-5794

Sports Editor The Spectator Valdosta State University Valdosta, GA 31698 229-333-5685

Walter Rollenhagen **Communication Arts** Valdosta State University Valdosta, GA 31698 912-333-7156

Macon Telegraph Sports P.O. Box 4167 Macon, GA 31213 478-744-4302

Sports Editor Times-Enterprise Sports P.O. Box 650 Thomasville, GA 31792 229-226-2400

Wavne Grandy **Observer Sports** P.O. Box 889 Moultrie, GA 31768 229-985-4545

Steve Carter Gazette Sports P.O. Box 708 Tifton, GA 31794 229-382-4321

**Daniel Shirley** Herald Sports P.O. Box 48 Albany, GA 31703 229-888-9305

Sports Editor Waycross Journal Herald P.O. Box 219 Waycross, GA 31501 912-283-2244

Melissa Maikos WCTV-TV Sports P.O. Box 3048 Tallahassee, FL 32303 850-893-2126

TBA WALB-TV Sports P.O. Box 3130 Albany, GA 31708 229-446-4042

**Robert Hydrick** WALB-TV Sports P.O. Box 3130 Albany, GA 31708 229-446-4043

Tom Odom P.O. Box 2736 Valdosta, GA 31604

Scott James **RTG** Media P.O. Box 1327 Valdosta, GA 31603 229-244-8642





## Valdosta State University...General Information

### ATHLETIC STAFF

POSITION/NAME	(Area Code 2 OFFICE	HOME
Faculty Athletic Represent	tative	
Bobby Tucker		794-3649
Athletic Director		
Herb Reinhard		241-8504
Secretary: Debbie Wisenbaker		NA
Secretary: Mary Frances Hightower	333-5890	NA
Athletic Advancement Dir	ector	
Lynne Sourwine-Capece		NA
Athletic Development Dire		
Bill England		242-7413
Baseball		
Tommy Thomas		245-0303
Assistant: Shannon Jernigan		241-7168
Basketball (Men)		
Mike Helfer		TBA
Assistant: TBA		TBA
Basketball (Women)		
Kiley Hill		563-2910
Assistant: Jennifer Head		671-1519
		0/1-1319
Cheerleading Coach	000 5000	NA
Dante Tennant	333-5890	NA
Cross Country		
Craing Barnes (men)	333-5890	245-7492
Dance Team Coordinator		
Karen Cook		NA
Football		
Chris Hatcher	333-5970	NA
Secretary: Debi Frocks		NA
Golf		
Jared Purvis	333-5890	219-7316
Maintenance, Travel		
Mickey Woods	333-5890	253-9130
Softball		
Thomas Macera	333-5890	630-6505
Sports Information		
Steve Roberts		244-6560
Strength & Conditioning		
Michael Doscher		253-9292
Tennis		
John Hansen	.333-5890	244-4790
Ticket Manager		
Bill England	332,5890	242-7413
Trainer		#1#*1110
Russ Hoff	222 7161	242-5327
Assistant: Bobby Tucker		794-3649
Assistant: Lori Howard		247-8782
Assistant: Chuck Conner		241-5752
Assistant: Stacey Walters		333-0992
Volleyball		0.09-0932
Sia Poyer	222 5500	052 1000
Sua royer		200-1222

### CONTENTS

Athletic & Football Staffs	
Valdosta State University, VSU President 2-3	
Athletic Director	
Head Coach6-7	
Assistant Coaches	
Strength and Conditioning Complex11	
Air Blazers 12	
Outlook14-16	
Players	
Signees, Support Staff	
Rosters	
Gulf South Conference	
Sports Medicine	
Opponents	
Blazers on the Road	
All-Time Record, Future Schedules40	
2004 In Review	
Records	
Lettermen	
VSU Pros	
VSU All-Americans	
Hall of Fame	
Harlon Hill Trophy	
Bazemore-Hyder Stadium72	
Composite Schedule Inside Back Cover	

## FOOTBALL STAFF

Head Coach Chris Hatcher
Alma Mater Valdosta State 1995
Collegiate Record
Record at VSU same
Office Phone 229-333-5970
Best Time To Call Mornings
Assistant Coaches
Assistant Head Coach, Offensive Line
Shawn Bostick
Offensive Coordinator, Receivers
David Dean
Runningbacks Lee Tarpley
Defensive Coordinator, Linebackers
Ashley Anders
Secondary Keith Hatcher
Defensive Line Earl Chambers
Strength and Conditioning Michael Doscher
Certified Athletic Trainer Russ Hoff
Assistants Bobby Tucker, Stacey Walters
Lori Howard, Chuck Conner
Football Secretary Debi Frocks

### FOOTBALL CONTACTS



Chris Hatcher, Head Coach

Office: (229) 333-5970 email: football@valdosta.edu



Steve Roberts, SID

Office: (229) 333-5903 Home: (229) 244-6560 email: sroberts@valdosta.edu



Herb Reinhard, Athletic Director

Office: (229) 333-5890 Home: (229) 241-8504 email: hreinhar@valdosta.edu

> Website: http://www.valdosta.edu/athletics FAX: (229) 333-5972

## QUICK FACTS

Location Valdosta, Ga.
Enrollment
President Dr. Ronald M. Zaccari
Athletic Director Herb Reinhard
Football Coach Chris Hatcher
Athletic Affiliation Gulf South Conference,
NCAA Division II
Nickname Blazers
Colors Red and Black
StadiumBazemore-Hyder
(10,100, field turi

## Valdosta State University...Pathway To Success



Valdosta State University is just the right size...big enough to offer outstanding faculty, extensive academic programs and social opportunities of a major university and small enough to provide the personal attention you would expect of a selective private college.

The campus is noted for its natural beauty and awardwinning design. About the campus...pines, palms, dogwoods, camellias, lots of azaleas, and vast green lawns...well, you get the idea. It's a beautiful campus. When you arrive, you will feel good – the way you should feel about a university.

It is ideally located...look at a map, you'll see the university is just above the Florida line on Interstate 75 within easy driving distance of the beaches, resorts and recreational areas of Georgia and Florida.

Valdosta State is a true learning community where professors and students learn from one another in a friendly and supportive academic environment. The university recognizes it is simply not enough to relay information; the mission focuses on the long-term, total educational experience of every student. Its success is measured by your success.

Valdosta State's greatest strength is its faculty, whose



Pound Hall on North Campus houses the Harley Langdale Jr. College of Business Administration.



West Hall, located in the center of Valdosta State University's main campus, houses the offices of the president and vice president for academic affairs as well as several academic departments.

primary focus is on teaching. They care about their students and challenge them to fulfill their academic potential. Every course is taught by experienced professors with world-class credentials, not by graduate assistants. There are more than 400 men and women on the university's faculty and more than 78 percent of them hold the terminal degree in their field. They're not here by accident. They choose to teach at Valdosta State because it's the kind of place where they can make a difference. And faculty members are approachable. They welcome the opportunity to talk to you about career opportunities, give advice, engage you in research, or even help you find a tutor if you need assistance.

As Valdosta State passes an enrollment of 11,000 this fall, it is just the right size. The university is large enough to offer more than 90 degree programs of study, yet small enough to offer the individualized attention you deserve. The average undergraduate class size is 24, with a student-to-faculty ratio of 18-to-1. This ratio allows meaningful interaction between faculty and students, which is important.

The strength of Valdosta State's student body lies in its diversity. The university currently has students from 46 states and more than 50 foreign countries. The students are exactly like you – and yet totally different. All students are around people who make them feel right at home here but also challenge them with different perspectives on life.

In addition to offering a broad range of academic majors, Valdosta State offers the kind of curriculum that will prepare you for today's constantly changing work environment. There are programs that you would expect to find at almost any college, but there are also a number of programs found only at larger universities.

The intercollegiate athletics program at Valdosta State consists of six men's (football, basketball, baseball, tennis, golf and



## Dr. Ronald M. Zaccari, VSU President

New Year's Eve 2001 will be remembered as the day Dr. Ronald M. Zaccari, a sculptor, artist, administrator and veteran educator, was named the new president of Valdosta State University. The effective date was January 7, 2002, making Zaccari the seventh president in the history of VSU. He succeeded Dr. Hugh C. Bailey, who served the institution with distinction for 23 years.

Zaccari, president emeritus of West Liberty State College in West Liberty, WV, is a professor of art and an accomplished sculptor. He served as president of West Liberty State, a four-year public institution, from 1996 until he retired in August of 2001 to work on commissioned sculptures. He soon found retirement, even with his art work, left him with too much time on his hands, and he pursued and was rewarded with the VSU presidency.


Once on board, the new president hit the ground running. He is actively involved in productive partnerships with city and county governments, city and county school systems, medical community, chamber of commerce and other local and regional organizations committed to enhancing the educational, cultural and economic development of the region.

He is an active participant in the recently formed Partnership for Metropolitan Development, a group which will serve as a catalyst for creative thinking to promote a strategic vision for the region and which will build partnerships to enhance economic development.

"I really don't understand how VSU can adapt to the next five to ten years of dynamic challenges without a well-defined plan," Zaccari said. "The campus must demonstrate a system of measuring its goals and action steps. The planning process will evolve to an annual planning retreat, an annual celebration of accomplishments and an annual cycle where new priorities take the place of those that have been completed. The process can be described as constant."

Prior to the West Liberty State appointment, Zaccari was provost and vice president for academic affairs at Southeastern Louisiana University in Hammond, La., an institution of about 13,000 students, from 1994-96. Zaccari joined Southeastern Louisiana in 1977 as head of the Visual Arts Department, serving in that post until 1982.

He held a wide variety of administrative posts at the university, while simultaneously serving as a professor of art, including serving as dean of the College of Education, assistant vice president for academic affairs, acting provost, and associate provost for academic and student affairs. Zaccari began his career as a faculty member in 1967, as an assistant professor of art at



Edinboro State College, in Edinboro, Pa.

He also was as an associate professor of art at the University of Colorado, from 1973-77. Zaccari holds a B.S. from the State University at Slippery Rock, in Slippery Rock, Pa, a M.Ed. from the University of Pittsburgh (Pa.), and an Ed.D. from The Pennsylvania State University. He has been active with statewide and national professional and higher education associations and is the recipient of numerous federal, state and private sector grants for his work.

He is married, and he and his wife Nancy, a very active player in the university's many activities, have two grown sons, Rahn and Rick.



The Mall Area in front of Odum Library is the center of Main Campus.

cross country) and five women's (volleyball, basketball, softball, tennis and cross country) sports. The university is a member of the 17-school Gulf South Conference. The football Blazers have won four of the last five league championships and advanced to the national title game in 2002 and 2004, winning the national championship last December.



## Herb Reinhard - Director Of Athletics



The positive reputation of Valdosta State University athletics has grown by leaps and bounds in the 12-plus years Herb Reinhard has been in charge of the 11-sport Division II program. Reinhard joined the Valdosta State athletic family in December 1991, coming from Florida A&M University where he was assistant athletic director in charge of marketing and promotions.

The personable Winter Park, Fla.,

native has directed a superbly well-balanced program which has won Gulf South Conference all-sports trophies in both men's and women's sports a total of six times during his tenure.

"I am pleased with many of our accomplishments over the past dozen or so years, especially the all-sports trophies



The Reinhards: L-R, Herb, Linda, Herb IV, Rebecca



because they validate the emphasis we put on the overall program," Reinhard said. "We want to continue to give all our coaches every possible chance to be successful, and that takes a lot of commitment not only from our staff but from this and surrounding communities."

"I am very thankful that the community involvement has continued to grow. We have a lot of plans in the works

which will need that involvement. For our part, we pledge to continue putting exciting and winning teams on the fields and courts."

Reinhard, 47, spent much of his early years on the job turning potential supporters of VSU athletics into active supporters of the program. The list of corporate sponsorships has grown to more than 100, and his aggressive season ticket campaign for football, basketball, baseball, softball and volleyball has paid dividends. He has also expanded the VSU sports package, adding women's volleyball which began play in 1995, as well as its athletic facilities. A fieldhouse and indoor hitting facility for baseball opened in 1998, a \$525,000 softball stadium was completed in July 1999 and new seating and new pressbox were added at the baseball facility in time for the 2005 season. A new outfield fence will be built before the start of the 2006 campaign.

The next major project is funding and building an oncampus football stadium.

"We have made some inroads, but we still have much to do. We must continue to present an exciting, appealing product which people want to come out to see. We have so much to offer the south Georgia-north Florida area in the way of entertainment and education. I feel very fortunate to be a part of this institution, which is making an even larger impact on the quality of life for this region."

Reinhard has an undergraduate degree in business from Florida A&M, where he was a two-time all-conference placekicker, and a master's degree in sports administration from Florida State. He began his career at Florida A&M in 1979 where he was women's sports information director for six years before taking over athletic marketing and development in 1986. He was promoted to assistant athletic director in 1990. He was elected to the Florida A&M Sports Hall of Fame in 1993.

Reinhard is married, and he and his wife Linda have a son, Herb IV, 15, and a daughter, Rebecca Joy, 11.



# THE COACHES



## **Chris Hatcher - Head Coach**



For Chris Hatcher, it's time to put all the hoopla associated with last year's magical run to the national championship in his, the staff's and the returning players' memory banks. It's time to go back to work.

Hatcher, who rewrote the Valdosta State record book as the starting quarterback from 1991 to 1994, is set to enter his sixth season as the Blazers' head man, again shouldering extremely high expectations for the program he has elevated to the very top of the national stage.

"We've been pretty successful, and winning it all last year was icing on the cake," Hatcher said. "That's always been the goal, and that's the goal again this year. But it's a long hard road. You not only must be good, you must be lucky. Again this year, everybody will be

shooting for the Blazers, and it will be interesting to see if this new group can meet that challenge."

Hatcher became the university's winningest football coach when he won his 41st game during the 2003 season. His five-year record of 59-7 is a remarkable .894 winning percentage, the highest in the nation at any level. His second and third teams posted back-to-back undefeated



The Hatchers: Lori, Chris, Tyler



regular seasons, and the Blazers pushed the winning streak to a conference record 35 in a row before it ended. Hatcher has been flooded with coach of the year honors at conference, regional and national levels, and his teams have won national statistical awards.

Great stuff. And despite reaching the ultimate goal last season, Hatcher will take himself, his staff and his players back to square one when summer camp gets under way in August. The goal will always be to play 11 regular season and four or five playoff games each year. The ultimate goal will always be to win the national title.

"The goals won't change," Hatcher said. "We want to win one game a week, win the conference championship, get in the playoffs, play on Thanksgiving and play in December. If you can get to

December, anything can happen."

Hatcher, whose organizational skills and attention to detail belie his relatively young age (32), has thrived in his dream job as a collegiate head coach.

"The big thing is I've always wanted to be a head football coach at the college level somewhere," he added. "Being at Valdosta State is just an added bonus."

The personable Hatcher, a Macon native who was a standout in football and baseball at Mt. de Sales Academy, is back "home" following one year at Central Florida (where he coached Minnesota Viking quarterback Daunte Culpepper) and three years at Kentucky (where he coached both former Cleveland Brown quarterback Tim Couch and former VSU QB Dusty Bonner).

At Kentucky Hatcher worked for former VSU coach Hal Mumme (currently the head coach at New Mexico State), who won 40 games in five seasons at VSU and in whose offense he flourished as a player from 1992-94. It was from Mumme he adopted and adapted his potent Air Raid offensive attack. Mumme predicted Hatcher's success, citing his leadership skills and teaching ability and labeling him "a wonderful football coach".

Hatcher was also a wonderful football quarterback at VSU. He completed 1,047 of 1,529 passes for 11,363 yards and 121 touchdowns, setting 29 school passing and total offense records along the way (14 of which still stand). More would still be on the books if he hadn't had Bonner running his offense for two seasons.

Hatcher started 41 consecutive games (29-10-2) at Valdosta State and still holds 13 Gulf South Conference and 17 Division II national records in addition to his 14 school marks. In his senior season of 1994, he led the Blazers to their first playoff appearance, reaching the quarterfinals before losing in double overtime to eventual national champion and conference rival North Alabama. Among his more impressive national records are his 68.5 career completion percentage and his 20 straight completions against New Haven.

Hatcher was a two-time all-America (1993 and 1994) and a two-time winner of the GSC's Commissioner's Trophy,





which goes to the league's most outstanding overall studentathlete. He capped his brilliant senior campaign by winning numerous national honors, including the prestigious NCAA Top Eight Award, the GTE Academic All-America National Player of the Year and an \$18,000 post-graduate scholarship from the National Football Foundation.

In addition, he won the 1994 Harlon Hill Trophy, which goes annually to Division II's best player, by the second largest vote margin in the award's 19-year history.

Hatcher followed his father Edgar into coaching, beginning as a student assistant at Valdosta State in 1995 and working with his quarterback successor Lance Funderburk, also an all-America who finished second in the 1996 Harlon Hill race. The coaching road then led to Central Florida in 1996 and on to Kentucky when Mumme was named head coach in 1997.

And now he's come full circle ... back to Valdosta State where the journey began as a walkon fifth string quarterback in the fall of 1991. After winning 59 of 66 games, four conference titles and one national championship in his first five seasons, Hatcher has not wavered from his initial perception of the job.

"We really expected to win, and we expected to win immediately," he said. "I left a great place at Kentucky to come to a place that has always been special to me. We're raising a family here, and hopefully we're raising the bar as to what is expected year-in and year-out from Blazer football. We want to be the best."

Hatcher and his wife Lori are both Valdosta State graduates, Chris in kinesiology and physical education and Lori in early childhood education. The couple's first child, Tyler Christopher, turned five in June.

## **The Chris Hatcher File**

Wife: Lori (VSU graduate in early childhood education) Son: Tyler Christopher, 5

Record at VSU: 59-7 (.894); Conference Record: 43-2 (.956)

#### **Coaching Experience**

- 1995 Student assistant (quarterbacks) coach at VSU (coached all-America and Harlon Hill Trophy runnerup Lance Funderburk)
   1996 - Assistant coach (quarterbacks and tight ends) at Central Florida
  - (coached all-America and first round NFL draft pick Daunte Culpepper)
- 1997-98 Graduate assistant (quarterbacks) and head junior varsity coach at Kentucky (coached all-America and No. 1 NFL draft pick Tim Couch)
- 1999 Assistant coach (quarterbacks and receivers) at Kentucky
- 2000 Head coach, Valdosta State University First team finished 10-2, won school's second Gulf South Conference championship and advanced to the Division II national playoffs; Named Gulf South Conference coach of the year; Named Division II coach of the year by American Football Quarterly; Atlanta Touchdown Club coach of the year; Coached Harlon Hill Trophy winner Dusty Bonner.
- 2001 Finished 12-1, won school's third Gulf South Conference championship and advanced to quarterfinals of Division II national playoffs; Ranked No. 1 in the country for a school record six consecutive weeks; Named Gulf South Conference coach of the year for second straight season; Named Division II regional coach of the year by American Football Coaches Association; Atlanta Touchdown Club coach of the year; Coached Harlon Hill winner Dusty Bonner.
- 2002 Finished 14-1 and reached national championship game; won school's fourth Gulf South Conference championship (third in a row). Ranked No. 2 in the country all season. 14-game winning streak is the longest in school history; Named Gulf South Conference coach of the year for third straight season; Named Division II regional coach of the year by American Football Coaches Association for second straight year; 13 players named to all-conference team, including the offensive and defensive players of the year. Has won 27 consecutive regular season games and 23 consecutive conference games.
- 2003- Finished 10-2 and second in the Gulf South Conference. Advanced to national playoffs for fourth straight year, losing in first round. Nine players named to all-conference team. Had consecutive regular season winning streak end at 35 games (29 consecutive conference games) during season. Became winningest coach in school history when VSU won fifth game of season.
- 2004- Finished 13-1 and won schoolis first national championship in football; Won Gulf South Conference championship for fourth time in last five years. Advanced to national playoffs for fifth straight year. Eleven players named to all-conference team. Winning percentage (.894) is highest among active coaches who have coached for a minimum of five years. Named Division II national coach of the year by the American Football Coaches Association. Selected to coach in the Hula Bowl all-star game.

### **Playing Career**

- Valdosta State, 1991-94 (41 consecutive starts, compiled 29-10-2 record)
- > Holds 14 school, 13 Gulf South Conference and 17 Division II national records
- ➤ Two-time all-America (1993 and 1994)
- Harlon Hill Trophy (best player in Division II) winner by the second largest vote margin in the history of the award (1994)
- Two-time winner of the Gulf South Conference Commissioner's Trophy (1993 and 1994)
- Member of Gulf South Conference Team of the 1990s
- ➤ NCAA Top Eight Award Winner (1994)
- Awarded one of the 16 post-graduate scholarships from the National Football Foundation (1994)
- CoSIDA Academic All-America National Player of the Year (1994)
- Elected in his first year of eligibility to Valdosta State University Athletic Hall of Fame's Class of 2001
- Elected to Macon Sports Hall of Fame Class of 2001 (last class was elected in 1978)

## **Assistant Coaches**







Shawn Bostick, beginning his eighth season in charge of the offensive line, knows he was a major beneficiary when Valdosta State hired his college roommate as the school's sixth head coach in December 1999. The first thing Chris Hatcher did after taking charge of the football program was name Bostick his assistant head coach.

"Boss was my center when I played quarterback here, and we've been close friends for a long time," Hatcher said. "Just as important as far as the football program is concerned is the fact he's a very good offensive line coach with a tremendous work ethic. I kid him that naming him my top assistant only means he gets to do the things I don't want to do."

Bostick, who received an education degree in health and physical education from VSU in 1996, was a three-year letterman on Blazer teams in 1991, 1992 and 1993. He started at center for the 1993 team which compiled an 8-3 record. That offensive line protected Hatcher like a baby, surrendering only 10 sacks in 471 passing attempts.

The 35-year-old Bostick has now been in charge of the offensive line longer than any other coach in the 23-year history of the program, and has produced three all-America and eight all-conference players. A mainstay of this year's O-line is senior tackle Will Shelton, one of three all-conference selections from last year's

"Tm very proud of the players I've had the privilege to coach," Bostick said. "I think the group last year really improved and was a big key in the run to the national championship. It's that kind of consistency we'll be pushing a much younger group to achieve this year." Bostick and

team.

the former Sheila Hammock celebrated their eighth wedding anniversary in June. Their first child, Emma, was born in November 2002.



The Bosticks: Shawn, Emma, Sheila



DEAN Offensive Coordinator Receivers Special Teams

David Dean, who coordinated arch rival West Georgia's highly successful passing game in the 1990s, returned to Valdosta State in January 2000 when Hatcher hired him to coach receivers and special teams. His results impressed his boss to the point Hatcher promoted Dean to offensive coordinator following that first year success.

"I told him when I hired him he'd be the 'dean' of the new coaching staff," Hatcher remembers. Dean, 41, is in fact the veteran of a young Valdosta State staff.

"We communicate very well, and I think it was a natural progression to make him the coordinator," Hatcher said. "I have great respect for David's opinion and depend on him greatly for advice as we continue to implement our version of the Air Raid offense. He's been around the Gulf South Conference for a long time and brings a wealth of information which benefits our program tremendously."

Dean is on his second tour of duty at VSU, where he coached wide receivers under Mike Cavan from 1988-91. He joined arch rival West Georgia's staff as running backs coach in 1992. In his eight seasons, the Braves compiled a record of 59-28, won two GSC championships (1997-98) and beat Valdosta State seven times. Since his return, VSU is 5-0 against its old rival.

Dean was a versatile high school football player at Avondale in metro Atlanta, playing both defensive back and quarterback. He was selected to the all-county team as a defensive back and was the second ranked quarterback in passing efficiency.

After walking on as a freshman at Georgia Tech in 1982, Dean earned a scholarship and played for the Yellow Jackets for three seasons, winning the

Guts Award in 1984 and 1985. He was a graduate assistant at Tech in 1986 and coached wide receivers at Avondale in the spring of 1987 before beginning his first tour at Valdosta State.

Dean is married to the former Stacie Stott, a VSU alumnus, and the couple has three daughters, Caroline, 8, Allison, 6, and Natalie Rae, born in June.



The Deans: Allison, Stacie, Natalie Rae, Caroline, David



## **Assistant Coaches**





Defensive Coordinator Linebackers

Ashley Anders enters his fourth season at Valdosta State and his third as the man in charge of the Blazers' highly-regarded defense. Since his promotion to coordinator, VSU hasn't missed a beat defensively as Anders and his staff have consistently put one of the league's top units on the field.

Anders came to VSU as linebackers coach in 2002 and will continue that responsibility again this season. Last year he rebuilt his linebacker corps almost from scratch, starting a couple of freshmen and a sophomore who by year's end had become a formidable force. This year the position could be the Black Swarm's major strength.

"I do expect us to be very solid at linebacker because we return most everybody, and everybody we return is experienced," Anders said. "And I think we recruited very well in that area as well, which hopefully will give us a lot of options."

Anders joined the Blazer football family after coaching linebackers, the secondary and special teams at Holmes Community College in Goodman, Mississippi for two seasons.

He was a three-sport letterman in high school in Hampton, Arkansas, being named an all-district and all-conference defensive back in football and an all-district and all-conference pitcher in baseball, sports in which he lettered all four years. He also lettered two years in basketball. He played baseball at GSC rival Arkansas-Monticello, graduating with a health and physical education degree in 1996.

He began his coaching career at Star City (Arkansas) High School in 1996

as head basketball coach and assistant football coach (three years), assistant baseball coach and assistant strength coach (one year each) and head strength coach one year. His last year at Star City (1998-99), he was defensive coordinator.

He moved to Auburn to work on his master's degree in sports administration in 1999 and coached defensive backs and special teams as a graduate assistant for the Tigers. He earned his master's degree in 2000 before moving to Holmes CC.

Anders, 33, is married, and he and his wife Sheri have a daughter, Mary Alex, 5, and a son, Cade, 2 1/2. Sheri is a special education teacher in the Lowndes County School System.



The Anders: Ashley, Cade, Mary Alex, Sheri



## EARL CHAMBERS

Defensive Line Recruiting Coordinator

Earl Chambers is the latest addition to VSU's full-time staff, joining the Blazer camp in late July as a replacement for defensive line coach and recruiting coordinator Maurea Crain, who returned to his native Texas. Chambers, who will assume both of Crainís roles, comes to Valdosta State from the University of Georgia, where he has been a graduate assistant on the last four Bulldog staffs.

A native of College Park, Chambers, 28, was a four-year letterman at strong safety for Georgia from 1995-99. He started as a senior, finishing the year with 41 combined tackles and four pass breakups.

Chambers filled a variety of duties after joining the Bulldog support staff, including breaking down the opponents' offense, organizing scouting report information, assisting with the implementation of the off-season workout program and coordinating official visits with student-athletes and their parents.

He also served as a recruiting graduate assistant and helped coach defensive backs. Last season he assisted defensive line coach and recruiting coordinator Rodney Garner at Georgia.

Chambers graduated from UGA with a degree in psychology in 1999. He served two years on the Student-Athlete Council Committee while an undergraduate. His graduate degree will be in sports management.



Earl Chambers

## **Assistant Coaches**





Secondary Director of Football Operations

A newcomer to this year's full-time staff is Keith Hatcher, who takes charge of the secondary. Hatcher, who was a graduate assistant on VSU's 2003 coaching staff, returns to Valdosta State from Alabama-Birmingham where he was a graduate assistant for that band of Blazers last season. He replaces Ryan Shirley.

Defensive coordinator Ashley Anders believes Hatcher will be an excellent addition to his staff. "Keith worked for us two years ago and learned our system, then went to UAB which runs a very similar system," Anders said. "He is a tireless worker, and I expect him to fit right in and do a great job for us back there."

Hatcher, like his cousin (head coach Chris), was a standout prep athlete at Mount de Sales Academy in Macon where he earned all-state honors in football, basketball and baseball. He went to Mars Hill College where he was a four-year letterman in baseball and a two-year letterman in football for the Lions. He graduated in 2000 with a B.S. in business administration and a B.S. in sports management.


After three years in private business as an investment advisor specialist, the lure of coaching at the collegiate level brought him to Valdosta State. He followed former Blazer defensive coordinator and secondary coach Kevin Shirley to Alabama-Birmingham where he continued his graduate work last season.

In addition to his coaching duties, Hatcher will serve as director of football operations and take charge of coordinating the very successful summer camp program in June.

Hatcher, 27, is married, and his wife Ashley is a pharmaceutical representative.



The Hatchers: Ashley and Keith



LEE TARPLEY Runningbacks

Support Staff



BUBBA WALKER



ANTHONY Offensice Assistant



BUSTER FAULKNER

**Offensive Assistant** 



TONY HAYNES Defensice Assistant



MERNI WEBB Defensice Assistant







## The Jessie Tuggle Strength & Fitness Complex

The Jessie Tuggle Strength and Fitness Complex is an important part of the total athletic program at Valdosta State, but it is especially critical to the football program.


Named for former VSU all-America and former Atlanta Falcon all-pro linebacker Jessie Tuggle, whose \$25,000 gift in 1992 endowed a football scholarship, the complex is a busy place year-round as various teams are put through a vigorous off-season program by strength and conditioning coaches.

The Blazer football off-season program provides a great opportunity for players to make progress in many athletic areas. The primary goal is to develop foot speed and quickness, along with focusing on explosive power, which is achieved through weight training four days a week.

Strength gains have been impressive across the board, and what the young Blazers have accomplished under the watchful eye of speed/strength and conditioning coach Michael Doscher in the weight room and on the practice field will stand them in good stead when they report for fall practice in August.



The Doschers: Cassie, Dustin (front), Teresa, Michael



Doscher, honored this summer as the national strength and conditioning coach of the year, is a key player in the total athletic program, and nobody is more aware of his value than Hatcher and the rest of the football staff. "Mike is simply invaluable. The importance of a wellrounded speed and strength and conditioning program can't be overstated," Hatcher said.

The weight training complex has been improved in recent years both cosmetically and with the most up-to-date equipment which has transformed it into a state of the art facility for Doscher to work his magic with VSU's more than 200 student-athletes.

Doscher, who joined the Blazer athletic family in 1996, received his undergraduate degree from Springfield College and his master's degree from Mississippi State University. He gained experience as an intern at Boston College and an assistant at Nevada-Las Vegas and Mississippi State. He stays on the cutting edge of strength and conditioning techniques, attending clinics throughout the country both as a presenter and participant and has been honored by the National Strength and Conditioning Association for his efforts and dedication.

Doscher is married, and he and his wife Teresa have two children, Dustin, 6, and Cassie, 3.

## **AIR Blazers**



RADIO

WWRQ 107.9 FM Valdosta, GA Dick Rockey, play-by-play voice of the Blazers Tom Odom, color commentary

> The Chris Hatcher Show WWRQ 107.9 FM Mondays at 7 p.m. Loco's Deli

## **Blazers on the Road**

## TELEVISION

The Chris Hatcher Show WALB, Channel 10, Albany Each Sunday (times vary)

WALB, Channel 3, Valdosta Each Sunday, 11:30 p.m.


WCTV UPN, Channel 24, Tallahassee Each Sunday (times vary)

Oct. 1 Game at Delta State and Oct. 20 Game vs. North Alabama televised live.



When the Blazers hit the road, which they do six times this season, they are escorted by law enforcement officers from Valdosta State's Department of Public Safety and the Lowndes County Sheriff's Office. Helping make VSU road trips smooth sailing are Chad May (LCSO), Jason Jones (VSU), Scott Doner (VSU), Trey Wetherington (LCSO) and Bob Bolton (LCSO).

# 2005 OUTLOOK/ THE PLAYERS



## 2005 Outlook

## GOAL REMAINS THE SAME FOR DEFENDING NATIONAL CHAMPIONS

News Flash! Valdosta State won the Division II national football championship in 2004. That was the ultimate goal laid out by head coach Chris Hatcher when his troops reported for summer camp. The mission was accomplished. Now it's time to defend.

"We'd been pretty successful the previous four years, and winning it all last year was icing on the cake," said Hatcher, whose teams have won 59 of 66 games in five years. "That's always been the goal, and that's the goal again this year."

Hatcher began laying the foundation for a premier football program the day he reported on the job in December 1999. Building the tradition of Blazer football to the highest level will always be a work in progress.

"One of the many challenges this year will be to continue building the tradition. We must continue to look forward. It's going to be a long hard road. You not only must be good, you must be lucky. Again this year, everybody will be shooting for the Blazers."

Four of the last five years the road to the Gulf South. Conference championship has gone through Valdosta, and Hatcher expects the 2005 Blazer edition to again be in the hunt for the league title.

"We're certainly excited about the new team," Hatcher said. "Every team is different, and that's what makes the game so much fun to coach. There will be many challenges, and one of the big keys to success is overcoming all the challenges that arise throughout the season."

But the goal doesn't change. In a nutshell, Hatcher wants to win one game a week, win the conference championship, get in

the playoffs, play on Thanksgiving weekend and play in December.

"If we can get to December, anything is possible. But we have a long, long way to go before any of that happens."

### THE OFFENSE

Five starters (six counting quarterback Barrett Wilkes who

started in 2003) return from a unit which finished third in the conference in scoring (34.9 ppg), fifth in rushing offense (193.3 ypg), fifth in passing offense (222.8 ypg) and fourth in total offense (415.8 ypg). New school records were set for yards rushing (2,706), best rushing average per game (193.3) and rushing touchdowns (32).

Hatcher explains the impressive rushing numbers coming out of an offense which has a feared reputation for its aerial attack.

"Last year with a veteran offensive line and two great backs, coupled with inexperience at quarterback and in the receiver corps, we ran it more than in previous years," he said. "The

offense was no different. It's where we chose to put the emphasis...mixing the short passing game with the run.

"We'll have to see what this group of Blazers does best, and that's what we'll hang our hat on. In summary, we'll do what we do best. That's what we've always done."

#### QUARTERBACKS

The 2003 starter, an impressive junior college recruit, two

"We'd been pretty successful the previous four years, and winning it all last year was icing on the cake." other lettermen and a couple of redshirts are on the depth chart, giving Hatcher and coordinator David Dean a wealth of options when the competition begins in August.

Junior Barrett Wilkes, who took his redshirt year last season after starting in 2003 and throwing for 3,269 yards and 26 touchdowns, ended spring work at the top of the chart. He was very

closely followed by junior Lewis Kuffuor, who rolled up 2,043 yards of total offense at Northwest Mississippi Junior College last season, and sophomore Clay Callaway, who returned to QB in the spring after a solid season at wide receiver last year. Senior Mitch Stewart and freshmen Tucker Pruitt and Jeremy Privett will get work as well.

"Wilkes emerged out of spring as No. 1, and a lot of that had to do with his knowledge of the offense," Hatcher said. "But Kuffuor and Callaway are right there. They bring a dimension to the game we haven't had in a while. It will be interesting to see how it plays out."



## 2005 Outlook



#### RUNNINGBACKS

Even though all-American Tyran Robinson (3,029 career yards) is gone, the position should continue to be an integral part of the offense. Senior Vincent Brown, who shared duty with Robinson last year (856 yards, 12 touchdowns), returns along with senior William Milton, a most reliable blocking back and receiver out of the backfield.

One of the brightest spots of spring practice was the performance of redshirt freshman Thomas Arnold, an exciting runner who will come into camp behind Brown on the depth chart. Sophomore Scott Palmer, a superb special teams player last season, is expected to play a much larger role behind Milton while other halfback depth will be supplied by senior Latray Walker and junior Tyler Pruitt.

"We have the potential to be solid again," Hatcher said. "We know what Brown and Milton can do...they're battle-tested. Arnold showed signs in the spring of being an impact player, and Palmer should be ready to take the next step."

#### RECEIVERS

The Hatch Attack's four receiver spots are much more experienced and settled than this time a year ago. Three sophomores – Jeffery Felton at the X, Zach Parker at the Y and Travis Taylor in the slot – all played important minutes as rookies, combining for 68 catches (Felton was hurt in the fourth game and missed the rest of the season). Junior Derrick Tharpe, a transfer from Wake Forest, was impressive in the spring and will go into camp No. 1 at the Z.

Depth is solid with junior Tyler Aurandt (19 catches), junior Cedric Haywood and junior Brian Melton. Redshirt freshman Dedric Smith along with several recruits will be in the mix as well.

The staff can also call on sophomore Clay Callaway, who caught 20 passes a year ago before moving to quarterback in the spring, "in a pinch".

#### **OFFENSIVE LINE**

Although the middle of a very productive offensive line graduated, the nucleus of another solid group returns for veteran coach Shawn Bostick. The bookends – senior tackles Will Shelton (three-year starter) and Richard Collier – are seasoned veterans who are

expected to be the bell cows up front.

Going into camp, three sophomores – Gerald Davis and C.A. Sanders at the guards and Paul Streacker at center – are at the top of the depth chart. Davis started some at tackle as a true freshman, and Sanders played more and more down the stretch last season.

Two-year letterman Jos Edison will be an important player because of his versatility. He has some starts in his career and can move up and down the line as needed. Junior Tim Watkins and



sophomore Davis Russell at the guards and redshirt freshman Davis Nall will supply depth, and Bostick, as always, will take a hard look at the recruiting class.

"We're excited about the potential of this group," Bostick said, "but that potential must be turned into production."

#### THE DEFENSE

Coordinator Ashley Anders is quick to tell you a lot of work has to be done, but he and his staff will welcome back more starters and much more experience than this time a year ago.

"We'll have to see what this group of Blazers does best, and that's what we'll hang our hat on." That group was transformed into a dominating unit which led the nation in turnover margin (plus 22) and led the conference in total defense and ranked second in the major categories of scoring, rushing and passing defense. Seven starters, led by all-America end Tim Thompson and the entire linebacker corps, will form the nucleus

of a Black Swarm which should continue the tradition of hardnosed defense, especially prevalent in the Hatcher-Anders era.

"We'd certainly like to build on last year's success, but this is a new team with new goals," Anders said. "As always, there are a lot of questions to be answered in camp and beyond, but I know we've got good players. Our biggest challenge as a staff is to get them in the right place at the right time, which will give us all a chance to be successful."

## 2005 Outlook

#### DEFENSIVE LINE

New defensive line coach Earl Chambers faces the unenviable task of replacing three starters who played a major role in last year's highly productive takeaway numbers, but he does return experienced and talented players.

Thompson, a bona fide player of the year candidate, will again anchor the front four. Senior Dedrick Morrison, who has played important minutes throughout his career, will play the other end. In the middle, seniors Calvin English and Willie Johnson are solid, and both are expected to push their games to a higher level.

Depth must be cultivated. Senior James Hutley and junior Dustin DeHaven at the ends have experience, and junior Marcellus Washington began making the transition from offense to defensive tackle late last season. Other depth will be built from the recruiting class, which is most impressive. Kelvin Roberts, a Lowndes High product, brings solid credentials from national juco champion Reedley (CA) College, and Derrick Dugger, Chris Lewis, Patrick

Bradley and Aaron Wheeler were prep standouts.

#### LINEBACKERS

With all the starters, five experienced lettermen and a most impressive recruiting class on hand, Anders expects his linebacker corps to be a definite strength of this year's Black Swarm.

"We had several guys grow up faster than we expected last year, and that experience should pay huge dividends this season," Anders said. True freshmen Maurice Leggett on the strong side and William Montford in the middle were forced into early action because of injuries and thrived in the college game.

"Leggett is a great talent who could develop into one of the best we've ever had around here," Anders said.

Junior Gio Blalock, now a veteran who "you can't get off the field", finished spring work No. 1 on the weak side just ahead of sophomore Donnie Daniels, who made the move from the strong side (where he started last year) in the spring. Redshirt freshman Steve Betros and junior Cody Thomas (coming off an injury-plagued season) back up Montford, and Jason McNeill turned in impressive spring work behind Leggett after moving from strong safety.

Anders is most excited about the potential of a superb recruiting class which includes Bryan Belvin, a transfer from Georgia Military, and Lavarus Dollar, an all-state prep standout from Dublin.

"We've never carried nine linebackers on the travel squad, but with this group we have a chance to be three-deep across the board," Anders said.

#### THE SECONDARY

Despite losing three veterans who started most of the time, the secondary this year should be very solid. Senior Scott Foss, coming off a most productive season, is the undisputed leader of the group from his free safety position, from which he made 80 tackles in 2004. The rover or strong safety spot will be manned by junior Kevin Adkins and redshirt freshman Everette Kitchens.

Anders and new secondary coach Keith Hatcher are particularly excited about the potential of this year's corners. Senior Michael Flood, who has started much of the time throughout his career, and sophomore Shawn Harris came out of spring practice with the starting jobs. But the staff sees using an effective rotation on the islands with senior Antwan Harris (a starter before getting hurt last year) and JC transfers Dale Smith, Bernard George and Waymon Ford as well as junior returnee Oscar Patterson in the mix.

Senior Calvin Roberts will push Foss, and redshirt freshmen Eric Williams and Kip Burdette also will be in the picture.

#### SPECIAL TEAMS

Senior Michael Green, who has handled the kickoff job the last

"It's going to be very difficult to repeat, but that's our goal and we plan to go out and have a lot of fun and see what we can do." two seasons, is primed to add all the placement duties after the departure of all-American Will Rhody, who led the team in scoring with 121 points (22-23 field goals,

55-56 PATs). Senior punter Travis Tidwell, who averaged 38.7 yards on 58 punts (fourth in the conference) returns and could also be a candidate

for the all-important holder's job.

Sophomore Matt Tanner and redshirt freshman Patrick Brantley among others will battle for the long snapper job, and auditions will be held for a new punt return man. Senior Vincent Brown was the primary kickoff returner last year.

Sophomore Steven Wright backs up Tidwell, and sophomore Chad Gallahan and redshirt freshman Jared Guberman will challenge Green.

#### THE SCHEDULE

The 2005 schedule is much more attractive, primarily because six games will be played at Bazemore-Hyder Stadium. The Blazers added an 11th regular season game with the return of Fort Valley State (season opener in Macon) to the schedule. Hatcher is ready to get it underway.

"The addition of Fort Valley State, another quality in-state arch rival, as the season opener on the road makes this a much more demanding schedule," he said. "We then come home the next week to face an Albany State team that we knocked out of the playoffs last year with a miraculous comeback. That's two very tough nonconference games before we begin nine straight weeks against our Gulf South foes.

"It's going to be very difficult to repeat, but that's our goal and we plan to go out and have a lot of fun and see what we can do."



## Quarterbacks



Junior Barrett Wilkes, who is coming off a redshirt year, was particularly impressive toward the end of spring practice and will enter camp at the top of the depth chart. Wilkes started every game in 2003, throwing for 3269 yards and 26 touchdowns. He completed 63 percent of his passes and finished third in the conference in passing yards per game (272.4).

A close second to Wilkes when the spring practice dust cleared was junior Lewis Kuffuor, who transferred from Northwest Mississippi Junior College in January. Kuffuor possesses cat-like quickness and a strong arm and averaged more than 103 rushing yards a game last season. He also threw for more than 1100 yards, accounting for 227 yards a game in total offense.

Also impressive in the spring was sophomore Clay Callaway, a high school quarterback who was part of last season's receiving corps (20 catches for 150 yards). He finished ahead of returnees Mitch Stewart (senior) and redshirt freshmen Tucker Pruitt and Jeremy Privett

"Wilkes emerged out of spring as No. 1, and a lot of that had to do with his knowledge of the offense," Hatcher said. "But Kuffuor and Callaway are right there. They bring a dimension to the game we haven't had in a while. It will be interesting to see how it plays out. Quarterback is like every other position. We're going to let them battle it out, and whoever rises to the top will play on Saturday."

-	BARRETT WILKES	IN 2003	
	No.	Yds	TDs
Albany State	35-21-0	231	3
Florida Atlantic	49-35-1	381	4
Delta State	39-25-1	280	2
Southern Arkansas	40-20-1	237	1
Ouachita Baptist	34-23-0	306	4
Arkansas-Monticello	38-23-3	216	0
Central Arkansas	35-24-1	207	1
West Alabama	42-25-0	456	5
North Alabama	24-13-0	109	0
Arkansas Tech	25-17-0	207	1
West Georgia	29-22-0	328	3
Carson-Newman	41-24-2	311	2
TOTALS	431-272-9	3269	26



**CLAY GALLAWAY** 6-2, 175, Sophomore Watkinsville, GA




LEWIS KUFFUOR 6-0, 185, Junior Atlanta, GA




JEREMY PRIVETT 6-0, 180, Freshman Folkston, GA




TUCKER PRUITT 6-0, 180, Freshman Fitzgerald, GA



MITCH STEWART 6-1, 206, Senior Newnan, GA



BARRETT WILKES 5-11, 184, Junior Valdosta, GA






## Runningbacks

STATE

VINOTHT	B B B B B B B B B B B B B B B B B B B	111	0004
VINCENT	RRIIWN	IN	71114
AINOTUL	nunu	III	2007

	No	Net	TDs
Albany State	0	0	0
Ouachita Baptist	6	72	1
Harding	17	99	0
Central Arkansas	9	24	0
Delta State	8	46	2
Henderson State	7	21	0
West Alabama	10	47	1
North Alabama	6	93	0
Southern Arkansas	8	34	2
West Georgia	8	57	1
Carson-Newman	8	110	2
Albany State	13	66	1
West Chester	16	115	2
Pittsburg State	13	72	0
TOTALS	129	856	12

The runningback position should again be a major strength of the offense with the return of seniors Vincent Brown and William Milton along with several other lettermen and a couple of highly-regarded recruits.



Thomas Arnold, like Brown a product of Cook High School in nearby Adel, is coming off a redshirt year and ended spring work second on the depth chart at halfback. Chad Bryant, another redshirt freshman, and senior Latray Walker add quality depth. Milton, a three-year letterman, is most reliable as a blocker and receiver at fullback. Sophomore Scott Palmer is a top-notch reserve, and junior Tyler Pruitt adds experience and depth.

"We know what Brown can do, and Arnold was a great high school player who had a really good spring," Hatcher said. "He's got a lot to learn back there, but he's got a bright future and should play a lot behind Vince, who of course had a tremendous year (856 yards, 12 TDs) and is one of the better backs in the league.


"We're looking forward to Milton stepping up in his senior season and being a leader on and off the field. Palmer had a good spring for us, and he'll get a lot of playing time. He's already a great special teams player, but he'll get more reps at fullback this year."




**CHAD BRYANT** 6-1, 175, Freshman Vienna, GA



WILLIAM MILTON 5-11, 205, Senior Thomasville, GA



SCOTT PALMER 5-11, 238, Sophomore Dacula, GA




THOMAS ARNOLD 5-11, 175, Freshman Adel, GA



TYLER PRUITT 5-8, 182, Junior Fitzgerald, GA



VINCENT BROWN 5-10, 180, Senior Adel, GA



LATRAY WALKER 5-7, 168, Senior Augusta, GA

## **Offensive Line**



A definite strength of the Blazers' run to the national championship last year was a veteran offensive line which dominated the trenches, especially in the playoffs. Much of that group is gone, but veteran O-line coach Shawn Bostick is by no means starting over.


"The big concern is we lost three guys in the middle who took a lot of snaps for us for three years," Bostick said. "But we've got William Shelton and Richard Collier coming back at the tackles, and both of them are seasoned veterans entering their senior season.

We look for them to be the bell cows up front." Bostick is also excited because he expects some good young players to assume primary roles in the middle. Sophomores Paul Streacker at center and C.A. Sanders at one

guard gained experience in backup roles last year, and sophomore Gerald Davis started several games at tackle as a true freshman. He moved to right guard in the spring.


"We're excited about that trio, but they're still green, have a lot to learn and must grow up in a hurry for us to be successful," Hatcher said.

An important wild card is two-year letterman Jos Edison, who has started on occasion and can play guard or tackle. Sophomore Davis Russell and junior Tim Watkins will back up the guards, and redshirt freshman Davis Nall will play behind Collier.







RICHARD COLLIER 6-7, 325, Senior Shreveport, LA



GERALD DAVIS 6-4, 300, Sophomore Greensboro, GA




JOS EDISON 6-3, 250, Junior Blakely, GA




DAVIS NALL 6-3, 270, Freshman Duluth, GA



DAVIS RUSSELL 5-11, 240, Sophomore Jacksonville, FL




C.A. SANDERS 6-0, 275, Sophomore Moultrie, GA



WILL SHELTON 6-3, 255, Senior Snellville, GA



PAUL STREAGKER 6-2, 250, Sophomore Destin, FL




TIM WATKINS 5-10, 250, Sophomore Boston, GA


## Receivers

Eight of the 14 players who caught balls last season return, and several highly-regarded newcomers have joined the fleet which will keep the passing game a prominent part of the Hatch Attack. Inexperience at quarterback and receiver last year prompted the offensive staff to employ a very controlled air game which averaged a five-year low of 10.3 yards per catch. With more experienced weapons available across the board, expect this year's Air Raid to again stretch the field.

Among the returnees, three sophomores - Zach Parker, Jeffery Felton and Travis Taylor - have the most experience and are at the top of the depth chart at their positions. Junior Derrick Tharpe, who transferred from Wake Forest in January, was impressive in the spring and will go into camp No. 1 at the fourth receiver spot. Junior Tyler Aurandt will get plenty of reps behind Felton, sophomore Brian Melton will line up behind Parker, senior Tommy Parker is behind Tharpe and redshirt freshman Dedric Smith is No. 2 behind Taylor.

A wild card is Clay Callaway, who moved to quarterback in the spring but can play several of the wideout spots. And Cedric Haywood, a transfer from Georgia, could be in the mix if eligible.






TYLER AURAMOT 5-10, 163, Junior Atlanta, GA




JEFFERY FELTON 5-9, 161, Sophomore Cordele, GA




**GEDRIC HAYWOOD** 6-1, 190, Junior Warner Robins, GA




BRIAN MELTON 6-1, 185, Junior Stockbridge, GA




TOMMY PARKER 6-0, 178, Senior Sylvester, GA




ZACH PARKER 6-4, 230, Sophomore Valdosta, GA



DEDRIC SMITH 5-11, 185, Freshman Hawkinsville, GA



**TRAVIS TAYLOR** 5-11, 170, Sophomore Vienna, GA



DERRICK THARPE 6-3, 190, Junior Warner Robins, GA





## Receivers



TRAVIS	TAYLOR	IN	2004	

	No.	Yds	TDs
Albany State	3	56	0
Ouachita Baptist	0	0	0
Harding	2	23	0
Central Arkansas	5	25	1
Delta State	5	25	0
Henderson State	6	54	0
West Alabama	2	20	0
North Alabama	0	0	0
Southern Arkansas	3	23	0
West Georgia	1	20	0
Carson-Newman	2	26	0
Albany State	1	4	0
West Chester	2	9	0
Pittsburg State	2	12	1
TOTALS	34	297	2

## ZACH PARKER IN 2004 No. Yds

	No.	Yds	TDs
Albany State	2	6	0
Ouachita Baptist	3	27	0
Harding	0	0	0
Central Arkansas	2	9	0
Delta State	5	95	1
Henderson State	1	32	0
West Alabama	2	36	0
North Alabama	2	-2	0
Southern Arkansas	0	0	0
West Georgia	2	34	0
Carson-Newman	1	5	0
Albany State	2	22	0
West Chester	1	18	1
Pittsburg State	1	14	0
TOTALS	24	296	2



## **Defensive Line**





DUSTIN DeHAVEN 6-1, 230, Junior Covington, GA




JAMES HUTLEY 6-3, 275, Senior Delray Beach, FL



GALVIN ENGLISH 6-4, 270, Senior Covington, GA



6-3, 300, Senior Watkinsville, GA





DEDRICK MORRISON 5-11, 240, Senior Ocoee, FL



TIM THOMPSON 6-4, 240, Senior Sparta, GA



The defensive line was expected to be the cornerstone of last year's Black Swarm, and it more than lived up to that lofty billing as the Blazers led the nation in turnover margin at plus 22.

This year, however, a new defensive line coach (Earl Chambers) faces a major rebuilding project which includes replacing three starters. That job will be made easier because all-America end Tim Thompson returns for his senior season. Seniors Dedrick Morrison at the other end and Willie Johnson and Calvin English inside, who played vital backup roles a year ago, will go into camp No. 1 at their respective positions.

Other depth available in the spring was provided by senior James Hutley (end) and juniors Dustin DeHaven (end) and Marcellus Washington (tackle).

"We're going to count on a few freshmen coming in and hopefully we'll pick up a couple of transfers to help pick up the slack," Hatcher said. "Building some depth is key because last year we felt like we had eight guys up front who could really play. The main reason we won it all was our lines of scrimmage knew how to dominate a football game."

TIM THOMPSON IN 2004				
	UT	AT	Total	
Albany State	3	1	4	
Ouachita Baptist	2	1	3	
Harding	3	1	4	
Central Arkansas	1	0	1	
Delta State	0	3	3	
Henderson State	6	1	7	
West Alabama	2	3	5	
North Alabama	2	2	4	
Southern Arkansas	3	3	6	
West Georgia	2	2	4	
Carson-Newman	1	4	5	
Albany State	2	1	3	
West Chester	1	2	3	
Pittsburg State	1	3	4	
TOTALS	29	27	56	

GALVIN	ENGLISH	IN	2004
--------	---------	----	------

	UT	AT	Total
Albany State	3	0	3
Ouachita Baptist	1	0	1
Harding	1	0	1
Central Arkansas	3	0	3
Delta State	1	2	3
Henderson State	0	2	2
West Alabama	1	1	2
North Alabama	2	4	6
Southern Arkansas	0	1	1
West Georgia	1	1	2
Carson-Newman	1	3	4
Albany State	2	1	3
West Chester	1	1	2
Pittsburg State	0	1	1
TOTALS	17	17	34



MARCELLUS WASHINGTON 6-2, 285, Junior Columbus, GA



Even though last year's starting corners are gone, Coach Keith Hatcher, the only full-time newcomer to the staff, welcomes seven lettermen including senior Scott Foss, the team's No. 2 tackler (80) from his free safety position in 2004.

Senior Michael Flood, a three-year letterman, and sophomore Shawn Harris, both of whom picked up extensive playing time last season, were the starting corners in the spring. Backups include JC transfer Dale Smith, a two-way player at New Mexico Military Institute, senior Antwan Harris, junior Oscar Patterson and junior Waymon Ford, a transfer from Georgia Military who possesses

mon	LEL FLOO	AT	Total
Albany State	01		o
Ouachita Baptist	2	1	3
Harding	ĩ	0	1
Central Arkansas	5	1	6
Delta State	4	î	5
Henderson State	3	0	3
West Alabama	0	1	1
North Alabama	2	0	2
Southern Arkansas	2	1	3
West Georgia	1	1	2
Carson-Newman	0	2	2
Albany State	0	1	1
West Chester	2	2	4
Pittsburg State	0	1	1
TOTALS	24	12	36

tremendous speed.

Senior Calvin Roberts backs up Foss at safety while junior Kevin Adkins and redshirt freshman Everette Kitchens works at strong safety. Eric Williams and Kip Burdette, two more redshirt freshmen, are in the mix as well.

Chris Hatcher looks for Foss to be the catalyst of what he expects to be a competent group. "Foss is the main guy back there. He lines everybody up and runs the show."

## **Defensive Backs**



## SCOTT FOSS IN 2004

	UT	AT	Total
Albany State	6	6	12
Ouachita Baptist	3	2	5
Harding	1	0	1
Central Arkansas	2	0	2
Delta State	8	3	11
Henderson State	2	2	4
West Alabama	1	1	2
North Alabama	0	1	1
Southern Arkansas	3	5	8
West Georgia	3	4	7
Carson-Newman	2	3	5
Albany State	5	2	7
West Chester	2	2	4
Pittsburg State	9	2	11
TOTALS	47	33	80



**KEVIN ADKINS** 5-9, 185, Junior Montezuma, GA




**KIP BURDETTE** 5-10, 180, Freshman Forsyth, GA




SCOTT FOSS 5-10, 178, Senior Rome, GA




CALVIN ROBERTS 6-2, 210, Senior Valdosta, GA




MICHAEL FLOOD 5-9, 175, Senior Douglasville, GA



DALE SMITH 6-2, 200, Junior Bainbridge, GA



ANTWAN HARRIS 5-10, 170, Senior Senoia, GA



SHAWN HARRIS 5-8, 157, Sophomore Blakely, GA



EVERETTE KITCHENS 6-0, 175, Freshman Powder Springs, GA





## Linebackers

It's the area that has been the strength of most Valdosta State defenses in the Blazers' 23-year football history. Last year was an exception because of a veteran defensive line and a very young corps of linebackers. This year, it's business as usual with the return of all three starters and five lettermen, plus a most impressive recruiting class.


Defensive coordinator Ashley Anders, who coaches the backers, believes the group can be solid by the time the 2005 bell rings in late August.

"We hope to be as deep as we've been in a while," he said. "It was our thinnest area going into last season which forced us to play a lot of young players. The up side of that is they gained a ton of experience and are now seasoned veterans."


Sophomores William Montford in the middle and Maurice Leggett and Donnie Daniels on the outside all played important minutes last season and followed it up with impressive springs. Junior Gio Blalock started much of the time last year and ended spring work No. 1 ahead of Daniels on the weak side. Cody Thomas, another junior, was hampered by injuries but still managed a productive season in the middle. And junior Jason McNeill, was moved from safety to linebacker (his natural position) in the spring where he was most impressive.

Also in the mix is junior Michael Cullen, a transfer from East Tennessee State's disbanded program who made a move before getting hurt in the spring, as well as redshirt freshman Steve Betros. And Anders believes at least a couple of players from the recruiting class will push the veterans.






STEVE BETROS 5-11, 215, Freshman Jacksonville, FL



6-0, 208, Sophomore Jonesboro, GA




GIO BLALOCK 5-9, 198, Junior Fort Valley, GA



JASON MCNEILL 6-0, 190, Junior Jonesboro, GA




DONNIE DANIELS 6-2, 205, Sophomore Fort Valley, GA




WILLIAM MONTFORD 5-11, 215, Sophomore Cordele, GA





**CODY THOMAS** 6-1, 208, Junior Savannah, GA



FABIAN WHYLLY 5-11, 215, Sophomore Orlando, FL





## WILLIAM MONTFORD IN 2004

	UT	AT	Total	
Albany State	0	1	1	
Ouachita Baptist	0	1	1	
Harding	0	1	1	
Central Arkansas	1	2	3	
Delta State	3	0	3	
Henderson State	1	3	4	
West Alabama	1	2	3	
North Alabama	2	6	8	
Southern Arkansas	3	2	5	
West Georgia	1	0	1	
Carson-Newman	1	3	4	
Albany State	1	3	4	
West Chester	0	2	2	
Pittsburg State	0	2	2	
TOTALS	14	28	42	


	GIO BLALOCK	IN 2004	
	UT	AT	Total
Albany State	2	0	2
Ouachita Baptist	2	1	3
Harding	2	1	3
Central Arkasnas	2	3	5
Delta State	3	2	5
Henderson State	0	2	2
West Alabama	3	0	3
North Alabama	1	2	3
Southern Arkansas	0	5	5
West Georgia	2	0	2
Carson-Newman	2	6	8
Albany State	3	0	3
West Chester	1	0	1
Pittsburg State	1	1	2
TOTALS	24	23	47

## Linebackers Donnie Daniels in 2004 <u>UT AT Total</u> 2 2 4 3 4 7 0 0 0


TOTALS	19	30	49
Pittsburg State	1	1	2
West Chester	1	4	5
Albany State	1	2	3
Carson-Newman	1	1	2
West Georgia	0	4	4
Southern Arkansas	1	4	5
North Alabama	1	2	3
West Alabama	2	1	3
Henderson State	0	2	2
Delta State	3	0	3
Central Arkansas	3	3	6
Harding	0	0	0
Ouachita Baptist	3	4	7
Albany State	2	2	4

## CODY THOMAS IN 2004


	UT	AT	Total
Albany State	5	0	5
Delta State	5	1	6
Henderson State	3	2	5
West Alabama	3	1	4
North Alabama	3	1	4
Southern Arkansas	2	4	6
West Georgia	2	2	4
Carson-Newman	2	2	4
Albany State	4	3	7
West Chester	0	2	2
Pittsburg State	4	3	7
TOTALS	33	21	54



## **Special Teams**



14



PATRICK BRANTLEY 5-11, 170, Freshman Sandersville, GA



MICHAEL GREEN 6-0, 165, Senior Orange Park, FL

26 · VALDOSTA STATE FOOTBALL 2005



VINCENT BROWN

5-10, 180, Senior

Adel, GA


CHAD GALLAHAN 6-2, 175, Sophomore Valdosta, GA




JARED GUBERMAN 5-10, 190, Freshman Boca Raton, FL



MATT TANNER 6-0, 220, Freshman Rome, GA



6-0, 175, Senior Naples, FL



45

97

STEVEN WRIGHT 6-0, 175, Freshman Lawrenceville, GA



The all-important special teams area will get major attention when summer camp gets underway because the majority of last year's cast is gone. That includes scoring leader Will Rhody (121 points), who earned all-America honors by knocking home

22 of 23 field goals, including a national record 20 in a

row. A new long snapper and holder must be found as well along with a new punt return specialist.

Punting is in good hands with the return of senior Travis Tidwell, who averaged almost 39 yards on 58 punts last year, including 19 inside the opponents' 20-yard-line.

Senior Michael Green, who has been a superb kickoff specialist the last two seasons, is expected to add the

placekicking duties to his resume this fall, and Vincent Brown turned in a solid season returning kickoffs, averaging almost 23 yards on 34 returns.

Albar

Ouac

Cent

"The good news is we've got competition at all the spots," Hatcher said.

## TRAVIS TIDWELL IN 2004

	NO.	AVG.	Long	120
Albany State	4	40.5	50	1
Ouachita Baptist	8	37.0	53	3
Harding	5	39.8	54	0
Central Arkansas	4	42.8	48	1
Delta State	4	43.2	50	1
Henderson State	3	34.3	40	2
West Alabama	5	44.4	54	1
North Alabama	4	39.0	45	2
Southern Arkansas	3	34.7	35	2
West Georgia	3	37.7	46	1
Carson-Newman	3	42.3	53	0
Albany State	4	39.0	47	1
West Chester	4	31.8	39	2
Pittsburg State	4	33.5	44	2
TOTALS	58	38.7	54	19

	NO.	YDS.	Long
ny State	0	0	0
hita Baptist	5	66	23
ling	2	40	20
ral Arkansas	0	0	0
a State	4	124	40
derson State	1	23	23
Alabama	0	0	0
h Alabama	5	136	97

**VINCENT BROWN IN 2004** 

19	TOTALS	34	77
2	Pittsburg State	5	11
2	West Chester	1	2
1	Albany State	4	9
0	Carson-Newman	0	= 3
1	West Georgia	4	9
2	Southern Arkansas	3	6
2	North Alabama	5	13
1	West Alabama	0	3
2	Henderson State	1	2
1	Delta State	4	12



## **2005** Football Signees

Name	Pos	Ht.	Wt.	High School/JUCO/SR	Hometown
Bryan Belvin	LB	6-3	215	Georgia Military	Palmetto, FL
John Boatright	WR	6-2	180	Charlton County HS	Folkston, GA
Patrick Bradley	DT	6-0	240	Lowndes HS	Valdosta, GA
Michael Cullen	LB	6-0	240	East Tennessee State	Atlanta, GA
Jermel Daniels	DL	6-3	310	Thomas Co. Central HS	Thomasville, GA
Lavarus Dollar	LB	6-2	226	Dublin HS	Dublin, GA
Darnell Dugger	LB	6-0	215	Shaw HS	Columbus, GA
Dezric Dugger	DL	6-0	240	Shaw HS	Columbus, GA
Waymon Ford	DB	5-11	180	Georgia Military	Suwanee, GA
George Gaston	K	6-1	175	Arnold HS	Panama City Beach, FL
Bernard George	DB	6-0	185	East Mississippi JC	Blakely, GA
Jerrell Griffin	TE	6-5	220	Morgan County HS	Madison, GA
Cedric Haywood	WR	6-2	200	Georgia	Warner Robins, GA
Kenny Hooper	OL	6-3	300	Jackson HS	Jackson, GA
Calvin Huggins	OL	6-2	270	Georgia Military	Warner Robins, GA
Lewis Kuffour	QB	6-0	185	Northwest Mississippi CC	Atlanta, GA
Decaris Leeks	ÕL	6-3	285	Cairo HS	Cairo, GA
Chris Lewis	LB	6-3	235	Pike County HS	Zebulon, GA
Monterious Moore	LB	6-2	205	Cairo HS	Cairo, GA
Teddy Morris	OL	6-1	250	Sandy Creek HS	Fairburn, GA
Dustin Nobles	LB	5-11	210	Charlton County HS	Folkston, GA
Jeremy Privett	QB	6-1	180	Charlton County HS	Folkston, GA
Sherard Reynolds	WR	5-10	175	Colquitt County HS	Moultrie, GA
Kelvin Roberts	DL	6-2	240	Reedly (CA) JC	Valdosta, GA
Brandon Robinson	QB	6-2	180	Cairo HS	Cairo, GA
Brian Sermons	WR	6-3	195	Lowndes HS	Valdosta, GA
Dale Smith	DB	6-2	200	New Mexico Military	Bainbridge, GA
Gordon Steele	OL	6-1	260	North Florida Christian HS	Tallahassee, FL
DerrickTharpe	WR	6-3	190	Wake Forest	Warner Robins, GA
Aaron Wheeler	DL	6-3	320	Hancock Central HS	Sparta, GA



**STEVE ROBERTS** Director, Sports Information




**BILL ENGLAND** Director, Athletic Development



LYNNE CAPECE Director, Athletic Advancement



MICKEY WOODS Travel, Field Maintenance



**DANIELLE TEETZEL** Compliance Officer



**DANTÉ TENNANT** Cheerleader Coach



MATT MALONE Public Address Announcer



**BOBBY TUCKER Faculty Athletics** Representative



**DEBI FROCKS** Football Secretary



SETH BOYETT Videographer



**KEVIN PURVIS** Equipment Manager



MARK PERSCHEL Videographer

## 2005 Valdosta State Football Numerical Roster

Hometown/Last School

Watkinsville, GA/East Central CC

Atlanta, GA/Greater Atl. Christian

Foliston, GA/Charlton County Fort Valley, GA/Peach County Suwanee, GA/Georgia Military JC Moultrie, GA/Colquitt County

Atlanta, GA/Northwest Mississippi JC

Cordele, GA/Crisp County

Valdosta, GA/Valwood Valdosta, GA/Valdosta

Valdosta, GA/Lowndes Boca Raton, FL/Spanish River

Fitzgerald, GA/Fitzgerald Adel, GA/Filer IC

Blakely, GA/Early County Vienna, GA/Dooly County Adel, GA/Cook

Rome, GA/Darlington

Augusta, GA/Lucy Laney Forsyth, GA/Mary Persons Vienna, GA/Dooly County

Senoia, GA/East Coweta Fitzgerald, GA/Fitzgerald

Dacula, GA/Central Gwinnett Jonesboro, GA/Mesahi Bange JC Jonesboro, GA/Mt. Zion

Fort Valley, GA/Peach County

Valdosta, GA/Valdosta Bainbridge, GA/New Mexico Military

Naples, FL/Tennessee Ocoee, FL/West Orange Orange Park, FL/Catawba

Dublin, GA/Dublin Savannah, GA/Benedictine

Zebulon, GA/Fike County

Jacksonville, FL/Bartram Trail Blakely, GA/East Mississippi JC Coedele, GA/Crisp County Orlando, FL/Edgewater Jacksonville, FL/Mandarin

Palmetto, FL/Georgia Military JC Atlanta, GA/East Tennessee State Rome, GA/Rome

Greensboro, GA/Greene County

Delray Beach, FL/Hibbing JC

Destin, FL/Fort Walton Beach Sandersville, GA/Washington County Boston, GA/Thomas County Central

Moultrie, GA/Colquitt County Cairo, GA/Cairo

Snellville, GA/South Gwinnett Sparta, GA/Hancock Central Shreveport, LA/Tyler JC

Madison, GA/Morgan County

Hawkinsville, GA/Hawkinsville Valdosta, GA/Lowndes

Warner Robins, GA/Georgia Valdosta, GA/Lowndes Covington, GA/Georgia Military

Valdosta, GA/Reedley (CA) JC Columbus, GA/Shaw Columbus, GA/Shaw

Lawrenceville, GA/Dacula Covington, GA/Newton

Thomaville, GA/Thomas County Central Sparta, GA/Hancock Central

Sylvester, GA/Worth County Warner Bobins, GA/Wake Forest Stockbridge, GA/Stockbridge

Duluth, GA/Buford

Jackson, GA/Jackson Fairburn, GA/Sandy Creek

Columbus, GA/Shaw

Tallahassee, FL/North Florida Christian

Warner Robins, GA/Georgia Military JC Blakely, GA/Early County

Valdosta, GA/Lowndes

Watkinsville, GA/Oconee County Newnan, GA/Northgate

Montezuma, GA/Macon County Douglaville, GA/Mays

Kingsland, GA/Camden County Cairo, GA/Cairo

Powder Springs, GA/McEachern

Thomaville, GA/Thomas Co. Central

Class

Senior

Junior

Sophomore

Wt.

161

300

185

No.

Name

Jeffery Felton

Willie Johnson

Lewis Kuffuor

Pos.

WR

DT

OB

Ht

5.9

6-3

6-0



## 2005 BLAZERS BY POSITION (Returnees Only)

### **OFFENSE** (alphabetical)

### Quarterbacks

Clay Callaway, Lewis Kuffuor, Jeremy Privett, Tucker Pruitt, Mitch Stewart, Barrett Wilkes\*

### Runningbacks

Thomas Arnold, Vincent Brown, Chad Bryant, William Milton<sup>°</sup>, Scott Palmer, Tyler Pruitt, Latray Walker

### Wide Receivers

Tyler Aurandt, Jeffery Felton<sup>°</sup>, Cedric Haywood, Brian Melton, Tommy Parker, Zach Parker<sup>°</sup>, Dedric Smith, Travis Taylor, Derrick Tharpe

### **Offensive Line**

Richard Collier<sup>®</sup>, Cerald Davis<sup>®</sup>, Jos Edison, Davis Nall, Davis Russell, C.A. Sanders, Will Shelton<sup>®</sup>, Paul Streacker, Tim Watkins

### **Kickers**

Chad Gallahan, Michael Green®, Gerald Guberman

### **DEFENSE** (alphabetical)

### **Defensive Line**

Dustin DeHaven, Calvin English, James Hutley, Willie Johnson, Dedrick Morrison, Tim Thompson\*, Marcellus Washington

### Linebackers

Steve Betros, Gio Blalock<sup>\*</sup>, Donnie Daniels<sup>\*</sup>, Maurice Leggett, Jason McNeill, William Montford<sup>\*</sup>, Cody Thomas, Fabian Whylly

### **Defensive Backs**

Kevin Adkins, Kip Burdette, Scott Foss<sup>\*</sup>, Michael Flood, Antwan Harris, Shawn Harris, Everette Kitchens, Oscar Patterson, Calvin Roberts, Dale Smith

### Punters

Travis Tidwell, Steven Wright

### Long Snappers

Patrick Brantley, Matt Tanner

**\*Returning Starter** 

3	Lewis Kultuor	QB	6-0	185	Junior
4	Tyler Aurandt	WR	5-10	163	Junior
5	Chad Gallahan	K	6-2	175	Sophomore
6	Eric Williams	BOV	5-11	200	Freshman
7	Jeremy Privett	QB	6-1	190	Freshman
8	Donnie Daniels	LB	6-2	205	Sophomore
9	Waymon Ford	CB	5-11	180	Junior
10	Sherrard Reynolds	WR	5-10	175	Freshman
11	Barrett Wilkes	QB	5-11	184	Junior
12	Jared Guberman	K	5-10	190	Freshman
13	Tucker Pruitt	QB	6-0	180	Freshman
14	Vincent Brown	RB	5-10	190	Senior
15	Clay Callaway	QB/WB	6-2	175	Sophomore
16	Mitch Stewart	QB	6-1	206	Senior
19					
	Shawn Harris	CB	5-8	157	Sophomore
20	Chad Bryant	RB	6-1	175	Freshman
21	Thomas Arnold	RB	5-11	175	Freshman
22	Scott Foss	FS	5-10	178	Senior
23	Kevin Adkins	ROV	5-9	185	Junior
24	Michael Flood	CB	5-9	175	Senior
25	William Milton	RB	5-11	205	Senior
26	Latray Walker	RB	5-7	168	Senior
27	Kip Burdette	FS	5-10	150	Freshman
25	Travis Taylor	WR	5-11	170	Sophomore
29	Oscar Patterson	CB	5-9	172	Junior
30	Monterious Moore	LB	6-2	205	Freshman
31	Everette Kitchens	ROV'	6-0	175	Freshman
32	Antwan Harris	CB	5-10	170	Senior
33	Tyler Pruiti	RB	5-8	152	
					Junior
34	Scott Palmer	RB	5-11	238	Sophomore
35	Jason McNeill	LB	6-0	190	Junior
36	Maurice Leggett	LB	6-0	189	Sophomore
37	Gio Blalock	LB	5.9	198	Junior
38	Calvin Roberts	FS	6-2	210	Senior
39	Dale Smith	CB	6-2	200	Junior
40	Chris Lewis	LB	6-3	235	Freshman
41	Travis Tidwell	Р	6-0	175	Senior
42	Dedrick Morrison	DE	5-11	240	Senior
43	Michael Green	K	6-0	165	Senior
44	Lavarus Dollar	LB	6-2	226	Freshman
45	Cody Thomas	LB	6-1	206	Junior
46	Steve Betzos	LB	5-11	215	Freshman
47	Bernard George	CB	6-0	185	Junior
45	William Montford	LB	5-11	215	Sophomore
49	Fabian Whylly	LB	6-1	230	Sophomore
50	Davis Russell	OG	5-11	240	Sophomore
51	Bryan Belvin	LB	6-3	215	Junior
52	Michael Cullen	LB	6-0	240	Junior
53	Matt Tanner	DS	6-0	220	Freshman
54	Patrick Bradley	DT	6-0	240	Freshman
55	Gordon Steele	OL	6-1	290	Freshman
56	Gerald Davis	OT	6-4	300	Sophomore
57	James Hutley	DT	6-3	275	Senior
58	Paul Streacker	C	6-2	250	Sophomore
59	Patrick Brantley	DS	5-11	170	Freshman
60	Tim Watkins	OG	5-10	250	Sophomore
61	C.A. Sanders	OG	6-0	275	Sophomore
62	Decaris Leeks	0.0	6-3	285	an
63		OG			
	Calvin Huggins	TO	6-2	270	Junior
64	Jos Edison	OT	6-3	250	Junior
65	Davis Nall	OT	6-3	270	Freshman
67	Will Shelton	OT	6-3	255	Senior
70	Aaron Wheeler	DL	6-3	320	Freshman
75	Richard Collier	OG	6-7	325	Senior
76	Kenny Hooper	OL	6-3	300	Freshman
77	Teddy Gregory	OL	6-1	250	Freshman
79	Marcellus Washington	DT	6-2	285	Junior
80	Jerrell Griffin	WR	6-5	220	Freshman
81	Tommy Parker	WR	6-0	178	Senior
82	Derrick Tharpe	WR	6-3	190	Junior
83	Brian Melton	WR	6-1	185	Junior
84	Dedric Smith	WR	5-11	185	Freshman
85	Zach Parker	WB	6-4	230	Sophomore
86	Cedric Haywood	WB	6-1	190	Junior
87	Brian Sermons	WR	6-3	195	Freshman
89	Dustin DeHaven	DE	6-1	230	Junior
90	Jermel Daniels	DL	6-3	310	Freshman
91	Tim Thompson	DE	6-4	240	Senior
92	Kelvin Boberts	DE	6-2	240	Junior
93	Damell Dugger	LB	6-0	215	Freshman
94	Dezric Duggar	DL	6-0	240	Freshman
96		P	6-0	175	Freshman
99	Steven Wright Calvin English	DT	6-4	270	Senior



# 2005 Valdosta State Football Alphabetical Roster

Name	No.	Pos.	Ht.	Wt.	Class	Hometown/Last school	Name	No.	Pos.	Ht.	Wt.	Class	Hometown/Last school
Kevin Adkins	23	ROV	5-9	185	Junior	Montezuma, GA/Macon County	Decaris Leeks	62	OG	6-3	285	Freshman	Cairo, GA/Cairo
Thomas Arnold	21	RB	5-11	175	Freshman	Adel, GA/Cook	Maurice Leggett	36	LB	6-0	189	Sophomore	Jonesboro, GA/Mt. Zion
Tyler Aurandt	4	WR	5-10	163	Junior	Atlanta, GA/Greater Atl. Christian	Chris Lewis	40	LB	6-3	235	Freshman	Zebulon, GA/Pike County
Bryan Belvin	51	LB	6-3	215	Junior	Palmetto, FL/Georgia Military JC	Jason McNeill	35	LB	6-0	190	Junior	Jonesboro, GA/Mesabi Range JC
Steve Betros	46	LB	5-11	215	Freshman	Jacksonville, FL/Bartram Trail	Brian Melton	83	WR	6-1	185	Junior	Stockbridge, GA/Stockbridge
Gio Blalock	37	LB	5-9	198	Junior	Fort Valley, GA/Peach County	William Milton	25	RB	5-11	205	Senior	Thomasville, GA/Thomas Co. Central
Patrick Bradley	54	DT	6-0	240	Freshman	Valdosta, GA/Lowndes	William Montford	48	LB	5-11	215	Sophomore	Cordele, GA/Crisp County
Patrick Brantley	59	DS	6-1	225	Freshman	Sandersville, GA/Washington County	Monterious Moore	30	LB	6-2	205	Freshman	Cairo, GA/Cairo
Vincent Brown	14	RB	5-10	190	Junior	Adel, GA/Tyler JC	Dedrick Morrison	42	DE	5-11	240	Senior	Ocoee, FL/West Orange
Chad Bryant	20	RB	6-1	175	Freshman	Vienna, GA/Dooly County	Davis Nall	65	от	6-3	270	Freshman	Duluth, GA/Buford
Kip Burdette	27	FS	5-10	150	Freshman	Forsyth, GA/Mary Persons	Scott Palmer	34	RB	5-11	238	Sophomore	Dacula, GA/Central Gwinnett
Clay Callaway	15	OBAWR	6-2	175	Sophomore	Watkinsville, GA/Oconee County	Tommy Parker	81	WR	6-0	178	Senior	Sylvester, GA/Worth County
Richard Collier	75	OT	6-7	325	Senior	Shreveport, LA/Tyler JC	Zach Parker	85	TE	6-4	230	Sophomore	Valdosta, GA/Lowndes
Michael Cullen	52	LB	6-0	240	Junior	Atlanta, GA/East Tennessee State	Oscar Patterson	29	CB	5-9	172	Junior	Kingsland, GA/Camden County
Donnie Daniels	8	LB	6-2	205	Sophomore	Fort Valley, GA/Peach County	Jeremy Privett	7	QB	6-1	180	Freshman	Folkston, GA/Charlton County
					and a	and the second	Tucker Pruitt	13	QB	6-0	150	Freshman	Fitzgerald, GA/Fitzgerald
Jermel Daniels	90	DL	6-3	310	Freshman	Thomasville, GA/Thomas Co. Central	Tyler Pruitt	33	RB	5-8	182	Junior	Fitzgerald, GA/Fitzgerald
Gerald Davis	56	OT	6-4	300	Sophomore	Greensboro, GA/Greene County	Sherrard Reynolds	10	WR	5-10	175	Freshman	Moultrie, GA/Colquitt County
Dustin DeHaven	89	DE	6-1	230	Junior	Covington, GA/Georgia Military	Calvin Roberts	38	FS	6-2	205	Senior	Valdosta, GA/Valdosta
Lavarus Dollar	44	LB	6-2	226	Freshman	Dublin, GA/Dublin	Kelvin Roberts	92	DE	6-2	240	Junior	Valdosta, GA/Reedley JC
Darnell Dugger	93	LB	6-0	215	Freshman	Columbus, GA/Shaw	Davis Russell	50	OG	5-11	240	Sophomore	Jacksonville, FL/Mandarin
Dezric Dugger	94	DL	6-0	240	Freshman	Columbus, GA/Shaw	C.A. Sanders	61	OG	6-0	275	Sophomore	Moultrie, GA/Colquitt County
Jos Edison	64	OG	6-3	250	Junior	Blakely, GA/Early County	Brian Sermons	87	WR	6-3	195	Freshman	Valdosta, GA/Lowndes
Calvin English	99	DT	6-4	270	Senior	Covington, GA/Newton	Will Shelton	67	от	6-3	255	Senior	Snellville, GA/South Gwinnett
Jeffery Felton	1	WR	5-9	161	Sophomore	Cordele, GA/Crisp County	Dale Smith	39	CB	6-2	200	Junior	Bainbridge, GA/New Mexico Military
Michael Flood	24	СВ	5-0	175	Senior	Douglasville, GA/Mays	Dedric Smith	84	WR	5-11	185	Freshman	Hawkinsville, GA/Hawkinsville
Waymon Ford	9	СВ	5-11	180	Junior	Suwanee, GA/Georgia Military JC	Gordon Steele	55	OL	6-1	260	Freshman	Tallahassee, FL/N. Florida Christian
Scott Foss	22	FS	5-10	178	Senior	Rome, GA/Darlington	Mitch Stewart	16	QB	6-1	206	Senior	Newnan, GA/Northgate
Chad Gallahan	5	K	6-2	175	Sophomore	Valdosta, GA/Valdwood	Paul Streacker	58	с	6-2	250	Sophomore	Destin, FL/Fort Walton Beach
Bernard George	47	LB	6-0	185	Junior	Blakely, GA/East Mississippi JC	Matt Tanner	53	DS	6-0	220	Freshman	Rome, GA/Rome
Michael Green	43	K	6-0	165	Senior	Orange Park, FL/Catawba	Travis Taylor	28	WR	5-11	170	Sophomore	Vienna, GA/Dooly County
Teddy Gregory	77	OL	6-1	250	Freshman	Fairburn, GA/Sandy Creek	Derrick Tharpe	82	WR	6-3	190	Junior	Warner Robins, GA/Wake Forest
Jerrell Griffin	80	WR	6-5	220	Freshman	Madison, GA/Morgan County	Cody Thomas	45	LB	6-1	208	Junior	Savannah, GA/Benedictine
Jared Guberman	12	К	5-10	190	Freshman	Boca Raton, FL/Spanish River	Tim Thompson	91	DE	6-4	240	Senior	Sparta, GA/Hancock Central
Antwan Harris	32	СВ	5-10	177	Senior	Senoia, GA/East Coweta	Travis Tidwell	41	Р	6-2	185	Senior	Naples, FL/Tennessee
Shawn Harris	39	CB	5-8	157	Sophomore	Blakely, GA/Early County	Latray Walker	26	RB	5-7	168	Senior	Augusta, GA/Lucy Laney
Cedric Haywood	86	WB	6-1	190	Junior	Warner Robins, GA/Georgia	Marcellus Washington	79	DT	6-2	285	Junior	Columbus, GA/Shaw
Kenny Hooper	76	OL	6-3	300	Freshman	Jackson, GA/Jackson	Tim Watkins	60	OG	5-10	250	Sophomore	
Calvin Huggins	63	от	6-2	270	Junior	Warner Robins, GA/Ga. Military JC	Aaron Wheeler	70	DL	6-3	320	Freshman	Sparta, GA/Hancock Central
James Hutley	57	NG	6-3	275	Senior	Delray Beach, FL/Hibbing JC	Fabian Whylly	49	LB	6-1	230	Sophomore	
Willie Johnson	2	DT	63	300	Senior	Watkinsville, GA/East Central CC	Barrett Wilkes	11	QB	5-11	184	Senior	Valdosta, GA/Lowndes
Everette Kitchens	31	ROV	6-0	175	Freshman	Powder Springs, GA/McEachern	Eric Williams	6	ROV	5-11	200	Freshman	Valdosta, GA/Valdosta
Lewis Kuffour	3	QB	6-0	185	Junior	Atlanta, GA/Northwest Miss. JC	Steven Wright	96	Р	6-0	175	Freshman	Lawrenceville, GA/Dacula
Leas Kallour	3	(vp	00	100	Junite	Addida, Gev Autometer Mills. JC							

## The Gulf South Conference



Valdosta State, heading into its 24th season in the dangerous Gulf South Conference wars, returned to the top of the league last season, winning its fourth conference title in the last five years en route to the university's first football national championship.

VSU became a football force in the then ninemember league in 1986, finishing a surprising second and just missing a playoff spot. In 1994 the Blazers again challenged for their first ever conference championship but fell twice, once in the regular season and once in double overtime in the quarterfinals of the national playoffs, to eventual national champion North Alabama, finishing second



Gulf South Commissioner

in the league for the fourth straight year. The final overall record that year was a then school-best 11-2, 6-1 in the GSC.

After knocking on the conference championship door often, VSU finally kicked it down in 1996, winning the school's first league title and again advancing to the national playoffs. Once again the Blazers lost in the quarterfinal round to finish 10-3. VSU added its second league title in 2000, finishing in a three-way tie at 8-1 with West Georgia and Delta State. All three teams advanced to the national playoffs with Delta State claiming its first national championship. The Blazers made it two in a row in 2001, recording their first ever undefeated regular season and winning their third conference title by two games. VSU was ranked No. 1 in the country for a school record six weeks, advancing to the quarterfinals of the national playoffs. The phenomenal run continued in 2002 as the Blazers again ran the table to win their third straight GSC crown. They won 14 straight games to reach the national championship finals before falling to Grand Valley State, 31-24. The 14-1 record is the best ever. In 2003 VSU finished 10-2, 8-1 and second in the league, and again reached the playoffs, losing in the first round. Last year after losing the season opener, the Blazers reeled off 13 consecutive wins, securing the school's fifth GSC title and claiming the ultimate prize with a thrilling 36-31 victory over then top-ranked Pittsburg State.

The largest all-sports conference in Division II, the GSC enters its 35th year of excellence, continuing a tradition of growth and success that has brought it distinction as one of the elite NCAA Division II conference. The 17 universities in six southeastern states offer a broad and diverse membership committed to being the best in all aspects of the university experience. As an all-sports conference, the GSC is dedicated to the promotion and practice of honor,

The Gulf South Conference Final 2004 Standings

GSC	Pct.	PF	PA	Overall	Pct.	PF	PA
9-0	1.000	310	193	13-1	.929	489	305
8-1	.889	287	182	10-2	.833	387	272
6-3	.667	325	296	8-3	.727	419	307
6-3	.667	424	268	6-4	.600	443	296
5-4	.556	274	323	6-5	.546	350	382
4-5	.444	217	247	6-5	.546	266	284
4-5	.444	284	206	5-5	.500	312	213
3-6	.333	265	331	5-6	.455	324	371
2-6	.250	209	236	2-7	.222	233	274
2-6	.250	186	247	2-7	.222	193	307
2-7	.222	197	327	2-8	.200	211	357
2-7	.222	188	337	2-9	.182	208	391
	9-0 8-1 6-3 6-3 5-4 4-5 4-5 3-6 2-6 2-6 2-7	9-0         1.000           8-1         .889           6-3         .667           6-3         .667           5-4         .556           4-5         .444           4-5         .444           3-6         .333           2-6         .250           2-7         .222	9-0         1.000         310           8-1         .889         287           6-3         .667         325           6-3         .667         424           5-4         .556         274           4-5         .444         217           4-5         .444         284           3-6         .333         265           2-6         .250         209           2-6         .250         186           2-7         .222         197	9-0         1.000         310         193           8-1         .889         287         182           6-3         .667         325         296           6-3         .667         424         268           5-4         .556         274         323           4-5         .444         217         247           4-5         .444         284         206           3-6         .333         265         331           2-6         .250         209         236           2-6         .250         186         247           2-7         .222         197         327	9-0         1.000         310         193         13-1           8-1         .889         287         182         10-2           6-3         .667         325         296         8-3           6-3         .667         424         268         6-4           5-4         .556         274         323         6-5           4-5         .444         217         247         6-5           4-5         .444         284         206         5-5           3-6         .333         265         331         5-6           2-6         .250         209         236         2-7           2-6         .250         186         247         2-7           2-7         .222         197         327         2-8	9-0         1.000         310         193         13-1         .929           8-1         .889         287         182         10-2         .833           6-3         .667         325         296         8-3         .727           6-3         .667         424         268         6-4         .600           5-4         .556         274         323         6-5         .546           4-5         .444         217         247         6-5         .546           4-5         .444         284         206         5-5         .500           3-6         .333         265         331         5-6         .455           2-6         .250         209         236         2-7         .222           2-6         .250         186         247         2-7         .222           2-7         .222         197         327         2-8         .200	$\begin{array}{c ccccccccccccccccccccccccccccccccccc$

integrity and sportsmanship. With 39 national team championships in 12 sports, the GSC fosters success and encourages excellence in all of its coaches and student-athletes. Three national titles were added last season: North Alabama won women's volleyball, West Florida won men's tennis (VSU was national runnerup) and Delta State claimed the baseball championship.

Originally known as the Mid-South Conference, the GSC was formed by six universities in the summer of 1970: Delta State, Florence State (now North Alabama), Jacksonville State, Livingston (now West Alabama), UT Martin and Troy State. Due to scheduling problems during the 1970-71 academic year, the only league sport was football. Jacksonville State won the league's first championship.

In 1971, the league changed its name to the Gulf South Conference when Southeastern Louisiana and Nicholls State joined and opened an office in Hammond, La. The following year Mississippi College and Northwestern Louisiana were admitted. Northwestern Louisiana withdrew two years later, followed by Southeastern Louisiana and Nicholls State in 1979.

The conference continued with seven teams until 1981 when the presidents admitted Valdosta State. West Georgia joined in 1983. UT Martin and Troy State moved to Division I in 1991, again reducing the league to seven members before it embarked on a major expansion which resulted in the addition of 10 new members: Lincoln Memorial in 1992; Alabama-Huntsville, Henderson State, Central Arkansas and Mississippi University for Women in 1993; West Florida in 1994; and Arkansas-Monticello, Arkansas Tech and Southern Arkansas in 1995. Jacksonville State left for D-I in 1992 and Mississippi College dropped to D-III in 1996. In July 1996, Christian Brothers joined the league, keeping the membership at 16 schools.

In 2000, the conference announced the addition of Harding and Ouachita Baptist, bringing its membership to 18. It dropped to 17 in May 2003 when Mississippi University for Women dropped its intercollegiate athletics program.

Former commissioner Jim McCullough moved the GSC office to its current location in Birmingham. Nate Salant became the league's sixth commissioner in 1992 and is assisted in the conference office by information director Mike Anderson and his assistant Tim Andrzejewski as well as office manager Mary Jean Box. The GSC president is Dr. Robert McChesney, who is completing a two-year term.

The Gulf South Conference telephone numbers: (205) 991-9880 FAX 437-0505

Web Site: www.gulfsouthconference.org

## GSC National Championships 1971-2005 (40)

Baseball (5) Troy State (1986, 87) Jacksonville State (1990, 1991) Delta State (2004) Men's Basketball (3) North Alabama (1979, 91) Jacksonville State (1985) Women's Basketball (7) Delta State (1975, 76, 77, 89, 90, 92) Southeastern Louisiana (1977) Women's Soccer (1) Christian Brothers (2002) Women's Volleyball (1) North Alabama (2003) Men's Tennis (2) West Florida (2004, 05)

Men's Golf (4) Troy State (1976, 77, 84) West Florida (2001) Women's Golf (3) Troy State (1984, 86, 89) Women's Gymnastics (2) Jacksonville State (1984, 85) Hockey (2) Alabama-Huntsville (1996, 98) Men's Track (1) Southeastern Louisiana (1975) Football (9) Valdosta State (2004) North Alabama (1993, 94, 95) Troy State (1984, 87) West Alabama (1971) Jacksonville State (1992) Delta State (2000)



## **2004 Gulf South Conference Statistics**

### RUSHING OFFENSE

School	G	Att.	Yds.	Avg.	Avg.	TD
Henderson State	10	566	2999	5.3	299.9	27
Southern Arkansas	11	534	2413	4.5	219.4	26
Central Arkansas	11	390	2294	5.9	208.5	29
West Alabama	11	519	2245	4.3	204.1	19
VSU	14	515	2702	5.2	193.3	32
West Georgia	9	360	1670	4.6	185.6	21
North Alabama	10	402	1836	4.6	183.6	21
Delta State	10	373	1789	4.8	178.9	29
Arkansas Tech	12	437	1959	4.5	163.2	20
Ouachita Baptist	9	373	1391	3.7	154.6	11
Harding	11	374	1297	3.5	117.9	12
Arkansas-Monticello	. 11	353	1069	3.0	97.2	18

### **RUSHING DEFENSE**

School	G	Att.	Yds.	Att. Avg.	Avg.	TD
Harding	11	410	1529	3.7	139.0	16
VSU	14	511	2220	4.3	158.6	23
Ouachita Baptist	9	301	1456	4.8	161.8	17
North Alabama	10	393	1642	4.2	164.2	12
Arkansas Tech	12	535	2003	3.7	166.9	16
Central Arkansas	11	465	1850	4.0	168.2	14
Southern Arkansas	11	421	1939	4.6	176.3	30
Delta State	10	412	1875	4.6	187.5	24
West Georgia	9	370	1729	4.7	192.1	22
Arkansas-Monticello	11	457	2250	4.9	204.5	20
Henderson State	10	385	2141	5.6	214.1	25

### TOTAL OFFENSE

School	G	Att.	Yds.	Att. Avg.	Game Avg.	TD
Delta State	10	757	5173	6.8	517.3	57
Central Arkansas	11	777	5255	6.8	477.7	55
Arkansas-Monticello	11	815	4584	5.6	416.7	45
VSU	14	935	5821	6.2	415.8	55
Arkansas Tech	12	809	4949	6.1	412.4	47
North Alabama	10	701	3906	5.6	390.6	35
Henderson State	10	705	3859	5.5	385.9	30
Southern Arkansas	11	754	4164	5.5	378.5	41
West Georgia	9	605	3223	5.3	358.1	29
Ouachita Baptist	9	665	3193	4.8	354.8	23
Harding	11	767	3666	4.8	333.3	31
Wast Alabama	11	724	3.601	4.6	300.0	30

## TOTAL DEFENSE

School	G	Att.	Yds.	Att. Avg.	Game Avg.	TD
VSU	14	877	4783	5.5	341.6	36
North Alabama	10	710	3443	4.8	344.3	23
Arkansas Tech	12	920	4239	4.6	353.2	36
Harding	11	806	3984	4.9	362.2	33
Central Arkansas	11	791	4276	5.4	388.7	35
West Alabama	11	761	4478	5.9	407.1	45
Delta State	10	770	4094	5.3	409.4	40
West Georgia	9	606	3731	6.2	414.6	36
Southern Arkansas	11	756	4653	6.2	423.0	48
Henderson State	10	651	4299	6.6	429.9	45
Ouachita Baptist	9	576	3936	6.8	437.3	35
Arkansas-Monticello	11	778	5208	6.7	473.5	50

### PASSING OFFENSE

School	Att.	Comp.	Int.	Pet.	Yds.	Avg.	TD
Delta State	384	232	10	.604	3384	338.4	28
Arkansas-Monticello	462	260	18	.563	3515	319.5	27
Central Arkansas	387	245	12	.633	2961	269.2	26
Arkansas Tech	372	216	13	.581	2990	249.2	27
VSU	420	302	8	.719	3119	222.8	23
Harding	393	207	17	.527	2369	215.4	19
North Alabama	299	170	15	.569	2070	207.0	14
Ouachita Baptist	292	155	7	.531	1802	200.2	12
West Georgia	245	129	12	.527	1553	172.6	8
Southern Arkansas	220	119	4	.541	1751	159.2	15
West Alabama	215	84	17	.391	1156	105.1	7
Henderson State	139	57	8	.410	860	86.0	3

## **PASSING DEFENSE**

School	Att.	Comp.	Int.	Pet.	Yds.	Avg.	TD
North Alabama	317	159	10	.502	1801	180.1	11
VSU	366	187	22	.511	2563	183.1	13
Arkansas Tech	385	197	16	.512	2236	186.3	20
West Alabama	279	176	6	.631	2250	204.5	19
Henderson State	266	181	13	.680	2158	215.8	20
Central Arkansas	326	202	6	.620	2426	220.5	21
Delta State	358	182	11	.508	2219	221.9	16
West Georgia	236	135	12	.572	2002	222.4	14
Harding	396	213	18	.538	2455	223.2	17
Southern Arkansas	335	215	8	.642	2714	246.7	18
Arkansas-Monticello	321	187	18	.583	2958	268.9	30
Ouachita Baptist	275	150	8	.545	2490	275.6	18

### SCORING OFFENSE

C

### SCORING DEFENSE

School	G	Pts.	Avg.	School	G	Pts.	Avg.
Delta State	10	443	44.3	North Alabama	10	213	21.3
Central Arkansas	11	419	38.1	VSU	14	305	21.8
VSU	14	489	34.9	Arkansas Tech	12	272	22.7
Arkansas Tech	12	387	32.2	Harding	11	284	25.8
Arkansas-Monticello	11	350	31.8	Central Arkansas	11	307	27.9
North Alabama	10	312	31.2	Delta State	10	296	29.6
Southern Arkansas	11	324	29.5	West Georgia	9	274	30.4
West Georgia	9	233	25.9	Southern Arkansas	11	371	33.7
Harding	11	266	24.2	Ouachita Baptist	9	382	34.1
Ouachita Baptist	9	193	21.4	Arkansas-Monticello	11	382	34.7
Henderson State	10	211	21.1	West Alabama	11	391	35.5
West Alabama	11	208	18.9	Henderson State	10	357	35.7

## INDIVIDUAL RUSHING

				Att.	Game	
Playen/School	G	Att.	Yds.	Avg.	Avg.	TD
Michael Alexis, UWG	9	207	1232	6.0	136.9	11
Marcus Ross, UWA	11	250	1325	5.3	120.5	14
Bernard Scott, UCA	11	163	1026	6.3	93.3	11
Kentrel Rogers, UCA	11	140	1012	7.2	92.0	14
R.J. Vanhook, ATU	12	191	1089	5.7	90.8	11

### INDIVIDUAL PASSING

Player/School	G	Att.	Comp.	Int.	Yds.	AperG	TD
Scott Eyster, DSU	10	371	229	7	3369	336.9	28
Cory Allred, UAM	11	441	253	18	3464	314.9	27
Zak Clark, UCA	11	362	228	11	.2762	251.1	24
Jason Campbell, ATU	12	353	206	12	2922	243.5	26
Fabian Walker, VSU	14	417	299	8	3062	218.7	23

### INDIVIDUAL RECEIVING

Player/School	G	Cgt.	Yds.	Yds. Game	Cgt. Game	TD
Ellis Debrow, DSU	10	64	1151	115.1	6.4	9
Von Mixon, UAM	11	66	1245	113.2	6.0	12
Michael Norvell, UCA	9	56	684	76.0	6.2	1
Torrance Hoye; SAU	11	-48	780	70.9	4.4	6
Aaron Fairooz, UCA	11	51	778	70.7	4.6	8

### INDIVIDUAL TOTAL OFFENSE

institute is int a			p. 1			e
Player/School	G	Att.	Rush Yds.	Pass Yds.	Tot Yds.	Game Avg.
Scott Eyster, DSU	10	435	194	3369	3563	356.3
Cory Allred, UAM	11	589	257	3464	3721	338.3
Zak Clar, UCA	11	396	16	2762	2778	252.5
Fabian Walker, VSU	14	533	399	3062	3461	247.2
Jason Campbell, ATU	12	382	2	2922	2924	243.7
SCORING						
Player/School	G	TD	PAT	FG	Pts.	Avg.
Michael Alexis, UWG	9	13	0	0	78	8.7
Will Rhody,VSU	14	0	55	22	121	8.6

15

15

0

0

0

56

225 12.5 Chad Ridley, DSU 16 381

PUNTING

0

07

90

90

77

8.2 8.2 7.7

23.8

11

10

#### Kentrel Rogers, UCA Trey Crum, DSU INTERCEPTIONS

Cory Cangelosi, UCA 18

Marcus Ross, UWA

miteneti nono							
Player/School		No.	Yds.	Player/School	No.	Yds.	Avg.
Lavar Wyatt, UAM		7	14	Jeff Carpenter, UWG	40	1751	43.8
Sam Reynolds, VSU		5	1	Justin Laird, OBU	-46	1867	40.6
Torrance Daniels, HU		4	134	Thomas Garland, UCA	34	1362	40.1
Alan Lambert, HSU		4	74	Travis Tidwell, VSU	58	2243	38.7
Jeremy Fairrow, HU		4	11	Glenn Wilson, ATU	59	2274	38.5
PUNT RETURNS				KICKOFF RETU	RNS		
Player/School	No.	Yds.	Avg.	Player/School	No.	Yds.	Avg.
Chris Porter, OBU	9	180	20.0	Anthony Merritt, UNA	17	461	27.1
Torrance Hoye, SAU	11	176	16.0	Bernard Scott, UCA	13	334	25.7
Anthony Merritt, UNA	21	291	13.9	Joshua Holcomb, OBU	11	267	24.3
Bama Adams, VSU	13	174	13.4	D.D. Holyfield, SAU	28	668	23.9

## **Athletic Training At Valdosta State**



The athletic training program at Valdosta State, under the direction of head athletic trainer Russ Hoff who was honored last summer as Division II's athletic trainer of the year, provides the athletic training personnel and expertise for the 11 intercollegiate sports. Hoff, who came on board in August 1997 after serving in a similar capacity at Capital (Ohio) University for 10 years, oversees a staff which includes four other certified athletic trainers (Lori Howard, Stacey Walters, Bobby Tucker and Chuck Conner), three graduate assistants and a host of athletic training students who work the various sports during their seasons.

The Sports Medicine/Athletic Training major is offered by the Department of Kinesiology and Physical Education within the College of Education, and admission is based on academic achievement, course work, related experiences and recommendations. The first two years consist of coursework in the college core curriculum along with background courses appropriate to the major. The second two years incorporate the professional sequence of coursework in the areas of injury assessment, therapeutic exercise, advanced anatomy, biomechanics, kinesiology and sport physiology.



The Hoffs: L-R, Russ, Henry, Margaret, Sam and Julie

It is during the second two years that the student becomes actively involved in the laboratory experiences in the athletic training room and on the athletic fields and courts. All of these experiences are under the direct supervision of Hoff or one of the other certified trainers.

In addition to the athletic training staff, Valdosta State athletics is "taken care of" by Dr. Ben Hogan, a local physician specializing in sports medicine, and by team physician Dr. Kurt Jacobson and members of his staff from the world famous Hughston Sports Medicine Clinic in Columbus, which has a full service clinic in Valdosta located between VSU's two campuses.

## STUDENT ATHLETIC TRAINERS WORKING FOOTBALL Brooks Bentley Travis Blankenship

Jenna Geary Andrew Johnson Jay Johnson Travis Blankenship Kim Fender Laura Shelton





DR. KURT JACOBSON Hughston Sports Medicine Clinic



LORI HOWARD Athletic Trainer



CHUCK CONNER Athletic Trainer



STAGEY WALTERS Athletic Trainer



BOBBY TUCKER Athletic Trainer













# THE OPPONENTS











## Football Opponents





## FORT VALLEY STATE UNIVERSITY

August 27, 6 p.m. (EDT) Henderson Stadium, Macon, GA

Location: Fort Valley, GA Enrollment: 2.500 President: Dr. Kofi Lomotev Athletic Director: Gwen Reeves Nickname: Wildcats Colors: Royal Blue, Old Gold Conference: Southern Intercollegiate Athletic National Affiliation: NCAA II Stadium: Wildcat (8,500) Press Box Phone: TBA Head Coach: John Morgan Alma Mater: Bowie State Record at FVSU: 7-4 (1 year) Phone: (478) 827-3054 Assistants: Otis Covington, Raymond Bellamy, Derrick Arnold, Marcus Graham 2004 Record: 7-4, 4-4 in SIAC (5th) Series Record: VSU leads, 12-3 Basic Offense: Pro Set **Basic Defense:** 4-3 Lettermen Returning: 40 (19 offense, 21 defense) Sports Information Director: Russell Boone Office: (478) 825-6347; Home: (478) 825-8436 Fax: (478) 825-6106

Email: booner@fvsu.edu

### 2005 Schedule

A	27					2	4		2	ż	÷	2			i				١	1Į	1	L	I	)(	0	S	1	A	1	S	T	A	Т	F	3	(	N	la	c	m	i)
S	3	Ι.					 								,		 .,								4							3	ıt	N	1	0	re	h	οι	15	e
S	10	)																													,							. 1	a	n	e
S	17			 		 	 					Ű,					 	 . ,					C	l	a	rk		A	tl	a	n	ta	1	(F	31	nu	m	sv	vie	ck	()
S	24	Ĥ,	2												,																			a	t	B	se	ne	ed	lic	t
0																																									
0	-8	ξ.,							,													ò	ò						ŝ	ıt	1	K	eı	at	u	c	ky	15	Sta	at	e
0	15	ξ.												,																	,			at	ť	T	us	sk	eg	ţe	e
0	22	2.																																		. 1	St	ill	m	a	n
N	5	į.,	8	à	4		÷	4					4										a	A	11	a	m	y	-	St	a	te	9	((	2	ol	lu	m	b	us	;)

### 2004 Results (7-4, 4-4 in SIAC, 5th)

57	Morehouse								 				 					 	12
21	Winston-Salem State																è	 .)	19
30	Lane	æ							 			4		i.				 .,	8
38	Benedict								 				 					 J	14
	Clark Atlanta																		
3	Miles								 									 5	21
24	Kentucky State																		30
19	Tuskegee																	 2	22
40	Elizabeth City State .		+		.,				 .,	 			 				• -	 J	10
53	Stillman								 . ,									 .)	11
19	Albany State						-		 									 5	20



### ALBANY STATE UNIVERSITY

September 3, 7 p.m. (EDT) Bazemore-Hyder Stadium, Valdosta, GA

Location: Albany, GA Enrollment: 3.300 President: TBA Athletic Director: John I. Davis Nickname: Golden Rams Colors: Blue, Old Gold Conference: Southern Intercollegiate Athletic National Affiliation: NCAA II Stadium: Albany Municipal Coliseum (10,000) Press Box Phone: TBA Head Coach: Mike Whtie Alma Mater: Albany State Record at ASU: 36-19 (5 years) Phone: (229) 430-4768 Assistants: Rickey Alexander, Donald Pittman, Kenvan Conner, Keith DeGrate, Dan Land, Lawrence Brown 2004 Record: 11-1. 8-0 in SIAC (1st) Series Record: VSU leads, 10-1 Basic Offense: Pro Set **Basic Defense:** 3-4 Lettermen Returning: 39 (19 offense, 20 defense) Sports Information Director: Edythe Bradley Office: (229) 430-4673; Home: (229) 336-5194 Fax: (229) 430-1774 Email: ebradley@asurams.edu

### 2005 Schedule

A	2	7			 										ż			2						1						į								at	N	fil	e	s
S	1	3								 						4								-		a	ıt	1	IA	1	L	D	)(	)	S	T	A	S	T	AT	F	5
S	10	0										÷																				1	K	e	n	tı	10	k	y S	Sta	ite	e
S	ľ	7																			.,			. ,														a	t I	a	ne	e.
S																																										
0																																										
0																																										
0																																										
0	_	۰.	-	-	-	-		-	-		-	-																	-													÷
N	1	5					4	2	5	2			2			2				2	F	3	)1	rt	١	12	al	le	y	1	St	a	t	e	(	C	0	lu	m	bι	15	)

### 2004 Results (11-1, 8-0 in SIAC, 1st)

17	Miles	3
24	ALDOSTA STATE	22
42	Kentucky State	.7
55	.ane	.6
33	Suskegee	9
37	Savannah State	9
58	Clark Atlanta	.0
47	Benedict	.7
50	Morehousel	5
20	Fort Valley State	9
42	Arkansas Ťech	4
24	ALDOSTA STATE	18





OUACHITA BAPTIST UNIVERSITY September 10, 7 p.m. (EDT) Bazemore-Hyder Stadium, Valdosta, GA

Location: Arkadelphia, AR Enrollment: 1,600 President: Dr. Andrew Westmoreland Athletic Director: David Sharp Nickname: Tigers Colors: Purple, Gold Conference: Gulf South National Affiliation: NCAA II Stadium: A.U. Williams (5,200) Press Box Phone: (870) 245-5306 Head Coach: Todd Knight Alma Mater: Ouachita Baptist Record at OBU: 20-39 (6 years) Phone: (870) 245-5304 Assistants: Deke Adams, Jay Derby, Josh Eargle, Rustin Gortmaker, Greg Rudolph, J.R. Eldridge 2004 Record: 2-7, 2-6 in GSC (T-9th) Series Record: VSU leads, 5-0 Basic Offense: Multiple Basic Defense: Multiple Lettermen Returning: 33 (17 offense, 16 defense) Sports Information Director: Chris Babb Office: (870) 245-5186; Home: (870) 230-1475 Fax: (870) 245-5084 Email: babbc@obu.edu

#### 2005 Schedule

A	27	1					.,		 			 																			N	lisso	uı	i i	So	uth	ne	m
S	10	).																									a	t	١	V	١	LDO	S	T/	15	ST.	AT	Έ
S	17	٢.	2	5.		4		4			3		8	8		2		÷			,	ž				.,						1	Ve	est	G	lec	org	ŗia
S	24	ŧ.								,				5		0		ĸ,				•							•		S	outh	er	n	Aı	ka	ns	as
0	1				÷	•			•				•										0									at W	le	st	Al	ab	an	na
0	8	\$.													k				,	 .,	.,		į,						1	A	rl	cansa	s-	M	or	ntio	el	llo
0	15	5.																				,		.,								at A	rk	ar	Isa	IS ]	ſe	ch
																																Cen						
																																a						
N	5	5			3					3				k		÷	÷		÷		4		4	3	ċ									at	H	an	diı	ng

### 2004 Results (2-7, 2-6 in GSC, T-9th)

7	Sam Houston State
19	VALDOSTA STATE
28	Southern Arkansas
53	West Alabama
23	Arkansas-Monticello
10	Arkansas Tech
26	Central Arkansas
10	Delta State
	Harding

## **Football Opponents**



HARDING UNIVERSITY Sept. 17, 6 p.m. (CDT) First Security Stadium , Searcy, AR

Location: Searcy, AR Enrollment: 5,600 President: Dr. David B. Burks Athletic Director: Greg Harnden Nickname: Bisons Colors: Black, Gold Conference: Gulf South National Affiliation: NCAA II Stadium: First Security (5,000) Press Box Phone: (501) 279-4071 Head Coach: Randy Tribble Alma Mater: Harding Record at HU: 61-52-1 (11 years) Phone: (501) 279-4755 Assistants: Ronnie Huckeba, Scott Ragsdale, James Frank, Clay Beason, Klay Bartee 2004 Record: 6-5, 4-5 in GSC (T-6th) Series Record: VSU leads, 3-0 Basic Offense: Multiple **Basic Defense:** 4-3 Lettermen Returning: 48 (22 offense, 26 defense) Sports Information Director: Scott Goode Office: (501) 279-4760; Home: (501) 268-1208 Fax: (501) 279-4020 Email: sgoode@harding.edu

#### 2005 Schedule

A	27.	 	2				6		3			 2	2	i.	2						2		3	at	t	Sout	h	w	e	st	B	ap	ti	st
S	3.																								N	liss	01	uı	i	So	u	tĥ	er	n
S	10.											,		,		.,	 	,								. at	N	Ve	es:	t (	Ge	01	g	ia
S	17.	 						1			2	ŝ	ŝ										1	V.	A	LD	0	S	T	4	ST	CA	Ť	E
S	24.	 										 8							3	2						at N	0	rt	h	A	lal	ba	m	la
	1.																																	
0	8.																									Cer	nt	ra	al	A	rk	an	Si	as
	15.																																	
0	22 .							÷																			at	1	D	elt	a	St	al	le
0	29.	 							,	.,				 		 						 				!	١r	k	aı	15	as	T	ec	h
N	5.				6									2												Ou	a	cł	ii	a	B	ap	ti	st

### 2004 Results (6-5, 4-5 in GSC, T-6th)

17	Southwest Baptist .	÷	÷.	ł,	5						6	6	0	ú		¥.			 	1		10	ł
32	Missouri Southern .					.,													 		i.	27	1
28	West Georgia																		 			21	
19	VALDOSTA STATE				2				2							ų,		2				32	
30	North Alabama					.,	å							.,					 			27	1
44	Henderson State																		 			20	ł.
	Central Arkansas																						
28	Arkansas-Monticello								4						4							37	f
14	Delta State																					48	1
	Arkansas Tech																						
	Ouachita Baptist																						

## Football Opponents



## UNIVERSITY OF CENTRAL ARKANSAS

September 24, 7 p.m. (EDT) Bazemore-Hyder Stadium, Valdosta, GA

Location: Conway, AR Enrollment: 10,045 President: Lu Hardin Athletic Director: Vance Strange Nickname: Bears Colors: Purple, Gray Conference: Gulf South National Affiliation: NCAA II Stadium: Estes (8,500) Press Box Phone: (501) 450-5743 Head Coach: Clint Conque Alma Mater: Nicholls State Record at UCA: 33-23 (5 years) Phone: (501) 450-3153 Assistants: Brooks Hollingsworth, Denzil Cox, Keith Wagner, Todd Cooley, Ricky Matt, Bobby Rhoades 2004 Record: 8-3, 6-3 in GSC (T-3rd) Series Record: VSU leads, 8-2 Basic Offense: Multiple Basic Defense: Multiple Lettermen Returning: 41 (20 offense, 21 defense) Sports Information Director: Steve East Office: (501) 450-5743; Home: (501) 450-0013 Fax: (501) 450-5740 Email: seast@mail.uca.edu

### 2005 Schedule

A	25	5		 	 	.,	 	 							F	ŝ.	15	te	eı	m	í.	N	le	75	v	M	e	xi	co	) (	L	it	tle	F	lo	ck	)
S	1	L												-																a	t	U	Т	M	lar	ti	n
S	10	)	 																								S	01	ıtl	he	r	n	A	rk	an	sa	s
S	17	1.		 	 	.,	 	 .,	 																			H	Ie	n	de	en	so	n	St	at	e
S	24	ŧ.		 	 		 	 	 	.,	.,													8	ıt	V	1	L	D	0	S	T/	1	ST	'A'	ΓI	Ξ
0	1	ι.																											N	0	rt	h	A	lal	ba	m	a
0	8	3		 	 		 									à																at	F	Ia	rd	in	g
0																																					
0																																					
0	29	).										 						,								A	rł	ca	ns	a	s-	M	lo	nti	ice	ell	0
N	1	5.																										a	t/	41	k	ar	isa	as	Te	ec	h

### 2004 Results (8-3, 6-3 in GSC, T-3rd)

28	Belhaven	14		 	2		2				4	 			a,		.44	ė
	Eastern New Mexico																	
56	Iowa Wesleyan			 			 			 							7	Ē
58	Southern Arkansas				,		 			 							.31	
55	Henderson State						 .,			 				 			.12	Ì
	VALDOSTA STATE																	
3	North Alabama						 			 				 			.31	
28	Harding													 			.20	l
	Delta State																	
35	Ouachita Baptist						 										.26	1
41	Arkansas-Monticello					i.	 i.		÷	 				 			.44	E
38	Arkansas Tech			 													.31	





DELTA STATE UNIVERSITY October 1, 6 p.m. (CDT) Travis E. Parker Field, Cleveland, MS

Location: Cleveland, MS Enrollment: 4,125 President: Dr. John M. Hilpert Athletic Director: Dr. Brad Teague Nickname: Statesmen Colors: Forest Green, White Conference: Gulf South National Affiliation: NCAA II Stadium: Travis E. Parker Field (8,125) Press Box Phone: (662) 846-4593 Head Coach: Rick Rhoades Alma Mater: Central Missouri State Record at DSU: 19-13 (3 years) Phone: (662) 846-4300 Assistants: Ron Roberts, Mike Bloomgren, Mike Kerhsaw, J.D. Davis, Randy Grierson, Jerry Mack 2004 Record: 6-4, 6-3 in GSC (T-3rd) Series Record: DSU leads, 12-11-1 Basic Offense: Multiple **Basic Defense:** 4-3 Lettermen Returning: 40 (20 offense, 20 defense) Sports Information Director: Matt Jones Office: (662) 846-4284; Home: (662) 846-3750 Fax: (662) 846-4297 Email: mjones@deltastate.edu

#### 2005 Schedule

A	27																							.at Pittsburg State
S	3	ŝ	l				-			5				2							•			at Texas State
S	10																4	,						West Alabama
S	17				,		 		ċ,														4	at North Alabama
																								t Henderson State
																								LDOSTA STATE
0	8					1																		Arkansas Tech
																								t Central Arkansas
0	22		,	,											,									Harding
																								.Ouachita Baptist
N	5																				a	t,	A	rkanas-Monticello

### 2004 Results (6-4, 6-3 in GSC, T-3rd)

oumberland	l
Vest Alabama	ľ
North Alabama	l
Ienderson State	Ł
ALDOSTA STATE	l
Arkansas Tech	5
Central Arkansas	5
Harding	ł
Arkansas-Monticello	l
N N N N N N N N N N N N N N N N N N N	Cumberland.       7         North Dakota       28         West Alabama       7         North Alabama       21         Henderson State       34         VALDOSTA STATE       51         Arkansas Tech       35         Central Arkansas       55         Harding       14         Ouachita Baptist       10         Arkansas-Monticello       41





HENDERSON STATE UNIVERSITY October 8, 1 p.m. (EDT) Bazemore-Hyder Stadium, Valdosta, GA

Location: Arkadelphia, AR Enrollment: 3.500 President: Dr. Charles Dunn Athletic Director: Sam Goodwin Nickname: Reddies Colors: Red, Grav Conference: Gulf South National Affiliation: NCAA II Stadium: Carpenter-Haygood (9,600) Press Box Phone: (870) 230-5035 Head Coach: Scott Maxfield Alma Mater: Louisiana Tech Record at HSU: First Year Phone: (870) 230-5201 Assistants: Robert Henry, John Wells, Matt Gordon, Clint Smith, Coy Campbell, Vernon Hutchins 2004 Record: 2-8, 2-7 in GSC (T-11th) Series Record: VSU leads, 7-0 Basic Offense: Multiple Basic Defense: Multiple Lettermen Returning: 35 (16 offense, 20 defense) Sports Information Director: Troy Mitchell Office: (870) 230-5197; Home: (870) 366-4630 Fax: (870) 230-5408 Email: mitchet@hsu.edu

### 2005 Schedule

A	27	 				 		 		 ,			 			.,	 		• •	. 1	rkansas	-Mo	ntice	llo
S	1							.,	0											. :	t Steph	en F.	Aus	tin
																					at Ar			
																					at Cent			
																					ALDO			
																					. at Nor			
0	22																				W	lest (	Geor	gia
																					W			
N	5									•				4	2		k			a	Southe	rn A	rkan	sas

#### 2004 Results (2-8, 2-7 in GSC, T-11th)

14	Stephen F. Austin .			 							1		ż	2	2	2	2			. 1	30
14	Arkansas Tech			 	÷																40
12	Central Arkansas			 					 								.,				55
34	Delta State			 					 												56
20	Harding			 																	44
	VALDOSTA STATE																				
10	North Alabama			 													• •			. 1	33
28	West Georgia			 					 								. ,				21
34	West Alabama			 								•	÷								20
27	Southern Arkansas .		÷		 ÷		2	2		2	ų,	2									31

## **Football Opponents**



UNIVERSITY OF WEST ALABAMA October 15, 1 p.m. (CDT) Tiger Stadium, Livingston, AL

Location: Livingston, AL Enrollment: 2.660 President: Dr. Richard Holland Athletic Director: Dee Outlaw Nickname: Tigers Colors: Red. White, Black Conference: Gulf South National Affiliation: NCAA II Stadium: Tiger (7,000) Press Box Phone: (205) 652-6999 Head Coach: Sam McCorkle Alma Mater: West Alabama Record at UWA: 22-53-2 (7 years) Phone: (205) 652-3483 Assistants: Sam Graham, Tony Oglesby, Jason Underwood, Craig Hall, Doug Greene, Lee Johnson 2004 Record: 2-9, 2-7 in GSC (T-11th) Series Record: VSU leads, 22-1 Basic Offense: Multiple Basic Defense: Multiple Lettermen Returning: 26 (13 offense, 13 defense) Sports Information Director: Jason Hughes Office: (205) 652-3596; Home: (205) 652-4269 Fax (205) 652-3600 Email: jhughes@uwa.edu

### 2005 Schedule

A	25 Conford	lia
S	1 Lambu	th
	10 at Delta Sta	
	17 Arkansas-Monticel	
	24	
	1 Ouachita Bapt	
	8 at West Georg	
	15 VALDOSTA STAT	
	22 Southern Arkans	
	29 at Henderson Sta	
N	5 at North Alaban	na

### 2004 Results (2-9, 2-7 in GSC, T-11th)

20	Samford	34
0	Tuskegee	20
7	Delta State	
24	Arkansas-Monticello	23
28	Arkansas Tech	
	Ouachita Baptist	
	West Georgia	
	VALDOSTA STATE	
22	Southern Arkansas	
	Henderson State	
	North Alabama	

## Football Opponents



## UNIVERSITY OF NORTH ALABAMA

October 20, 8 p.m. (EDT) Bazemore-Hyder Stadium, Valdosta, GA

Location: Florence, AL Enrollment: 5,800 President: Dr. William Cale Athletic Director: Dr. Joel Erdmann Nickname: Lions Colors: Purple, Gold Conference: Gulf South National Affiliation: NCAA II Stadium: Braly Municipal (14,215) Press Box Phone: (256) 760-6372 Head Coach: Mark Hudspeth Alma Mater: Delta State Record at UNA: 22-13 (3 years) Phone: (256) 765-4397 Assistants: Kenny Edenfield, Karl Morgan, Terry Tilghman, Keith Boone, Chris Willis, Lamar James 2004 Record: 5-5, 4-5 in GSC (T-6th) Basic Offense: Multiple Basic Defense: Multiple Lettermen Returning: 44 (21 offense, 23 defense) Sports Information Director: Jeff Hodges Office: (256) 765-4595; Home: (256) 766-7572 Fax: (256) 765-4659 Email: sportsinformation@una.edu

### 2005 Schedule

S	3																		.,		0													1	Γì	15	CI	ul	u	m	i
S	10					 						 	 	 									1	at	2	A	rl	k	a	n	sa	IS	-]	M	fc	m	ti	C	el	lo	,
S	17														2										1								I	)	el	lta	a !	St	a	te	1
S	24												\$					Ξ.	3																.]	H	a	rd	ir	ıg	į
0	1			,			.,	 		.,		 	 	.,	6		 		8							a	ıt	(	C	e	n	tı	ra	ıl	A	r	ka	an	IS	as	ş
0	8																					.,			a	t	S	0	N	ıt	h	e	n	n	A	r	ka	ar	S	as	ŝ
0	15				ŝ	2	2	1			2			5	1			2							8			1	H	le	en	ic	le	er	50	or	1	St	a	te	,
0	22	 			8			2							2					2			-	at	1	V	4	L	1	)	C	)5	5	Ľ	A	S	Т	A	T	E	
0	29															4													8	ıt	1	N	e	s	t	G	e	01	g	ia	i
Ν	5	.,	.,		 .,											. ,														1	N	Ve	25	st	1	1	ał	Da	n	la	1

### 2004 Results (5-5, 4-5 in GSC, T-6th)

	Tusculum
59	Arkansas-Monticello
21	Delta State
27	Harding
31	Central Arkansas
45	Southern Arkansas
33	Henderson State
20	VALDOSTA STATE
21	West Georgia
27	West Alabama



SOUTHERN ARKANSAS UNIVERSITY October 29, 2 p.m. (CDT)

Wilkins Stadium, Magnolia, AR

Location: Magnolia, AR Enrollment: 3,059 President: Dr. David F. Rankin Athletic Director: Jay Adcox Nickname: Muleriders Colors: Royal Blue, Old Gold Conference: Gulf South National Affiliation: NCAA II Stadium: Wilkins (6,000) Press Box Phone: (870) 235-4117 Head Coach: Steve Quinn Alma Mater: Ouachita Baptist Record at SAU: 26-18 (4 years) Phone: (870) 235-4110 Assistants: Tommy Laurendine, Jeff Byrd, Joe Carter, Trey Lavalle 2004 Record: 5-6, 3-6 in GSC (8th) Basic Offense: Flexbone Basic Defense: Multiple Sports Information Director: Houston Taylor Office: (870) 235-4104; Home: (870) 234-5950 Fax: (870) 901-7219 Email: sausid@saumag.edu

### 2005 Schedule

A	27	. Texas A&M-Commerce
S	3	at East Texas Baptist
S	10	at Central Arkansas
S	17	Arkansas Tech
	24	
	1	
	8	
	15	
0	22	at West Alabama
	29	
N	5	Henderson State

### 2004 Results (5-6, 3-6 in GSC, 8th)

21	Texas A&M-Commerce .									. ,			. 19
	East Texas Baptist												
31	Central Arkansas									 			 . 58
21	Arkansas Tech												 . 35
	Ouachita Baptist												
	Arkansas-Monticello												
	North Alabama												
	West Georgia												
	West Alabama												
	VALDOSTA STATE												
	Henderson State												





## **Football Opponents**



## UNIVERSITY OF WEST GEORGIA November 5, 1 p.m. (EST)

Bazemore-Hyder Stadium, Valdosta, GA

Location: Carrollton, GA Enrollment: 10,250 President: Dr. Beheruz N. Sethna Athletic Director: Ed Murphy Nickname: Braves Colors: Blue, Red Conference: Gulf South National Affiliation: NCAA II Stadium: Grisham (6,500) Press Box Phone: (678) 796-2222 Head Coach: Mike Ledford Alma Mater: Tennessee Tech Record at UWG: 8-23 (3 years) Phone: (678) 839-6539 Assistants: Bert Browne, Charles Anthony, Mike Adams, Spencer Riley, Rocky Hunts, Justin DeShon 2004 Record: 2-7, 2-6 in GSC (10th) Series Record: VSU leads, 15-7 Basic Offense: Multiple Basic Defense: Multiple Lettermen Returning: 31 (16 offense, 15 defense) Sports Information Director: Mitch Gray Office: (678) 839-6542; Home: (770) 574-9248 Fax: (678) 839-6543 Email: mgray@westga.edu

### 2005 Schedule

A	27				 	 	 	.,	 	 	 	 	 	 			 						at Presbyterian
S	3	١,	8	í,															1	C	a	rs	on-Newman (Rome)
S	10											2						1				÷	Harding
S	17	2																					. at Ouachita Baptist
																							Arkansas-Monticello
																							at Arkansas Tech
0	8													÷	×.		1	4			ŝ	a.	West Alabama
0	15					 	 		 		 0		 	 	.,	 	e,						Southern Arkansas
																							. at Henderson State
0	29								1							1					1	2	North Alabama
N	5								à												-	at	VALDOSTA STATE

### 2004 Results (2-7, 2-6 in GSC, 10th)

21 Presbyterian	14
24 Carson-Newman	
21 Harding	
27 Arkansas-Monticello	
14 Arkansas Tech	
38 West Alabama	
38 Southern Arkansas	45
21 Henderson State	
38 North Alabama	
12 VALDOSTA STATE	



## **BLAZERS ON THE ROAD**

#### GAME 1

FORT VALLEY STATE • AUGUST 27, 6 PM Depart: 1:15 pm, Saturday, August 27, Chartered Buses Pre-Game Headquarters: Henderson Stadium, Macon Return: Saturday after game Driving Time: Approximately 2 1/2 hours Arrive Valdosta: 1 am, Sunday, August 28

### GAME 4

#### HARDING • SEPTEMBER 17, 7 PM

Depart: 12:30 pm, Saturday, September 17, Jet Charter to Little Rock, AR
Pre-Game Headquarters: First Security Stadium, Searcy, AR
Return: Saturday after game, Jet Charter to Valdosta
Flight Time: 1 1/2 hours
Arrive Valdosta: 2:30 am, Sunday, September 18

### GAME 6

#### DELTA STATE • OCTOBER 1, 7 PM

Depart: 1 pm, Saturday, October 1, Jet Charter to Greenville, MS Pre-Game Headquarters: Travis E. Parker Field, Cleveland, MS Return: Saturday after game, Jet Charter to Valdosta Flight Time: 1 1/2 hours Arrive Valdosta: 2:30 am, Sunday, October 2

### GAME 8

WEST ALABAMA • OCTOBER 15, 2 PM Depart: 8 am, Friday, October 14, Chartered Buses Pre-Game Headquarters: Holiday Inn Express, Demopolis, AL (334) 289-9570)

Return: Saturday after game

Driving Time: Approximately 7 hours Arrive Valdosta: 3 am, Sunday, October 16

#### GAME 10

SOUTHERN ARKANSAS • OCTOBER 29, 3 PM Depart: 8:30 am, Saturday, October 29, Jet Charter to Texarkana, TX Pre-Game Headquarters: Wilkins Stadium, Magnolia, AR

Return: Saturday after game, Jet Charter to Valdosta Flight Time: 1 hour, 45 minutes

Arrive Valdosta: 11 pm, Saturday, October 29

## All-Time Valdosta State Football Record



Involor	d Cield	Martin 6	Hadium		Querell				Dood
<b>ievelan</b> 15 86-2	<b>u filiu</b> 8-1 .752	Martin S 17 11-6			<b>Overali</b> 132 96-	35-1 .731	L		Road 130 74-53-3 .581
<b>SC Hom</b> 8 60-27	77		<b>GSC Roa</b> 93 58-33			int	<b>GSC Ov</b> 181 11	erall 8-60-3 .66	0
<b>ion-Cont</b> 3 36-7	ference Home .837		Non-Con 38 17-20	ference Road 0-1 .461			<b>Overali</b> 81 53-	27-1 .660	
<b>eason (</b> 3 14-9	OpenersHor.60911	<b>10</b> 8-3 .727	<b>Road</b> 12 6-6	6 .500	<b>GSC Oper</b> 23 18-5		Home 10-2		<b>Road</b> 8-3 .727
ugust 7-1 .		<b>tember</b> 54-27-1 .665		<b>October</b> 98 69-29 .70	4	<b>Novemb</b> 70 38-	<b>er</b> 29-3 .56	4	<b>December</b> 4 3-1 .750
<b>Playoffs</b> 6 10-6		Home 8-2 .800			<b>Road</b> 2-4 .333	1			Overtime Games
hutouts	1	1	Shut Out			1	Future	Schedule	S
.984	Clark, 49-0		1982	Delta State, 27-	-0		2006		
985	Kentucky State, 27-0	1000	1983	Central Florida	, 20-0		9/2	Fort Val	ey State
	Fort Valley State, 17-0		1983	North Alabama	, 27-0	-	9/9	at Alban	
991	Fort Valley State, 7-0		1985	North Alabama	, 45-0		9/16		al Arkansas
	Mount Senario, 65-0	1.01.000	1991	Central Florida	, 12-0		9/23	Arkansas	
	Knoxville, 36-0	and the second s					9/30		nita Baptist
	West Alabama, 63-0						10/7		n Arkansas
	Arkansas Tech, 28-0						10/14	at Delta	
	St. Ambrose, 41-0						10/21	West Ala	
	Southern Arkansas, 42	100 C					10/28		Alabama
	Fort Valley State, 10-0						11/4 11/11		-Monticello
	North Alabama, 21-0 Fort Valley State, 46-0	in the cost					11/11	at West	ocorgia
	Albany State, 26-0							2007	
	Delta State, 42-0	-	and the survey of				9/1		alley State
	Arkansas Tech, 30-0		~				9/8	Albany S	
		1	1	7			9/15	Central	
	18	/	ST				9/22		sas Tech
	4			10			9/29	Ouachita	
					1		10/6		ern Arkansas
							10/13	Delta St	
	(in	1	1				10/20	at West	Alabama
			0				10/27	North A	labama
		0		1			11/3	at Arkan	sas-Monticello
			0				11/10	West Ge	anda



# **A LOOK BACK**





Valdosta State would not have received a lot of votes last September 4 if a poll had been taken on the Blazers' chances of returning to Florence for the national championship game. VSU had just absorbed a lastminute 24-22 loss at Albany State in its season opener, the first regular season road loss in head coach Chris Hatcher's now fiveyear tenure at his alma mater.

But this Valdosta State team immediately turned the season in the right direction, reeling off nine straight Gulf South Conference wins to claim its fourth league title in the last five years and advancing to the playoffs for the fifth year in a row. Three straight wins followed a first round bye, and the Blazers were back for another shot at the national title which eluded them in 2002.

The title game started badly. VSU quickly trailed 14-0 against top-ranked Pittsburg State, a

formidable offensive foe which came in averaging more than 57 points and 600 yards a game. But the resilient Blazers, as they had done for 12 straight weeks after that season-opening loss, found a way to get the job done. A pass interception turned the momentum, and at halftime VSU had tied the Gorillas at 17. The momentum carried over to the second half, and the Blazers built 26-17 and 36-24 leads before nailing down the university's first football national championship with a 36-31 victory.

It wasn't always pretty in 2004, but it was almost always effective. In coach-speak, this band of Blazers got better each week and ended up playing its best football of the season at the best possible time.

### Last-Minute Field Goal Lifts Albany State Over Blazers, 24-22

Albany State found a way. The Golden Rams borrowed that page from Valdosta State's script Saturday (Sept. 4), kicking a 35yard field goal with 1:23 remaining to stun the Blazers 24-22 in front of a standing room only crowd of almost 12,000 at Albany Municipal Coliseum.

One of VSU's mottos is "Find A Way" and the Blazers came close in this see-saw affair which took over three hours and was marred by over 200 yards in penalties. Valdosta State led 14-7 at intermission and took a 14-13 lead into the final quarter before the Golden Rams (2-0) grabbed their first lead, 21-14, at the 7:56 mark.

The Blazers had the answer, bolting 76 yards in eight plays and scoring on a beautiful 22-yard run by freshman **Clay Callaway** on an end-around. After an illegal participation penalty against ASU moved the ball to the 1 1/2-yard-line, VSU regained the lead at 22-21 on **Vincent Brown's** two-point conversion run.

But Albany State, seeking its first ever win over VSU in 10 meetings, put together the winning drive after returning the



Statistically, all of Hatcher's other four teams were more productive. But this team was more efficient and effective. A huge factor was turnover margin where Valdosta State led the nation with 22 more takeaways than giveaways. Another major factor was the offensive balance this team achieved. The Blazers averaged 193 yards a game rushing, 223 passing, a big departure from the Air Raid attack of recent years.

A third strength of this team was outstanding special teams play. Placekicker Will Rhody (22-23 field goals), punter Travis Tidwell, kickoff specialist Michael Green, holder Kenn Barnett and long snapper John Harrison were crucial weapons in the Blazer arsenal.

Senior quarterback Fabian Walker, working behind a veteran offensive line, quietly and effectively directed his troops, completing 72 percent of his

passes for more than 3000 yards and 23 touchdowns. Running backs Tyran Robinson and Vincent Brown rushed for more than 2000 yards between them, and Walker threw to 14 different receivers during the year.

Defensively, the Black Swarm yielded about three scores a game, but it was opportunistic, creating the nation's best 38 turnovers (22 interceptions and 16 fumble recoveries), and time after time came up with the big play at a big moment in the game.

All in all, this Valdosta State team proved without a doubt to be one of championship...national championship...quality.

ensuing kickoff to its 47. The game's biggest play was the Golden Rams' conversion of a fourth-and-19 from the Blazer 44. Escaping an all-out blitz, ASU quarterback **Uyl Joyner** found **Edward Harper** wide open for a 25-yard gain to the 19. Three plays later, **Adrian Arango**, who had missed two field goals, drilled the 35-yarder for the winning points.

The Blazers took an early lead, scoring on their second possession when **Tyran Robinson** converted a swing pass from **Fabian Walker** into a 44-yard touchdown. Albany State tied it a 7, taking advantage of the first of two blocked punts and driving 36 yards to score on Joyner's 1-yard sneak. VSU regained the lead late in the first quarter when Robinson bolted 60 yards to complete a 3-play, 69-yard drive.

The Golden Rams pulled to within one in the third quarter, driving 80 yards in nine plays. The PAT attempt was blocked. But ASU would not be denied, putting together a 71-yard drive which was extended by a roughing the punter penalty to take its first lead and set up the frantice finish.

Albany State rolled up 353 yards of offense and ran 23 more plays on the strength of a 10-plus minute advantage in time of



possession. The Blazers finished with 304 total yards, getting 172 through the air as Walker completed 16 of 30 in his first start. Robinson gained 98 yards on 12 carries. ASU's **Antonio Atkins** was the game's leading rusher with 123 yards on 29 carries. He had scoring runs of 10 and 12 yards.

Albany State 24, VSU 22 Albany Municipal Coliseum, Albany • Sept. 4, 2004 Attendance: 11,855 Wind S at 12 83 degrees Partly Sunny

Valdosta State	14	0	0	8	-	22
Albany State	7	0	6	11	-	24
1st 9:52 VSU —	Tyran R Fabian V					
1st 3:15 ASU					go kick	)
1st :09 VSU					0	
3rd 9:21 ASU —	Antonio (Arango					
4th 7:56 ASU	Atkins 1	2 yd run				
	(Zontavi	Johnson	pass fro	om Joyne	er)	
4th 5:27 VSU -						run)
4th 1:23 ASU						

	VSU	ASU
FIRST DOWNS	15	24
RUSHES-YARDS (NET)	22-132	51-191
PASSING YDS (NET)	172	162
Passes Att-Comp-Int	30-16-0	24-11-1
TOTAL OFFENSE PLAYS-YARDS	52-304	75-353
Fumble Returns-Yards	0-0	0-0
Punt Returns-Yards	0-0	6-23
Kickoff Returns-Yards	3-52	2-38
Interception Returns-Yards	1-10	0-0
Punts (Number-Avg)	8-28.3	2-22.5
Fumbles-Lost	0-0	0-0
Penalties-Yards	11-100	13-123
Possession Time	24:40	35:20
Sacks By: Number-Yards	0-0	4-22

RUSHING: VSU — Tyran Robinson 12-98. ASU - Antonio Atkins 29-123; Uyl Joyner 14-66.

PASSING: VSU — Fabian Walker 16-30-0-172. ASU - Uyl Joyner 11-24-1-162.


RECEIVING: VSU — Zach Parker 3-56; Jeffery Felton 3-41; Bama Adams 3-16; Tyran Robinson 2-41. ASU - Alvin Jackson 4-32; Romeo Montez 2-50; Edward Harper 2-41.

INTERCEPTIONS: VSU — Sam Reynolds 1-minus 10.

### Blazers Pull Away From Stubborn Ouachita Baptist, Win Big, 40-19

Valdosta State (1-1, 1-0) scored 16 unanswered fourth quarter points to finally pull away from Ouachita Baptist and post a 40-19 win over the Tigers in the Gulf South Conference opener for both teams Saturday (Sept. 11) in Arkadelphia, AR.

Fabian Walker threw for 250 yards and one touchdown, and Tyran Robinson and Vincent Brown gained 153 yards rushing between them as the Blazers handled OBU for the fifth time in as many meetings. But the outcome was in doubt until Alphonso Hopkins turned an interception into a 26-yard touchdown which gave VSU a 31-19 lead with 12:28 left in the



game. The Blazers added a safety and a 55-yard scoring gallop by Brown later in the period to complete the scoring.

Poor special teams play put the Blazers in an early hole as the Tigers returned the opening kickoff 92 yards to the VSU 7 and scored three plays later to take a quick 7-0 lead. VSU responded with an 8-play, 86-yard drive, highlighted by a 52yard end around pass from **Clay Callaway** to **Tyler Aurandt** and culminated by a 6-yard touchdown run by **William Milton**. After an OBU field goal, the Blazers took the lead for good later in the opening period when Walker found a wide open **Jeffery Felton** for a 68-yard scoring play. The teams exchanged field goals and touchdown in the second quarter, VSU getting a 37yard field goal by **Will Rhody** and a 39-yard TD gallop by Robinson (7 plays, 71 yards). That's how it stayed until the Blazers took total command in the final frame.

The **Black Swarm** was especially effective against the run all night long, limiting OBU to 15 yards rushing and picking up 8 tackles for losses of 25 yards. The Tigers did manage 245 yards through the air, completing 21 of 41. Walker was 21-38 and threw one interception.

After having two punts blocked in the season opener, VSU shored up its punting game, getting off eight kicks with no problem. But kick coverage was another matter. In addition to the opening kickoff, a 51-yard punt return set up a Tiger field goal. In all, Ouachita Baptist rolled up 283 yards in return yardage.



VSU 40, Ouachita Baptist 19 A.U. Williams Field, Arkadelphia, AR • Sept. 11, 2004 Attendance: 3,687 Wind Calm 84 degrees Partly Sunny

Valdosta State	14	10	0	16	_	40
Ouachita Baptist	10	9	0	0	-	19

1st 12:51 OBU — Joshua Holcomb 1 yd run (Neal Skelton kick)
1st 9:13 VSU — William Milton 6 yd run (Will Rhody kick)
1st 6:03 OBU — Skelton 42 yd field goal
1st 5:25 VSU — Jeffery Felton 68 yd pass from Fabian Walker (Rhody kick)
2nd 14:45 VSU — Rhody 37 yd field goal
2nd 8:57 OBU - Skelton 47 yd field goal
2nd 5:20 VSU — Tyran Robinson 39 yd run (Rhody kick)
2nd 1:46 OBU — Chris Lammers 1 yd run (Skelton kick failed)
4th 12:28 VSU — Al Hopkins 26 yd interception return (Rhody kick
4th 5:10 VSU — Safety
4th 4:38 VSU — Vincent Brown 55 yd run (Rhody kick)

	VSU	OBU
FIRST DOWNS	17	15
RUSHES-YARDS (NET)	25-186	30-30
PASSING YDS (NET)	302	245
Passes Att-Comp-Int	39-22-1	41-21-1
TOTAL OFFENSE PLAYS-YARDS	64-488	71-275
Fumble Returns-Yards	0-0	0-0
Punt Returns-Yards	4-60	5-106
Kickoff Returns-Yards	6-66	5-177
Interception Returns-Yards	1-26	1-0
Punts (Number-Avg)	8-37.0	5-42.0
Fumbles-Lost	0-0	4-2
Penalties-Yards	13-116	6-47
Possession Time	27:55	32:05
Sacks By: Number-Yards	1-9	0-0

RUSHING: VSU — Tyran Robinson 13-81; Vincent Brown 6-72. OBU — Don Rich 10-21.

PASSING: VSU — Fabian Walker 21-38-1-250. OBU — Chris Lammers 14-31-1-178; Taylor Carter 6-9-0-40.

**RECEIVING:** VSU — Tyler Aurandt 5-91; Jeffery Felton 3-87; Tyran Robinson 3-29; Travis Taylor 3-27; Raymond Thomas 3-18. OBU — Curtis Clark 6-84; Slade Camp 4-71; Drew Denny 4-59.

INTERCEPTIONS: VSU — Al Hopkins 1-26. OBU — Chris Porter 1-0.

### Blazers Stop Harding Rally, Post 32-19 Win In Home Opener

Senior halfback **Tyran Robinson** rushed for 99 yards and caught seven passes for 101 yards and two touchdowns to lead Valdosta State (2-1, 2-0) to a 32-19 Gulf South Conference victory over stubborn Harding (3-1, 1-1) in the Blazers' home opener Saturday (Sept. 18).

Robinson's 1-yard touchdown catch from **Fabian Walker** early in the second quarter gave VSU a 10-0 lead, and his 45-yard catch and run pushed the Blazers to a 29-19 lead early in the final period. That score came after the Bisons had trimmed a 19-3 VSU lead to 22-19 at the end of three quarters.

After Robinson's first TD, the Blazers added a safety and a 23-yard Walker to **Jeffery Felton** pass play to build a 19-0 lead



before Harding rallied. Ben Davis kicked a 29-yard field goal on the first half's final play, and Darrick Ware caught an 8-yard touchdown pass from Adam Lybrand midway the third quarter to cut the lead to 19-11 after a two-point conversion.

Will Rhody's 27-yard field goal, his second of the game, pushed the lead to 22-11 before Lybrand hit David Feliciano on a 24-yard scoring play. Another two-point conversion cut the gap to 22-19. After Robinson's second TD reception, a beautiful 45-yard scamper after taking a swing pass from Walker, Rhody ended the scoring with a 37-yard field goal.

Valdosta State rolled up 438 yards of total offense and had the ball over 42 minutes, running 91 plays to Harding's 48. The Bisons managed 159 total yards. Walker completed 24 of 38 passes for 257 yards and the three TDs. Junior **Vincent Brown**, Robinson's backup, also ran for 99 yards and had a 55-yard touchdown run negated by a holding penalty.

	VS	U 32, Ha	rding 19	)		
Bazemore-Hy					t. 18, 2	004
Attendance: 5						
Harding	0	3	16	0	_	19
Valdosta State	3	16	3	10	-	32
1st 9:48 VSU	Will I	Rhody 40 y	d field g	oal		
2nd 9:23 VSU -	- Tyran				Fabian	Walker
2nd 8:36 VSU -			afety			
2nd 7:37 VSU	- Jeffer			s from V	Valker	
2nd :00 HU			l field go	al		
3rd 8:34 HU —	Darri	ck Ware 8 Price pass f	yd pass f	from Ad	am Lyb	orand
3rd 3:41 VSU						
3rd :05 HU —	David	Feliciano pass from	24 yd pa		Lybrar	nd
4th 12:23 VSU	- Robir				er	
4th 2:19 VSU		y 37 yd fiel	ld goal			



	VSU	HU
FIRST DOWNS	9	26
RUSHES-YARDS (NET)	19-57	53-181
PASSING YDS (NET)	102	257
Passes Att-Comp-Int	29-10-2	38-24-0
TOTAL OFFENSE PLAYS-YARDS	48-159	91-438
Fumble Returns-Yards	0-0	0-0
Punt Returns-Yards	2-51	3-26
Kickoff Returns-Yards	7-123	4-82
Interception Returns-Yards	0-0	2-15
Punts (Number-Avg)	8-40.6	5-39.8
Fumbles-Lost	1-0	3-2
Penalties-Yards	3-15	7-70
Possession Time	17:48	42:12
Sacks By: Number-Yards	3-25	2-17

**RUSHING:** HU — DeJuan Patton 5-39. VSU —Vincent Brown 17-99; Tyran Robinson 19-99.

**PASSINC:** HÚ — Adam Lybrand 10-27-1-102. VSU — Fabian Walker 24-38-0-257.

**RECEIVING:** HU — David Feliciano 3-27; Joe Price 2-26; Tobias Brown 2-20. VSU — Tyran Robinson 7-101; Jeffery Felton 4-43; Vincent Brown 2-27; Zach Parker 2-23; Raymond Thomas 2-20.

INTERCEPTIONS: VSU - Sam Reynolds 1-0; Scott Foss 1-15.

### Blazer Defense, Special Teams Play Key 22-12 Win Over Bears

Senior kicker **Will Rhody** kicked a school record five field goals and Valdosta State's Black Swarm forced six turnovers to lead the Blazers (3-1, 3-0) to a 22-12 victory over previously undefeated Central Arkansas Saturday (Sept. 25) in Conway.

Rhody banged home field goals from 42, 32, 38, 34, and 36 yards out, and the six turnovers created by the tenacious Blazer defense either stopped Central Arkansas drives deep in VSU territory or led to Blazer points. The turnovers included four interceptions and two fumbles recoveries (not counting a botched kickoff return which UCA failed to field and VSU recovered at the Bears' 21). That crucial misque led to the Blazers' only touchdown of the game, a 1-yard pass from **Fabian Walker** to **Zach Parker** which gave Valdosta State a 10-0 first quarter lead. That score was sandwiched between three Rhody field goals which pushed the Blazers to a 16-7 halftime advantage.

Rhody's last two field goals put the game out of reach after Central Arkansas had cut the lead to 16-10 early in the fourth quarter.

But the story of the game was the Black Swarm. The first interception (Sam Reynolds at midfield) led to Rhody's third field goal, a 38-yarder 16 seconds before intermission. The first fumble recovery (Spencer Fortson) came at the end of a 40-yard run to the Blazer 1-yard-line (Fortson forced and recovered the fumble before sliding out of bounds). The second interception (Fortson) in the end zone stopped an 11-play, 73-yard UCA drive. The second fumble recovery (forced by Derrick Hill and recovered by Calvin English at the Bear 20) led to Rhody's final field goal and a 22-10 lead with 4:04 left in the game. The third interception (Fortson again) stopped a UCA drive which had reached the VSU 5. The final interception (Reynolds again) came on the game's final play at the VSU 12 and was just icing on the cake.



Walker enjoyed his best game as a Blazer, completing 26 of 32 for 195 yards. Senior **Tyran Robinson** was the rushing workhorse with 22 carries for 96 yards. He was also the receiving leader, catching six passes for 37 yards.

The win was the sixth straight over Central Arkansas and was the fifth consecutive victory in Conway. VSU now leads the series 8-2.

				ansas 12		
Estes Stad Attendance: 7,1						
Valdosta State		6	0	6	_	22
Central Arkansas	6 0	7	0	5	-	12
1st 3:27 VSU —	Will	Rhody 4	2 vd fie	ld goal		
1st :02 VSU	Zach			ss from I	<sup>7</sup> abian V	Valker
2nd 8:15 VSU		ly 32 yd	field go	al		
2nd 4:57 UCA —	Kent		rs 2 yd	run		
2nd :16 VSU		ly 38 yd				
4th 11:35 UCA		gan 52 ye				
4th 5:58 VSU						
		ly 36 yd				
4th 1:04 UCA —	Safet					

	VSU	UCA
FIRST DOWNS	17	21
RUSHES-YARDS (NET)	41-134	27-190
PASSING YDS (NET)	195	189
Passes Att-Comp-Int	32-26-1	42-22-4
TOTAL OFFENSE PLAYS-YARDS	73-329	69-379
Fumble Returns-Yards	0-0	0-0
Punt Returns-Yards	14	2-3
Kickoff Returns-Yards	0-0	6-76
Interception Returns-Yards	4-4	1-0
Punts (Number-Avg)	4-42.8	1-37.0
Fumbles-Lost	0-0	3-2
Penalties-Yards	10-106	8-52
Possession Time	36:21	23:39
Sacks By: Number-Yards	1-8	2-6

**RUSHING:** VSU — Tyran Robinson 22-96; Vincent Brown 9-24. UCA — Kentrel Rogers 19-178


**PASSING:** VSU — Fabian Walker 26-32-1-195. UCA — Zak Clark 22-41-4-189.

**RECEIVING:** VSU — Tyran Robinson 6-37; Zach Parker 5-25; Raymond Thomas 3-42. UCA — Michael Norvell 7-46; Ben Faires 5-38; Aaron Fairooz 4-58.

**INTERCEPTIONS:** VSU — Spencer Fortson 2-4; Sam Reynolds 2-0. UCA — Cory Cangelosi 1-0.

### Dramatic Goal Line Stand Preserves Thrilling 51-48 Win Over Delta State

Valdosta State, which had stopped Delta State only one time all game, held the Statesmen on back-to-back rushes from inside the Blazer 1-yard line as time expired to preserve a 51-48 Gulf South Conference victory Saturday (Oct. 2) at Bazemore-Hyder Stadium.



VSU (4-1, 4-0) had taken a 48-44 lead with 2:06 lef in the game on **Fabian Walker's** 5-yard run, but Delta State drove from its 18 to inside the Blazer one with 20 seconds remaining. When the first down rush was stopped, the Statesmen used their final timeout. DSU decided against a game-tying field goal try, instead going with the run which was again stopped.

The game, which was tied at 27 at halftime, was a track meet from beginning to end and featured almost 1200 yards of toal offense, 674 by Delta State (3-2, 3-1). The Statesmen twice built 11-point leads, 17-6 in the first half and 41-30 in the second, but the resilient Blazers answered each time, converting four DSU turnovers into 20 points. Walker was 19-24 for 300 yards and two touchdowns. Delta State's Scott Eyster was 25-40 for 483 yards and four scores, but he threw two interceptions and lost two fumbles. The Blazers, led by Walker (74) and **Tyran Robinson** (71) and ran for 222 yards and scored four rushing touchdowns (one each by Robinson and Walker and two by **Vincent Brown**). The Statesmen rushed for 191 yards, led by Radale Pearson with 101.

Chris Parks (7 catches, 157 yards), Robert Davis, Ellis Debrow and Chad Ridley had TD receptions for Delta State while **Travis Taylor** (5 catches, 95 yards) and **Bama Adams** had scoring catches for VSU. Walker found Taylor wide open over the middle for a 68-yard scoring strike and hit Adams in the back of the end zone on a beautiful 34-yard completion.

VSU's **Will Rhody**, who is 12-12 on field goal attempts this season, kicked three (42, 37 and 42 yards). Trey Crum was good from 35 and 22 yards for the Statesmen.

The combined score of 99 points is the largest in Valdosta State's 23-year football history. Delta State's 483 yards passing and 674 yards of total offense are also new records. The win was No. 50 for Blazer coach **Chris Hatcher**, already the winningest coach in VSU history, and it pushed his mark against conference foes to an incredible 38-2. It was also the fourth straight decision over the Statesmen and closed the DSU lead in the long series to 12-11-1.

Bazemore-H Attendance: 3,2	yder S		Valdosta	• Oc		
Delta State	3	24	14	7	_	48
Valdosta State	6	21	10	14	-	51
1st 12:48 VSU -	Will	Rhody 42	vd field	goal		
1st 7:53 DSU	Trey	Crum 35	vd field			
1st 3:05 VSU	Rhod	ly 37 vd fi	eld goal			
2nd 14:35 DSU -				n (Crun	h kick)	
2nd 12:57 DSU -		Snell 18				
2nd 9:42 VSU		Robinson				
2nd 4:45 VSU		ent Brown				
2nd 1:55 DSU —	Robe					yster
2nd 1:37 VSU —		s Taylor 6 dy kick)	8 yd pass	from F	abian V	Walker
2nd :03 DSU	Crun	1 22 yd fie	ld goal, 8	8 plays,	66 yard	ls
3rd 9:50 VSU -		y 42 yd fi				
3rd 7:51 DSU —	Chad	Ridley 29 m kick)		from E	yster	
3rd 4:28 DSU —		s Parks 78 m kick)	yd pass i	from Ey	ster	



3rd 1:55 VSU	Brown 10 yd run (Rhody kick)
4th 12:54 VSU	· · ·
wh 11 10 DOLL	(Rhody kick)
4th 11:19 DSU —	Ellis Debrow 50 yd pass from Eyster (Crum kick)
4th 2:06 VSU	Walker 5 yd run (Rhody kick)

	DSU	VSU
FIRST DOWNS	34	19
RUSHES-YARDS (NET)	47-191	38-222
PASSING YDS (NET)	483	300
Passes Att-Comp-Int	40-25-2	24-19-0
TOTAL OFFENSE PLAYS-YARDS	87-674	62-522
Fumble Returns-Yards	0-0	0-0
Punt Returns-Yards	1-33	0-0
Kickoff Returns-Yards	9-194	7-199
Interception Returns-Yards	0-0	2-30
Punts (Number-Avg)	1-44.0	4-43.3
Fumbles-Lost	3-2	0-0
Penalties-Yards	6-61	7-70
Possession Time	30:32	29:28
Sacks By: Number-Yards	3-17	2-3

RUSHING: DSU — Radale Pearson 21-101; Jason Snell 13-46; Scott Eyster 9-25. VSU — Fabian Walker 11-74; Tyran Robinson 18-71; Vincent Brown 8-46.

PASSING: DSU — Scott Eyster 25-40-2-483. VSU — Fabian Walker 19-24-0-300.

RECEIVING: DSU — Chris Parks 7-157; Robert Davis 6-75; Ellis Debrow 5-131; Chad Ridley 4-81. VSU — Travis Taylor 5-95; Zach Parker 5-25; Bama Adams 3-58; Raymond Thomas 2-38.

**INTERCEPTIONS:** VSU — Spencer Fortson 1-11; Donnie Daniels 1-19.

### Walker-Led Blazers Push Past Stubborn Henderson State On The Road, 27-18

Valdosta State built a 17-0 first half lead and held on to beat Henderson State 27-18 on a rainy Saturday (Oct. 9) in Arkadelphia, AR. The Blazers improved to 5-1 overall, 5-0 in the Gulf South Conference, and remained tied with Arkansas Tech, a 35-29 winner over Delta State, for the league lead.

Senior quarterback **Fabian Walker** completed his first 21 passes, breaking his head coach's record of 20 in a row set against New Haven in 1994. He finished 31-34 for 248 yards with one touchdown toss and one interception.

The Blazers took control early, getting a 37-yard **Will Rhody** field goal on their first possession and driving 78 yards in eight plays to score on Walker's 6-yard pass to **Rod Dalton** on their second. The lead grew to 17-0 when Walker took his team 69 yards in eight plays, completing four passes for 43 yards before **William Milton** finished the drive with a 7-yard run.

The Reddies cut the lead to 17-6 just before halftime, driving 93 yards in 10 plays and scoring on quarterback **Blake Christenson's** 1-yard plunge five seconds before intermission.

The Blazers extended the lead to 24-6 early in the third quarter on **Bama Adams'** 43-yard punt return, but then Henderson State took control of the game, completing long back-to-back scoring drives (14 plays, 73 yards and 10 plays, 72 yards) to pull iwthin six points at 24-18 with 10:29 remaining.



After the second Reddies' touchdown, the Blazers used more thant six minutes to drive 76 yards to the Henderson State 12, setting up Rhody's 29-yard field goal (his 14th without a miss this season) for the game's final points.

Valdosta State finished with 366 yards of total offense and gave up 297, all on the ground. **Tyran Robinson** led the Blazers' ground attack with 66 yards on 11 carries. He also caught a game high nine passes for 43 yards. The win was the seventh over Henderson State in as many meetings.

Attendance: 2,912	Win	d SE at 1	2 73	degrees	Ligh	t Rain
Valdosta State	10	7	7	3	_	27
Henderson State	0	6	6	6	-	18
1st 8:21 VSU —	Will R	hody 37 y	d field	goal		
1st 1:46 VSU — (Rhody kick)	Rod E	Dalton 6 y	d pass f	rom Fabi	an Wa	lker
2nd 12:25 VSU -	Willia	m Milton	7 yd ru	n (Rhody	kick)	
2nd :05 HSU — rush failed) 6				l run (Art		rnett
3rd 10:32 VSU -	Bama	Adams 4	3 yd pu	nt return	(Rhod	y kick)
3rd 3:33 HSU — failed)	Christ	enson 17	yd run	(Christen	son ru	sh
4th 10:29 HSU — failed)	Rodne	ey Stewart	t 7 yd n	un (Jace C	Garriso	n rush

VALDOSTA STATE FOOTBALL 2005. 47

	VSU	HSU
FIRST DOWNS.	21	16
RUSHES-YARDS (NET)	27-118	56-297
PASSING YDS (NET)	248	0
Passes Att-Comp-Int	34-31-1	5-0-1
TOTAL OFFENSE PLAYS-YARDS	61-366	61-297
Fumble Returns-Yards	0-0	0-0
Punt Returns-Yards	2-55	1-0
Kickoff Returns-Yards	4-55	6-105
Interception Returns-Yards	1-0	1-18
Punts (Number-Avg)	3-34.3	6-28.3
Fumbles-Lost	0-0	3-0
Penalties-Yards	5-65	2-15
Possession Time	29:56	30:04
Sacks By: Number-Yards	2-8	2-5

RUSHING: VSU — Tyran Robinson 11-66; Fabian Walker 8-24. HSU —Blake Christenson 25-132; Rodney Stewart 6-102; Arthur Burnett 16-50.

**PASSING:** VSU — Fabian Walker 31-34-1-248.HSU - Blake Christenson 0-4-1-0.

**RECEIVING:** VSU — Tyran Robinson 9-43; Zach Parker 6-54; Raymond Thomas 4-22; Vincent Brown 3-35; Rod Dalton 3-28; Clay Callaway 3-21.

INTERCEPTIONS: VSU — Michael Flood 1-0. HSU — Lance Smith 1-18.

### Blazers Score 24 Unanswered Points To Pull Away From West Alabama, 34-17

Valdosta State scored 24 unanswered points in the second half to rally past stubborn West Alabama and post a 34-17 Gulf South Conference victory on Homecoming Saturday (Oct. 16) at Bazemore-Hyder Stadium.

The seventh-ranked Blazers trailed 17-10 midway the third quarter before taking control of the game and pulling away down the stretch. Senior runningback **Tyran Robinson** was



instrumental in the comeback, scoring twice on runs of 14 and 17 yards. The 14-yarder pulled VSU within 17-16, but the extra point was blocked, stopping **Will Rhody's** consecutive string at 21.

After VSU linebacker **Donnie Daniels'** interception stopped a West Alabama drive at the VSU 37, the Blazers drove 63 yards in nine plays, taking the lead on **Fabian Walker's** 3-yard pass to **Raymond Thomas**. A successful two-point conversion (Walker to **Bama Adams**) pushed the lead to 24-17. Rhody kicked a 32-yard field goal (his 16th without a miss this season) before Robinson ended the scoring with the 17-yard run, capping a two-play, 32-yard drive set up by **Spencer Fortson's** interception.

The Tigers bolted out of the gate, driving 80 yards in four plays to take a 7-0 lead on Laramie Cook's 10-yard run. Rhody kicked a 39-yard field goal midway the second quarter before **Vincent Brown** gave the Blazers a 10-7 halftime lead, scoring on a 4-yard run which ended an eight-play, 58-yard drive.

West Alabama turned a 34-yard interception return into a 22-yard field goal to tie the game early in the third quarter before taking a 17-10 lead on Marcus Ross' 14-yard run midway the period. But the Tigers gained only 12 yards and made no more first downs the remainder of the game.

Robinson finished with 131 yards on 16 carries while Walker was 17 of 26 for 155 yards. The Blazers rolled up 369 total yards to 256 for the Tigers. Valdosta State has beaten West Alabama 22 times in 23 meetings, including the last 19 in a row.

#### VSU 34, West Alabama 17 Bazemore-Hyder Stadium, Valdosta • Oct. 16, 2004 Attendance: 6,843 Wind SW at 14 75 degrees Sunny

10

0

- 17

0

West Alabama 7

TTUST I Manyanna			10	0		
Valdosta State	0	10	6	18	-	34
1st 12:32 UWA	- Laran	nie Cook	10 yd rui	n (Tonya	Butler	r kick)
2nd 5:59 VSU -						
2nd :19 VSU					kick)	
3rd 12:04 UWA -						
3rd 7:22 UWA				Butler	kick)	
3rd 4:09 VSU					incent,	
		ly kick blo				
4th 11:43 VSU				pass fro	m Fabi	an
	Walke	er (Bama	Adams p	ass from	Walke	r)
4th 6:09 VSU -		y 32 yd fie				
4th 4:38 VSU		ison 17 yc		odv kiel	k)	

	UWA	VSU
FIRST DOWNS	10	21
RUSHES-YARDS (NET)	37-198	41-209
PASSING YDS (NET)	58	160
Passes Att-Comp-Int	9-2-2	28-19-1
TOTAL OFFENSE PLAYS-YARDS	46-256	69-369
Fumble Returns-Yards	0-0	0-0
Punt Returns-Yards	2-2	2-0
Kickoff Returns-Yards	3-41	4-32
Interception Returns-Yards	1-34	2-13
Punts (Number-Avg)	7-31.1	5-44.4
Fumbles-Lost	0-0	3-0
Penalties-Yards	8-39	7-62
Possession Time	27:06	32:54
Sacks By: Number-Yards	1-11	0-0



RUSHING: UWA — Jerin Wright 11-113; Laramie Cook 12-55; Marcus Ross 13-29. VSU — Tyran Robinson 16-131; Vincent Brown 10-47.

PASSING: UWA — Laramie Cook 1-4-1-48. VSU — Fabian Walker 17-26-1-155; Sean Calhoun 2-2-0-5.

**RECEIVING:** UWA — Will Harter 1-48. VSU — Bama Adams 4-23; Rod Dalton 3-23; Tyran Robinson 3-19; Travis Taylor 2-36; Zach Parker 2-20.

INTERCEPTIONS: UWA — Donte Oden 1-34. VSU — Donnie Daniels 1-10; Spencer Fortson 1-3.

### Blazers Score 21 Fourth Quarter Points To Rally Past North Alabama, 24-20

Valdosta State reached deep into the playbook to overcome three turnovers, rallying from a 10-point deficit to pull out a crucial 24-20 win over North Alabama on a rainy Saturday night (Oct. 23) in Florence.


The resilient Blazers (7-1, 7-0) fell behind 13-3 early in the final period before beginning the dramatic comeback. After a Lion field goal produced the 10-point cushion, junior **Vincent Brown** returned the ensuing kickoff 97 yards to cut the gap to 13-10. After the score, head coach **Chris Hatcher** rolled the dice and ordered an onside kick which VSU freshman **Shawn Harris** recovered at the Blazer 46. Valdosta State drove 54 yards in five plays to take the lead on a 22-yard pass from **Fabian Walker** to William Milton.

After an exchange of punts, the Lions regained the lead at 20-17, driving 66 yards in three plays and scoring on a 47-yard run by Demarcus Blount with 5:04 left in the game. That set up the drive of the season for the Blazers. Starting from the 22, Walker hit **Bama Adams** for 32 yards to the UNA 46. Two plays lost three yards before Walker turned a throwback lateral from Clay Callaway into a 15-yard gain to the Lion 33. Two **Tyran Robinson** runs of 10 yards were sandwiched around two Walker to **Raymond Thomas** completions for 22 yards, giving VSU a first and goal from the UNA 1. Walker was stopped for no gain before sweeping around left end for the winning points with 32 seconds remaining.

Valdosta State recorded 402 yards of total offense and held the Lions to 299. Robinson and Brown ran for 96 and 93 yards respectively, and Walker was 14-26 for 205 yards and one score. The win trimmed North Alabama's lead in the long series to 13-10-1 and cut the Lions' advantage in Florence to 7-6.

#### VSU 24, North Alabama 20 Braly Municipal Stadium, Florence, AL • Oct. 23, 2004 Attendance: 3,577 Wind S at 10 66 degrees Overcast

Valdosta State	0	3	0	21		24
North Alabama	0	3	7	10		20
2nd 1:43 UNA -	Beau	Tanner 3	1 vd field	d goal		
2nd :04 VSU						
3rd 6:06 UNA -					kick)	
4th 13:28 UNA -						
4th 13:03 VSU				ickoff re	turn	
		y kick)				
4th 11:13 VSU -			1 22 vd p	ass from	Fabia	n
		r (Rhody				
4th 5:04 UNA				d run (Ta	anner k	cick)
			m (Rhod			



	VSU	UNA
FIRST DOWNS	16	15
RUSHES-YARDS (NET)	37-197	27-145
PASSING YDS (NET)	205	154
Passes Att-Comp-Int	26-14-1	32-20-0
TOTAL OFFENSE PLAYS-YARDS	63-402	59-299
Fumble Returns-Yards	0-0	1-9
Punt Returns-Yards	1-0	2-17
Kickoff Returns-Yards	5-136	4-105
Interception Returns-Yards	0-0	1-0
Punts (Number-Avg)	5-41.4	7-35.9
Fumbles-Lost	4-2	1-0
Penalties-Yards	4-35	4-20
Possession Time	32:13	27:47
Sacks By: Number-Yards	2-17	1-4

**RUSHING:** VSU — Tyran Robinson 19-96; Vincent Brown 6-93. UNA — DeMarcus Blount 18-124.

PASSING: VSU — Fabian Walker 14-26-1-205. UNA — Vinnie Saylor 20-32-0-154.

**RÉCEIVING:** VSU — Bama Adams 3-65; Raymond Thomas 3-47; Tyran Robinson 3-46; William Milton 2- 23. UNA — Marcus Lewis 6-53; Jaron Fountain 6-38; DeMarcus Blount 3-21; Maurice Calhoun 3-12.

INTERCEPTIONS: UNA — Evan Oglesby 1-0.



#### Blazers Build Big Halftime Lead, Hold On For 45-28 Victory Over Southern Arkansas

Fourth-ranked Valdosta State (8-1, 8-0) bolted to a 38-14 halftime lead and held on for a 45-28 Gulf South Conference victory over Southern Arkansas (4-6, 2-6) Saturday (Oct. 30) at Bazemore-Hyder Stadium.

After exchanging scores throughout the first quarter, the Blazers scored three unanswered touchdowns in the second period to build the big lead. **Vincent Brown** got the last two scores on runs of 12 and 2 yards, capping drives of 72 and 45 yards.

The Muleriders struck first, turning an interception into a four-play, 53-yard drive and scoring on quarterback Damian Melancon's 1-yard run. VSU scored the next 17 points, tying the game on a 30-yard run by **Tyran Robinson** on a fake field goal. **Will Rhody** kicked a 37-yard field goal before **Fabian Walker** hit **Clay Callaway** on a 9-yard touchdown pass.

Southern Arkansas cut the gap to 17-14 on a 35-yard pass from Melancon to Keundric Loucious before the Blazers started their run, getting the first of the three scores on a 25-yard pass from Walker to **Bama Adams**.

After a scoreless third quarter, the Muleriders scored twice on short runs by Melancon to get within 38-24. But VSU put the game away after recovering a fumbled punt at the SAU 36 and scoring in four plays. Walker hit **Rod Dalton** from 5 yards out for the points.

The Blazers rolled up 473 total yards and gave up 411. Robinson led the VSU ground attack with 89 yards; Melancon had a game-high 121 for the Muleriders. Walker completed 26 of 34 for 239 yards; Melancon was 12-23 for 237. Both threw an interception.

The win was the eighth straight for Valdosta State after a season opening loss at undefeated Albany State. The Blazers can claim at least a share of the conference title with a win Nov. 6 at arch rival West Georgia.

VSU Bazemore-Hyd Attendance: 2,71		lium, Va	aldosta	• Oct		
Southern Arkansa	is 7	7	0	14		28
Valdosta State	17	21	0	7		45
	Damian (David			l run		
1st 7:17 VSU				un (Wil	l Rhod	ly kick)
1st 6:33 VSU						
1st 2:56 VSU						
2nd 14:22 SAU -	Keundr	ic Louci	ous 35	vd pass	from	
Melancon (Korff kie						
2nd 10:34 VSU — (Rhody kick)		dams 25	5 yd pas	s from V	Walker	
2nd 5:14 VSU	Vincent	Brown	12 yd n	ın (Rho	dy kieł	<)
	Brown (					
	Melance					
	Melance					
4th 3:56 VSU	Rod Da (Rhody	lton 5 ye				

SAU	VSU
19	22
39-174	36-234
237	239
24-12-1	34-26-1
63-411	70-473
0-0	0-0
1-3	2-32
7-157	4-70
1-0	1-0
4-39.0	3-34.7
3-2	2-1
3-22	9-86
26:42	33:18
0-0	1-5
	<b>19</b> <b>39-174</b> <b>237</b> 24-12-1 <b>63-411</b> 0-0 13 7-157 1-0 4-39.0 3-2 3-22 26:42

RUSHING: SAU — Damian Melancon 21-121; Torrence Jones 7-34. VSU — Tyran Robinson 14-89;

Fabian Walker 7-68; Vincent Brown 8-34..

PASSING: SAU - Damian Melancon 12-23-1-237.

VSU — Fabian Walker 26-34-1-239.

**RECEIVING:** SAU — Torrance Hoye 3-54; Johnny Fields 3-44; Keundric Loucious 2-80. VSU — Tyran Robinson 6-69;

Bama Adams 5-70; Zach Parker 3-23.

INTERCEPTIONS: SAU — Chad Carner 1-0.

VSU - Donnie Daniels 1-0.



### Robinson, Black Swarm Lead Blazers Past West Georgia; VSU Claims GSC Championship

Senior running back **Tyran Robinson** shredded West Georgia's defense for 136 rushing and 91 receiving yards, scoring three touchdowns to lead Valdosta State (9-1, 9-0) to a convincing 35-12 win over the Braves Saturday (Nov. 6) in Carrollton. The win, coupled with Arkansas Tech's 38-31 loss at Central Arkansas, gave the Blazers sole possession of the Gulf South Conference championship, their fourth title in the last five years.

The victory also sends VSU into the Division II national playoffs for the fifth straight season. The Blazers, ranked second in the Southeast region, will have a first round by before hosting the winner of a first round game between Carson-Newman and Fayetteville State at 1 o'clock Saturday (Nov. 20) at Bazemore-Hyder Stadium.

Against West Georgia, Robinson scored on Valdosta State's first two possessions, first turning a flat pass from **Fabian Walker** into a 53-yard score then breaking a run up the middle for 75 yards and another TD. The Braves hung around most of the first half, getting a field goal after Robinson's first touchdown and a touchdown after his second to get within 14-9. But the Blazers took control of the game late in the opening stanza, driving 66 yards in 10 plays and scoring on a 19-yard screen pass from Walker to **Vincent Brown** with 2:13 left in the half to take a 21-9 lead into intermission.

VSU stretched the lead to 28-9 on its first possession of the second half, converting defensive end **Tim Thompson's** fumble recovery into an eight-play, 40-yard drive. Robinson again got the points on a 3-yard run. West Georgia got another field goal late in the third period before the Blazers completed the scoring with a methodical fourth quarter drive of 86 yards in seven plays. Brown finished the march with a 2-yard run.

Valdosta State's Black Swarm defense turned in a solid performance, holding the Braves' potent ground game over 100 yards below their season average. West Georgia managed only 93 rushing yards and was held to 283 total yards as the Swarm picked up a season high five sacks. Meanwhile, the Blazers rolled up 506 balanced yards of offense, 260 rushing and 246 passing as Walker completed 25 of 30. Time of possession also favored VSU, which owned the ball more than seven minutes longer than West Georgia.

The Blazers have reeled off nine straight wins since a season opening loss at Albany State. The perfect conference record marks the third time VSU has run the league table. The win also pushed head coach **Chris Hatcher's** five-year GSC record to an amazing 43-2.



VSU	35, West Georg	gia 12	
Grisham Stadi	um, Carrollton	• Nov. 6, 200	04
Attendance: 4,101	Wind Calm	54 degrees	Clear

Valdosta State	14	7	7	7	-	35
West Georgia	3	6	3	0	-	12
1st 13:52 VSU —			on 53 yd j Rhody kie		m Fabia	m
1st 8:47 UWG -			30 yd fie			
1st 7:40 VSU			d run (R		ck)	
2nd 7:47 UWG -						
blocked)						
2nd 2:13 VSU -		nt Brown r (Rhod	n 19 yd p y kick)	ass fron	n Fabiar	1
3rd 8:37 VSU	Robins	son 3 vd	run (Rh	ody kieł	<)	
3rd 4:26 UWG -			ield goal		S	
4th 5:05 VSU —			n (Rhod			
				Vett		WC

	VSU	UWG
FIRST DOWNS	24	16
RUSHES-YARDS (NET)	35-260	33-93
PASSING YDS (NET)	246	190
Passes Att-Comp-Int	30-25-1	28-15-0
TOTAL OFFENSE PLAYS-YARDS	65-506	61-283
Fumble Returns-Yards	0-0	0-0
Punt Returns-Yards	2-24	1-12
Kickoff Returns-Yards	4-90	6-105
Interception Returns-Yards	0-0	1-25
Punts (Number-Avg)	4-28.3	6-42.3
Fumbles-Lost.	2-0	2-1
Penalties-Yards	7-79	5-60
Possession Time	33:40	26:20
Sacks By: Number-Yards	5-32	1-11

RUSHING: VSU — Tyran Robinson 12-136; Fabian Walker 8-62; Vincent Brown 8-57. UWGWest Georgia-Michael Alexis 24-134.

PASSING: VSU — Fabian Walker 25-30-1-246. UWG — Lucas McMichen 15-28-0-190.

**RECEIVING:** VSU — Tyran Robinson 8-91; Raymond Thomas 5-44; Tyler Aurandt 3-17; Travis Taylor 2-34; Vincent Brown 2-23. UWG — Jesse Marinko 5-62; J. Holbrook 2-33; Hayes Mercure 2-24; Johnny Williams 2-22.

INTERCEPTIONS: UWG — Kevin Johnson 1-25.

### VSU On Fire From Start To Finish In 38-12 Rout Of Garson-Newman In Playoffs' 2nd Round

What was expected to be a nail-biter turned into a laugher as Valdosta State jumped on Carson-Newman early and rolled to a convincing 38-12 victory over the Eagles in the second round of the Division II playoffs Saturday (Nov. 20) at Bazemore-Hyder Stadium.

The third-ranked Blazers (10-1) built a 17-0 halftime lead, taking advantage of three Carson-Newman turnovers, then shook off a long Eagle punt return that trimmed the lead to 17-6 midway the third quarter by scoring three unanswered touchdowns to put the game away. VSU scored on the second play of the game when **Tyran Robinson** turned a short pass from **Fabian Walker** into a 65-yard touchdown. The Blazers



made it 10-0 late in the opening quarter, converting the second Eagle fumble into a 48-yard field goal by **Will Rhody**. The lead was stretched to 17-0 when Walker hit **Bama Adams** from 11 yards out on the second play of the second quarter.

Carson-Newman, which lost three fumbles and had a pass intercepted to short circuit scoring opportunities, missed a 34yard field goal midway the second period but cut the lead to 17-6 when Donte Bolden returned a punt 86 yards for a touchdown with 8:21 left in the third quarter. After blocking the extra point, the Blazers took 7:13 to drive 78 yards in 13 plays, scoring on Walker's 6-yard run for a 24-6 cushion with 54 seconds left in the third period. VSU took over the game in the fourth quarter with two 7-play drives, one for 63 yards and the other for 75. Both took 4:09, and **Vincent Brown** scored both TDs on runs of 11 and 50 yards.

The Eagles, ranked second int he nation in total offense, scored their only offensive touchdown with 51 seconds remaining on J.J. Chatmon's 16-yard run which ended a 14-play, 83-yard drive against Black Swarm reserves.

Valdosta State, winning its 10th straight game, finished with 422 yards of total offense while the Swarm was holding Carson-Newman to 364, more than 140 yards below its average. Brown led the Blazer ground game with 110 yards on eight carries. Walker completed 21 of 30 passes for 215 yards and two scores. Eagle quarterback Shane Kelley struggled, completing only 7 of 21 for 121 yards and throwing an interception deep in VSU territory which **Terrence Bell** returned 55 yards. VSU did not turn the ball over and improved its turnover margin to +15.

The Blazers advance to Saturday's (Nov. 27) quarterfinal round and a rematch at second-ranked and undefeated Albany State, a 42-24 winner over Arkansas Tech. The Golden Rams handed VSU its only loss, 24-22, in the Blazers' season opener.

#### VSU 38, Carson-Newman 12 Bazemore-Hyder Stadium, Valdosta • Nov. 19, 2004 Attendance: 3,001 Wind NW at 7 77 degrees Overcast

Carson-Newman	0	0	6	6	_	12
Valdosta State	10	7	7	14	-	38
1st 13:58 VSU —			m 65 yd j Rhody kie		n Fabia	m
1st 3:48 VSU			ield goal			
2nd 14:10 VSU —	Bama		11 yď pas	s from V	Walker	
3rd 8:21 C-N —	Deon	te Bolde	n 86 yd j tt kick ble		urn	
3rd :54 VSU			un (Rhod			
4th 10:04 VSU			n 11 yd r		dy kick	)
4th 5:16 VSU -			un (Rho			
4th .51 C N			16l		del bla	(Leslo

4th :51 C-N — J.J. Chatmon 16 yd run (Mott kick blocked)

	C-N	VSU
FIRST DOWNS	19	21
RUSHES-YARDS (NET)	40-243	36-207
PASSING YDS (NET)	121	215
Passes Att-Comp-Int	21-7-1	30-21-0
TOTAL OFFENSE PLAYS-YARDS	61-364	66-422
Fumble Returns-Yards	0-0	0-0
Punt Returns-Yards	2-97	1-8
Kickoff Returns-Yards	4-70	2-25

Interception Returns-Yards	0-0	1-55
Punts (Number-Avg)	3-34.0	3-42.3
Fumbles-Lost	3-3	0-0
Penalties-Yards	3-15	2-30
Possession Time	25:44	34:16
Sacks By: Number-Yards	1-12	0-0

RUSHING: C-N — Rayvon Howard 15-88; Shane Kelley 12-69; J.J. Chatmon 11-51; Kiel Angry 2-35. VSU — Vincent Brown 8-110; Tyran Robinson 11-55; Fabian Walker 11-25. PASSING: C-N — Shane Kelley 7-21-1-121. VSU — Fabian Walker 21-30-0-215.

**RECEIVING:** C-N — Mikkail Jenkins 3-59; Leonard Weaver 3-45.VSU — Tyran Robinson 6-76; Raymond Thomas 3-50; Bama Adams 3-24; Clay Callaway 3-10; Zach Parker 2-26; Vincent Brown 2-15.

INTERCEPTIONS: VSU — Terrence Bell 1-55.

### Amazing Second Half Rally Swamps Albany State, 38-24, Sends Blazers To Semifinals

Oh my!

Valdosta State spotted Albany State a 24-0 halftime lead before totally dominating the game after intermission, scoring 38 unanswered points to advance to the semifinals of the national playoffs Saturday (Nov. 27) at Albany Municipal Stadium.

The first half was all Albany State as the Golden Rams rolled up 270 yards of offense while holding the Blazers to 106 yards and forcing a pair of fumbles. The second half was all Valdosta State as the Blazers put up 258 yards of offense while holding the Golden Rams to 76 yards and forcing two turnovers.

The Black Swarm, pushed around in the opening stanza by an Albany State offense that clicked on all cylinders, immediately set the tone in the second half, forcing a quick punt which put the Blazers in business at the Golden Ram 48. Five plays later **Tyran Robinson** swept the right side from 22 yards out to put VSU on the board. The Swarm struck again on ASU's next possession, forcing a safety on a pass out of the end zone which did not cross the line of scrimmage, cutting the deficit to 24-9. The Blazers started their next drive at the Golden Rams' 46, and eight plays later Robinson burst up the middle from 10 yards out to trim ASU's lead to 24-16.

After stopping a short Albany State drive at midfield, VSU began what culminated in a game-tying drive from its own 6. It took 13 plays and ended with a 1-yard run by **Vincent Brown**. The tying points came on a **Fabian Walker** to **Zach Parker** pass.

The Swarm again forced a three and out for Albany State, and after **Bama Adams'** 13-yard punt return, the Blazers began the game-winning drive from their 40. It took eight plays and ended when Walker hit Brown on a beautiful 26-yard strike at the flag. The score came with 3:24 remaining, but the Swarm had not finished its second half work. Forced to try and convert a fourth and four, ASU completed a short pass which the receiver fumbled when hit by **Terrence Bell. Sam Reynolds** scooped up the fumble at the Golden Ram 32 and raced into the end zone for an insurance score with only 1:36 left in the game.

Robinson and Brown led VSU's ground attack with 87 and 66 yards respectively, and Walker was 16-20 for 203 yards. Robinson was again his favorite target, catching 6 balls for 76 yards. The Blazer special teams were also outstanding. **Michael Green** consistently pinned Albany State deep with booming



kickoffs, Travis Tidwell averaged 39 yards on four punts, Adams had the important punt return and Brown returned four kickoffs 92 yards.

The win was the first playoff victory on the road in five tries for the Blazers and improved VSU's overall playoff record to 8-6. VSU returns home for the semifinals, hosting Northeast Region champion West Chester, which won at East Stroudsburg 48-38 to advance to its first semifinal game. West Chester's nickname? Ironically, they're the Golden Rams.

VSU 38, Albany State 24 Albany Municipal Coliseum, Albany • Nov. 27, 2004 Attendance: 10,227 Wind NW at 8 64 degrees Rainy 0 0 Valdosta State 16 22 38 **Albany State** 14 10 24

0

0

and a set of the set of the set	
1st 9:29 ASU —	Edward Harper 15 yd pass from Uyl Joyner
	(Adrian Arango kick blocked)
1st 4:15 ASU	Antonio Ivey 38 yd pass from Joyner
	(Romeo Montez pass from Joyner)
2nd 6:42 ASU	Antonio Atkins 3 yd run (Arango kick)
2nd :00 ASU	Arango 20 yd field goal
3rd 12:02 VSU	Tyran Robinson 22 yd run (Will Rhody kick)
3rd 10:29 VSU -	Safety
3rd 6:16 VSU -	Robinson 10 yd run (Rhody kick)
4th 9:19 VSU -	Vincent Brown 1 yd run
	(Zach Parker pass from Walker)
4th 3:24 VSU -	Brown 26 yd pass from Walker (Rhody kick)
4th 1:41 VSU —	Sam Reynolds 32 yd fumble recovery (Rhody kick)

	VSU	ASU
FIRST DOWNS	18	15
<b>RUSHES-YARDS (NET)</b>	42-161	40-181
PASSING YDS (NET)	203	165
Passes Att-Comp-Int	20-16-0	21-13-2
TOTAL OFFENSE PLAYS-YARDS	62-364	61-346
Fumble Returns-Yards	1-32	0-0
Punt Returns-Yards	1-13	2-23
Kickoff Returns-Yards	5-102	3-112
Interception Returns-Yards	2-0	0-0
Punts (Number-Avg)	4-39.0	4-42.0
Fumbles-Lost	2-2	1-1
Penalties-Yards	3-35	9-118
Possession Time	34:55	25:05
Sacks By: Number-Yards	0-0	3-15

RUSHING: VSU — Tyran Robinson 16-87; Vincent Brown 13-66. ASU — Antonio Atkins 14-74; Vaeontra Hughes 8-43; Uyl Joyner 13-38; Antwaun Andrews 5-26.

PASSING: VSU — Fabian Walker 16-20-0-203.

ASU — Uyl Joyner 13-21-2-165.

RECEIVING: VSU - Tyran Robinson 6-76; Vincent Brown 3-47; Travis Taylor 2-22. ASU - Dontre Williams 5-34; Edward Harper 3-32; Antonio Ivey 2-53..

INTERCEPTIONS: VSU — Derrick Hill 1-0; Scott Foss 1-0.

### Blazers Burn West Chester Early And Often, Advance to National **Championship Game**

Valdosta State (12-1) built a 31-7 halftime lead, answered a pair of third quarter West Chester touchdowns with two fourth quarter scores and posted a 45-21 victory over the Golden Rams in the semifinals of the Division II playoffs Saturday (Dec. 4) at Bazemore-Hyder Stadium.

The third-ranked Blazers, winning for the 12th straight week, scored on five of six first half possessions behind the pinpoint passing of Fabian Walker (17-20, 158 yards, 2 TDs) and the running of Vincent Brown (12 carries, 74 yards, 2 TDs). Brown ended a 10-play, 80-yard drive with an 8-yard run to give VSU a 7-0 lead with 4:47 left in the opening period. A 49-yard interception return by Scott Foss to the West Chester 15 set up Walker's 10-yard pass to Bama Adams for a 14-0 lead.

The Golden Rams (11-4) answered with a 5-play, 77-yard drive, scoring on a 10-yard pass from Bob Findora (13-25-3, 249 yards) to Cory DeForrest on the first play of the second quarter. The rest of the half was all Blazers. Senior Will Rhody kicked a 36-yard field goal, Brown capped a 75-yard drive with an 8-yard run and Walker hit Travis Taylor from 18 yards out to end a 64yard march. That score came 15 seconds before halftime.

West Chester rallied in the third quarter with drives of 80 and 74 yards to pull within 31-21. Findora hit DeForrest on a 7yarder for the first score and found Brandon Simmons (5 catches, 106 yards) from 24 yards out for the second. But the Blazers quickly regained control. Tyran Robinson returned the kickoff to the Golden Ram 44 after the second West Chester touchdown, and the Blazers took four plays to extend the lead with Walker sprinting 19 yards for the points. Another interception, this one by Sam Reynolds, put VSU in business at the Golden Ram 14, and Robinson scored on a 3-yard run five plays later.

Walker finished 24-28 for 212 yards, Brown had 120 yards on 16 carries and Robinson added 97 on 19 trips. Osagie Osunde led West Chester with 62 yards. The Blazers sacked Findora four times and held the Golden Rams to 67 yards rushing. Time of possession also heavily favored VSU, which controlled the ball more than 40 minutes.

The Blazers advance to the national title game for the second time in the last three years and will face top-ranked Pittsburg State, a 31-19 winner over North Dakota in the other semifinal. Kickoff from Braly Municipal Stadium in Florence, AL Saturday (Dec. 11) is 4 p.m. ET. ESPN will carry the championship game live.

### VSU 45, West Chester 21 Bazemore-Hyder Stadium, Valdosta • Dec. 4, 2004 Attendance: 4,483 Wind NE at 5 62 degrees Partly Cloudy

West Chester Valdosta State	0 14	7 17	14 0	0 14	Ξ	21 45
1st 4:47 VSU —	Vince	ent Brow	n 8 yd ru	ın (Will	Rhody	kick)
1st 1:41 VSU —	Bama	a Adams er (Rhod	10 yd pa			
2nd 14:54 WCU —	Cory	DeForre ora (Cod	est 10 yd		om Bob	)



2nd 9:03 VSU	Rhody 36 yd field goal
2nd 2:02 VSU	Brown 8 yd run ( Rhody kick)
2nd :15 VSU —	Travis Taylor 18 yd pass from Walker (Rhody kick)
3rd 12:11 WCU —	DeForrest 7 yd pass from Findora (Collins kick)
3rd 1:15 WCU —	Simmons 24 yd pass from Findora (Collins kick)
4th 14:02 VSU	Walker 19 yd run (Rhody kick)
4th 5:59 VSU —	Tyran Robinson 3 yd run (Rhody kick)

	WCU	VSU
FIRST DOWNS	16	26
RUSHES-YARDS (NET)	25-67	46-264
PASSING YDS (NET)	249	212
Passes Att-Comp-Int	25-13-3	28-24-0
TOTAL OFFENSE PLAYS-YARDS	50-316	74-476
Fumble Returns-Yards	0-0	0-0
Punt Returns-Yards	0-0	1-6
Kickoff Returns-Yards	6-112	4-96
Interception Returns-Yards	0-0	3-60
Punts (Number-Avg)	4-46.5	4-31.8
Fumbles-Lost	1-1	0-0
Penalties-Yards	19:40	40:20
Sacks By: Number-Yards	1-11	4-22

RUSHING: WCU — Osagie Osunde 11-62; Brent Steinmetz 6-18. VSU — Vincent Brown 16-115; Tyran Robinson 19.94. Fabian Walker 7, 28

Robinson 19-94; Fabian Walker 7-28.

PASSING: WCU — Bob Findora 13-25-3-249. VSU — Fabian Walker 24-28-0-212.

**RECEIVING:** WCU — Brandon Simmons 5-106; Cory DeForrest 4-76; Osagie Osunde 3-59. VSU — Bama Adams 5-40; Vincent Brown 4-19; Darrel Stephens 3-31; Tyran Robinson 3-21; Rod Dalton 2-35.

INTERCEPTIONS: VSU — Sam Reynolds 1-11; Michael Flood 1-0; Scott Foss 1-49.

### Blazers Win! Blazers Win! VSU Whips Pittsburg State 36-31 To Claim National Championship

Valdosta State turned to its opportunistic defense and ball control offense to dig out of a 14-0 first quarter hole and went on to post a thrilling 36-31 victory over undefeated and topranked Pittsburg State for the Division II national championship Saturday (Dec. 11) at cold and windy Braly Municipal Stadium in Florence, AL.

The resilient Blazers, as they have done for 13 straight weeks after a season-opening loss, found a way to get the job done, this time against a formidable offensive foe which was averaging more than 600 offensive yards a game. The game began as if it would be business as usual for the Gorillas. An interception on the second play resulted in a 32-yard touchdown return for a quick 7-0 Pitt State lead. On their first offensive possession, the Gorillas covered 63 yards in 9 plays to build a 14-0 cushion with 7:37 left in the opening frame.


But the momentum shifted later in the quarter. VSU senior

cornerback **Terrence Bell** picked off a pass at the Blazer 48 and returned it 33 yards to the PSU 19, setting up a 4-play drive which ended with a 1-yard pass from senior **Fabian Walker** to freshman **Zach Parker**, cutting the lead to 14-7. The Gorillas drove again but had to settle for a field goal midway the second quarter, and Valdosta State immediately answered with a 9-play, 69-yard drive. Walker got the points on a 4-yard run to trim the lead to 17-14.

The Black Swarm again came up big two minutes later when junior end **Tim Thompson** sacked PSU quarterback Neal Philpot, forcing and recovering a fumble at the VSU 45 with 47 ticks left on the first half clock. Walker methodically directed his troops to the Gorilla 7, and senior **Will Rhody** banged home a 27-yard field goal to knot the game at 17 at intermission.

The Blazers took their first lead early in the third period when Pitt State punter (and backup quarterback) Andy Majors couldn't handle a low snap and was forced to take a safety. The lead was extended to 26-17 when VSU drove 72 yards in 7 plays on its next possession, scoring on senior running back **Tyran Robinson's** 23-yard scamper with 8:14 left in the third.

With Majors at quarterback, the Gorillas drove 80 yards in 11 plays to pull within two at 26-24, but the Blazers again took charge, driving 65 yards in 8 plays and scoring on a beautiful throw and catch from Walker to sophomore **Raymond Thomas** from 7 yards out to regain the 9-point advantage. The Black Swarm came up big again on PSU's next possession when senior nose guard **Terel Toomer** forced a fumble which junior free safety **Scott Foss** recovered at the Gorilla 31. The drive stalled





at the 11, and Rhody kicked his 22nd field goal (out of 23) of the season, a 28-yarder which extended the lead to 36-24 with 10:49 remaining.

The Gorillas wouldn't quit, driving 73 yards in 8 plays and scoring on Philpot's 1-yard plunge to trim the margin to 5 points with half a quarter left in the game. The Blazers then began their most important non-scoring drive of the season, taking 5:36 off the clock before punting. The biggest play of the 9-play drive was a fake punt on fourth and five from the PSU 44 which senior linebacker **Fred Dunn** turned into a 6-yard run for a first down. Three plays and almost two minutes later, sophomore **Travis Tidwell** killed a punt at the Gorilla 14 with 1:51 remaining.

Toomer sacked Majors for a 10-yard loss before a 25-yard completion to the Gorilla 29. Two plays netted a yard before Bell sealed the victory with his second interception, which he returned 32 yards to the PSU 19. Only 38 seconds remained, and after Walker took a knee the celebration began.

For this game, the final statistics indeed tell the story. The Black Swarm, as it has done all season, time and again came up with the big play. Two interceptions, two fumble recoveries and three sacks (PSU quarterbacks had been sacked only two times all season). The Blazers outgained the Gorillas on the ground 201-163 (PSU came in averaging 368 rushing yards a game) and held a two-minute edge in time of possession. Walker shook off the early interception (a tipped pass), completing 19 of 27 (to 10 different receivers) for 165 yards and the two TDs. The running tandem of Robinson and junior **Vincent Brown** combined for 140 yards rushing, and the Swarm held PSU tailback Germaine Race, who had rushed for more than 2100 yards, to only 39 yards. (Race missed the second quarter after being on the receiving end of a crushing block by junior defensive tackle **Calvin English** on Bell's first interception return.)

The national championship, the university's first since 1979 (baseball), came in game number 262, ending the 23rd season of football at Valdosta State. It also ends the fifth season for head coach **Chris Hatcher**, who has compiled an amazing 59-7 record over that span at his alma mater where he was an all-America quarterback from 1991-94. The mark includes four Gulf South Conference championships and another trip to the national title game (second in 2002). He has taken the Blazers to the playoffs every season, and the overall post-season record improved to 10-6 (Hatcher is 8-4).

#### VSU 36, Pittsburg State 31

Braly Municipal Stadium, Florence, AL • Dec. 11, 2004 Attendance: 8,604 Wind NW at 15 44 degrees Cloudy

Valdosta State	0	17	9	10		36
Pittsburg State	14	3	7	7		31
1st 14:04 PSU —	Jimmie	Taylor 3	32 vd int	erceptio	n retu	m
		n Allema				
1st 7:37 PSU				yd pass	from N	leal
and second second second		t (Allema				
2nd 14:12 VSU -				rom Fab	oian Wa	alker
	(Will F	thody kic	k)			



2nd 7:54 PSU	Alleman 30 yd field goal
2nd 2:45 VSU	Walker 4 yd run (Rhody kick)
2nd :03 VSU	Rhody 27 yd field goal
3rd 13:19 VSU	Safety
3rd 8:14 VSU	Tyran Robinson 23 yd run (Rhody kick)
3rd 2:58 PSU	Joe Taylor 1 yd run (Alleman kick)
4th 14:15 VSU —	Raymond Thomas 7 yd pass from Walker (Rhody kick)
4th 10:49 VSU	Rhody 28 yd field goal
4th 7:27 PSU	Philpot 1 yd run (Alleman kick)

	VSU	PSU
FIRST DOWNS	21	22
RUSHES-YARDS (NET)	37-201	40-163
PASSING YDS (NET)	165	208
Passes Att-Comp-Int .	27-19-1	25-16-2
TOTAL OFFENSE PLAYS-YARDS	64-366	65-371
Fumble Returns-Yards	0-0	0-0
Punt Returns-Yards	2-23	0-0
Kickoff Returns-Yards	6-119	5-76
Interception Returns-Yards	2-65	1-32
Punts (Number-Avg).	4-33.5	2-33.0
Fumbles-Lost	3-1	4-2
Penalties-Yards	3-43	5-37
Possession Time	31:09	28:51
Sacks By: Number-Yards	3-20	0-0

RUSHING: VSU —Vincent Brown 13-72; Tyran Robinson 11-68; Fabian Walker 11-55.PSU — Neal Philpot 20-117; Germaine Race 8-39.

**PASSING:** VSU — Fabian Walker 19-27-1-165. PSU — Andy Majors 11-14-1-148; Neal Philpot 5-11-1-60.

RECEIVING: VSU — Rod Dalton 4-48; Tyran Robinson 4-22; Tyler Aurandt 2-18; Bama Adams 2-17; Zach Parker 2-12. PSU — Tim Austin 8-119; J. Carpenter 4-38; Mike Ward 2-31.

INTERCEPTIONS: VSU — Terrence Bell 2-65.

PSU — Jimmie Taylor 1-32.

## **2004 Final Statistics**

## **2004 FINAL STATISTICS**

Record: 13-1, Home: 6-0, Away: 7-1, GSC: 9-0

### RESULTS/ATTENDANCE

HLUUL!	e/ ATTLAUAAUL	
21	Albany State 3	(10,473)
22	at Albany State 24	(11,855)
40	at Ouachita Baptist 19*	(3,687)
32	Harding 19*	(5,386)
22	at Central Arkansas 12*	(7,117)
51	Delta State 48*	(3,204)
27	at Henderson State 18*	(2,912)
34	West Alabama 17*	(6,843)
24	at North Alabama 20*	(3,577)
45	Southern Arkansas 28*	(2,711)
35	at West Georgia 12*	(4,101)
38	Carson-Newman 12#	(3,001)
38	at Albany State 24#	(10, 227)
45	West Chester 21#	(4,483)
36	vs. Pittsburg State 31# (Florence, AL)	(8,604)
* Gulf	South Conference games # D-II Playoffs	

#### TEAM STATISTICS

ILAM SIAIISIIGS	VSU	Орр
First Downs	284	251
Rushing	156	111
Passing	118	114
Penalty	10	26
Rushing Attempts	516	512
Yards Gained	3016	2595
Yards Lost	310	390
Net Yards	2706	2205
Yards Per Rush	5.2	4.3
Avg. Per Game	193.3	157.5
Passing Attempts	420	366
Completions	302	187
Interceptions	8	22
Net Yards	3119	2563
Yds Per Attempt	7.4	7.0
Yds Per Completion	10.3	13.7
Avg. Per Game	222.8	183.1
Total Plays	936	878
Plays Per Game	66.9	62.7
Net Yards	5825	4768
Yds Per Play	6.2	5.4
Avg. Per Game	416.1	340.6
Punts/Yards	64-2358	60-2232
Avg. Per Punt	36.8	37.2
Punts Per Game	4.6	4.3
Punt Returns/Yards	22-243	27-324
Avg. Per Return	11.0	12.0
Returns Per Game	1.6	1.9
Kickoff Returns/Yards	58-1124	73-1491
Avg. Per Return	19.4	20.4
Returns Per Game	4.1	5.2
Int. Returns/Yards	22-258	8-109
Avg. Per Return	11.7	13.6
Returns Per Game	1.6	0.6
Fumbles/Lost	19-8	29-16
Penalties/Yards	97-989	76-634
Yds Per Penalty	10.2	8.3
Yds Per Game	70.6	45.3
Touchdowns	59	38
Rushing	32	23
Passing	23	13
Other	4	2
Extra Points	58	29
Kicks	55	25
Run/Pass	3	4
Field Goals	22-24	14-22
Safeties	4	1
Total Points	489	305
Avg. Per Game	34.9	21.8
SCORE BY QUARTERS		
1	2 3 4 OT	TP

	1	2	3	4	OT	TP
Valdosta State	112	142	65	170	0	489
Opponents	65	85	89	66	0	305
Third Down Conversi	ons	VSU'	73-18	0, .40	6; Op	p 68-179, .380
Fourth Down Conver-	sions	VSU	13-16	.813	Opp	12-20, .600


RUSHING	G	At	t Gair	h Los	s Net	Avg.	TD
Tyran Robinson	14	21	3 130	-			12
Vincent Brown	14	12				6.6	12
Fabian Walker	14	11	7 591	188	8 403	3.4	5
William Milton	14	2	3 76	5	71	3.1	2
Bama Adams	12	2	46	0	6	23.0	0
Latray Walker	11	7	30	0	30	4.3	0
Sean Calhoun	14	5	27	0	27	5.4	0
Tyler Pruitt	1	1	19	0	9	19.0	0
lay Callaway	14	3	28	11	17	5.7	1
Fred Dunn	14	1	6	0	6	6.0	0
Scott Palmer	14	3	6	0	6	2.0	0
Tyler Aurandt	14	1	0	4	-4	-0.6	0
TEAM	14	11	1 0	38	-38	-3.8	0
TOTALS	14	51	6 301	6 310	2706	5.2	32
OPPONENTS	14	51		5 390	2205	4.3	23
PASSING							
			Comp	Int	Pet.		TDs
Fabian Walker		417	299		.717	3062	23
Sean Calhoun		2	2		1.000	5	0
Clay Callaway		1	1		1.000	52	0
TOTALS		420	302	8	.719	3119	23
OPPONENTS		366	187	22	.511	2563	13
RECEIVING						-	-
m p. L.	-	G	No.	Yds	AvgPC	CPG	TDs
Tyran Robinson		14	67	672	10.0	48.0	5
Zach Parker		14	34	297	8.7	22.8	2
Raymond Thomas		13	31	353	11.4	27.2	2
Bama Adams		12	31	325	10.5	27.1	4
Vincent Brown		14	25	301	12.0	21.5	2
Travis Taylor		12	24	296	12.3	24.7	2
Rod Dalton		12	22	221	10.0	18.4	2
Clay Callaway		13	20	150	7.5	11.5	1
Tyler Aurandt		10	19	208	10.9	20.8	.0
Jeffery Felton		4	10	171	17.1	42.8	2
William Milton		13	10	59	5.9	4.5	1
Darrell Stephens		6	7	61	8.7	10.2	0
Tommy Parker		2	1	5	5.0	2.5	0
Pat Wolfe		1	1	0	0.0	0.0	0
TOTALS		14	302	3119	10.3	222.8	
OPPONENTS		14	187	563	13.7	183.1	13
PUNTING							
an	_	No.		Avg.	Inside 2	1.1.1.1	Long
Travis Tidwell		58	2243	38.7		1	54
Kenn Barnett		3	115	38.3		2	51
TEAM		3	0	0.0	0	0	0
TOTALS		64	2358	36.8		3	54
OPPONENTS		60	2232	37.2	15	0	56
PUNT RETURNS							
roar acronad			No.	Yds	Avg.	TDs	Long
Barna Adams			13	174	13.4	1	43
Raymond Thomas			9	69	7.7	0	13
TOTALS			22	243	11.0	1	43
OPPONENTS			27	324	12.0	1	86
KICKOFF RETURNS							
NURULI NCIUNNO			No.	Yds	Avg.	TDs	Long
Vincent Brown			34	774		1	97
			16	217		0	40
Tyran Robinson			2	21	10.5		11
Contraction of the second states of the second stat			2	52			41
William Milton							15
William Milton Raymond Thomas			2	27	13.3		
William Milton Raymond Thomas Bama Adams			2				
William Milton Raymond Thomas Bama Adams Jarius Rumph				1	1.0	0	1
William Milton Raymond Thomas Barna Adams Jarius Rumph Latray Walaker			1	1	1.0 0.0	0 0	1
William Milton Raymond Thomas Bama Adams Jarius Rumph			1 1	1	1.0 0.0 0.0	0 0 0	1 0 32 97



INTERCEPTION RETUR	200		No	). Yds	As	g.	TDs	Long
Sam Reynolds				5 1	0	2	0	11
Spencer Fortson			1	4 18	4	5	0	11
Terrence Bell			1	3 120	40	0.	0	55
Donnie Daniels			1			.7	0	19
Scott Foss				3 64			0	49
Michael Flood				2 0		0.0	0	0
Derrick Hill			1			0.0	0	0
Alphonso Hopkins				26		10	1	26
TOTALS			25				1	55
Opponents			5	8 109	13	1.6	1	34
SCORING			DAT	0 DT	DFF	EC	e	TD
in the second	1	Ds	PAT		DEF	FG	5	TP
Will Rhody		0	55	0	0	22	0	121
Tyran Robinson		17	0	0	0	0	0	102
Vincent Brown		15	0	1	0	0	0	-92
Bama Adams		5	0	1	0	0	0	35
Fabian Walker		5	0	0	0	0	0	- 3(
William Milton		3	0	0	0	0	0	18
Zach Parker		2	0	1	0	0	0	14
Clay Callaway		2	0	0	0	0	0	15
		2						
Jeffery Felton			0	0	0	0	0	E
Rod Dalton		2	0	0	0	0		E
Raymond Thomas		2	0	0	0	0	0	12
Travis Taylor		2	0	0	0	0		15
Team		0	0	0	0	0	3	(
Alphonso Hopkins		1	0	0	0	0		
		1	0	0	0	0		1
Sam Reynolds								
Fabian Whylly		0	0	0	0	0		
TOTALS		59	55	3	0	22		489
Opponents	-	38	25	4	0	14	1	305
TOTAL OFFENSE	1000							
	Rushin Yards	Se	TDs	Passing Yards	TD		fotal	TD
Fabian Walker	403	1	5	3062	23	3	465	28
Tyran Robinson	1267		12	0	0		267	12
Vincent Brown	856		12	0	0		856	12
William Milton	71		2	0	0		71	2
			ĩ	52	0			1
Clay Callaway	17						69	
Barna Adams	46		0	0	0		46	0
Sean Calhoun	27		0	5	0		32	0
Latray Walker	- 30		0	0	0		30	0
Tyler Pruitt	19		0	0	0		19	0
Fred Dunn	6		0	0	0	1.	6	0
Scott Palmer	6		0	0	0		6	0
	4							
Tyler Aurandt			0	0	0		-4	0
THE OWNER AND A REAL PROPERTY OF THE OWNER AND A DESCRIPTION O			-		0.2	.5	5825	55
TOTALS	2706		32	3119	23		768	-46
			32 23	3119 2563	13	4		
Opponents	2706 2205		23	2563		4		
Opponents DEFENSE	2706 2205 UT	AT	23 Tota	2563	13 FR	h	t Bu	p Sa
TOTALS Opponents DEFENSE Spencer Fortson Scott Ever	2706 2205 UT 45	36	23 Tota 81	2563 Loss 4.5	13 FR 1	h 4	t Bu	1
Opponents DEFENSE Spencer Fortson Scott Foss	2706 2205 UT 45 47	36 33	23 Tota 81 80	2563 Loss 4.5 1.5	13 FR 1 2	h 4 3	t Bu	1
Opponents DEFENSE Spencer Fortson Scott Foss Tim Thompson	2706 2205 UT 45 47 29	36 33 27	23 Tota 81 80 56	2563 Loss 4.5 1.5 17.0	13 FR 1 2 4	h 4 3 0	t Bu	1 0 4
Opponents DEFENSE Spencer Fortson Scott Foss Tim Thompson Terel Toomer	2706 2205 UT 45 47 29 27	36 33 27 28	23 Tota 81 80 56 55	2563 4.5 1.5 17.0 10.0	13 FR 1 2 4 1	h 4300	t Bu	1 0 4.
Opponents DEFENSE Spencer Fortson Scott Foss Tim Thompson	2706 2205 UT 45 47 29	36 33 27	23 Tota 81 80 56	2563 Loss 4.5 1.5 17.0	13 FR 1 2 4	h 4 3 0	t Bu	1 0 4.
Opponents DEFEXSE Spencer Fortson Scott Foss Tim Thompson Terel Toomer Cody Thomas	2706 2205 UT 45 47 29 27 33	36 33 27 28 21	23 Tota 81 80 56 55 54	2563 4.5 1.5 17.0 10.0 5.5	13 FR 1 2 4 1 1	h 43000	t Bu	1 0 4. 3. 0
Opponents DEFENSE Spencer Fortson Scott Foss Tim Thompson Terel Toomer Cody Thomas Derrick Hill	2706 2205 UT 45 47 29 27 33 29	36 33 27 28 21 22	23 Tota 81 80 56 55 54 51	2563 4.5 1.5 17.0 10.0 5.5 7.0	13 FR 1 2 4 1 1 1	H 43000	t Bu 2 2 6 3 6 0 0 0 1 1 3	
Opponents DEFEXSE Spencer Fortson Scott Foss Tim Thompson Terel Toomer Cody Thomas Derrick Hill Donnie Daniels	2706 2205 UT 45 47 29 27 33 29 19	36 33 27 28 21 22 30	23 Tota 81 80 56 55 54 51 49	2563 4.5 1.5 17.0 10.0 5.5 7.0 2.5	13 FR 1 2 4 1 1 1 0	H 4300013	at Bu 4 2 3 6 0 0 0 1 1 3 3 3	
Opponents DEFEXSE Spencer Fortson Scott Foss Tim Thompson Terel Toomer Cody Thomas Derrick Hill Donnie Daniels Terrence Bell	2706 2205 UT 45 47 29 27 33 29 19 31	36 33 27 28 21 22 30 18	23 Tota 81 80 56 55 54 51 49 49	2563 4.5 1.5 17.0 10.0 5.5 7.0 2.5 2.5	13 FR 1 2 4 1 1 1 0 0	H 43000133	at Bu	1 0 4. 0 4. 0 4. 0 0 1. 0 0
Opponents DEFEXSE Spencer Fortsom Scott Foss Tim Thompson Terel Toomer Cody Thomas Derrick Hill Donnie Daniels Terrence Bell Gio Blalock	2706 2205 UT 45 47 29 27 33 29 19 31 24	36 33 27 28 21 22 30 18 23	23 Tota 81 80 56 55 54 51 49 49 49	2563 4.5 1.5 17.0 10.0 5.5 7.0 2.5 2.5 1.5	13 FR 1 2 4 1 1 1 0 0 1	In 43000001133300	at Bu	1 0 4 0 3 0 1 3 1 0 0 0 0
Opponents DEFEXSE Spencer Fortson Scott Foss Tim Thompson Terel Toomer Cody Thomas Derrick Hill Donnie Daniels Terrence Bell	2706 2205 UT 45 47 29 27 33 29 19 31	36 33 27 28 21 22 30 18	23 Tota 81 80 56 55 54 51 49 49	2563 4.5 1.5 17.0 10.0 5.5 7.0 2.5 2.5	13 FR 1 2 4 1 1 1 0 0 1 1	In 44 30 00 00 11 33 30 5	t Bu 4 2 5 6 0 0 0 1 1 3 3 3 1 0 0 5 7	
Opponents DEFEXSE Spencer Fortsom Scott Foss Tim Thompson Terel Toomer Cody Thomas Derrick Hill Donnie Daniels Terrence Bell Gio Blalock	2706 2205 UT 45 47 29 27 33 29 19 31 24	36 33 27 28 21 22 30 18 23	23 Tota 81 80 56 55 54 51 49 49 49	2563 4.5 1.5 17.0 10.0 5.5 7.0 2.5 2.5 1.5	13 FR 1 2 4 1 1 1 0 0 1	In 43000001133300	t Bu 4 2 5 6 0 0 0 1 1 3 3 3 1 0 0 5 7	
Opponents DEFEXSE Spencer Fortson Scott Foss Tim Thompson Terel Toomer Cody Thomas Derrick Hill Donnie Daniels Terrence Bell Gio Blalock Sam Reynolds William Montford	2706 2205 UT 45 47 29 27 33 29 19 31 24 31 14	36 33 27 28 21 22 30 18 23 14 28	23 Tota 81 80 56 55 54 51 49 49 47 45 42	2563 4.5 1.5 17.0 10.0 5.5 7.0 2.5 2.5 1.5 3.5	13 FR 1 2 4 1 1 1 0 0 1 1	In 44 30 00 00 11 33 30 5	at Bu 4 2 5 6 0 0 0 1 1 3 3 3 1 0 0 5 7 2	
Opponents DEFEXSE Spencer Fortson Scott Foss Tim Thompson Terel Toomer Cody Thomas Derrick Hill Donnie Daniels Terrence Bell Gio Blalock Sam Reynolds Sam Reynolds	2706 2205 45 47 29 27 33 29 19 31 24 31 14 15	36 33 27 28 21 22 30 18 23 14 23 14 23	23 Tota 81 80 56 55 54 51 49 49 47 45 42 38	2563 4.5 1.5 17.0 10.0 5.5 7.0 2.5 2.5 1.5 3.5 1.0 6.0	13 FR 1 2 4 1 1 1 1 0 0 0 1 1 0 0 0	h 430000113330055000	t Bu 2 2 3 66 0 0 0 0 1 3 3 3 3 1 0 0 0 5 7 0 2 0 0	
Opponents DEFEXSE Spencer Fortson Scott Foss Tim Thompson Terel Toomer Cody Thomas Derrick Hill Donnie Daniels Terrence Bell Gio Blalock Sam Reynolds William Montford Tracy Flounoy Michael Flood	2706 2205 45 47 29 27 33 29 19 31 24 31 14 15 24	36 33 27 28 21 22 30 18 23 14 28 23 14 28 23 12	23 Tota 81 80 56 55 54 51 49 49 49 47 45 542 38 36	2563 4.5 1.5 17.0 10.0 5.5 7.0 2.5 2.5 1.5 3.5 1.0 6.0 2.0	13 FR 1 2 4 1 1 1 1 0 0 0 1 1 1 0 0 0 1	In 43000001133300 55000022	t Bu 4 2 3 6 0 0 0 0 1 3 3 3 1 1 3 3 3 1 0 0 0 0 0 0 0 0 0 0 0 0 0 0 0	
Opponents DEFENSE Spencer Fortson Scott Foss Tim Thompson Terel Toomer Cody Thomas Derrick Hill Donnie Daniels Terrence Bell Gio Blalock Sam Reynolds William Montford Tracy Flounoy Michael Flood Maurice Leggett	2706 2205 45 47 29 27 33 29 19 31 24 31 14 15 24 24	36 33 27 28 21 22 30 18 23 14 28 23 14 28 23 12 10	23 Tota 81 80 56 55 54 51 49 49 49 47 45 42 38 36 34	2563 4.5 1.5 17.0 10.0 5.5 7.0 2.5 2.5 1.5 3.5 1.0 6.0 2.0 0	13 FR 1 2 4 1 1 1 1 0 0 1 1 1 0 0 1 0 0	In 4300001 3300500220	t Bu 4 2 3 6 0 0 0 1 1 3 3 3 1 1 0 0 0 0 2 2 2 0 0 0 0 0 0 0 0 0 0 0 0 0 0 0	
Opponents DEFEXSE Spencer Fortson Scott Foss Tim Thompson Terel Toomer Cody Thomas Derrick Hill Donnie Daniels Terrence Bell Gio Blalock Sam Reynolds William Montford Tracy Flounoy Michael Flood Maarice Leggett Calvin English	2706 2205 45 47 29 27 33 29 19 31 24 31 24 31 14 15 24 24 17	36 33 27 28 21 22 30 18 23 14 28 23 14 28 23 12 10 17	23 Tota 81 80 56 55 54 51 49 49 49 47 45 42 38 36 34 34 34	2563 4.5 1.5 17.0 2.5 2.5 1.5 3.5 1.0 6.0 2.0 0 8.5	13 FR 1 2 4 4 1 1 1 1 0 0 1 1 0 0 1 1 0 0 1	In 4300001330050002000	t Bu	1 1 0 4 0 4 0 3 0 4 0 3 0 3 1 1 0 0 0 0 0 0 0 0 0 0 0 0 0 0
Opponents DEFENSE Spencer Fortson Scott Foss Tim Thompson Terel Toomer Cody Thomas Derrick Hill Donnie Daniels Terrence Bell Gio Blalock Sam Reynolds William Montford Tracy Flounoy Michael Flood Maurice Leggett	2706 2205 45 47 29 27 33 29 19 31 24 31 14 15 24 24	36 33 27 28 21 22 30 18 23 14 28 23 14 28 23 12 10	23 Tota 81 80 55 55 45 149 49 47 45 42 38 36 34 34 34 32	2563 4.5 1.5 17.0 10.0 5.5 7.0 2.5 2.5 1.5 3.5 1.0 6.0 2.0 8.5 3.0	13 FR 1 2 4 4 1 1 1 0 0 1 1 0 0 1 1 0 0 1 1 1		t Bu	$\begin{array}{c} & 1 \\ & 0 \\$
Opponents DEFEXSE Spencer Fortson Scott Foss Tim Thompson Terel Toomer Cody Thomas Derrick Hill Donnie Daniels Terrence Bell Gio Blalock Sam Reynolds William Montford Tracy Flounoy Michael Flood Maurice Leggett Calvin English Fred Dunn	2706 2205 45 47 29 27 33 29 19 31 24 31 24 31 14 15 24 24 17	36 33 27 28 21 22 30 18 23 14 28 23 14 28 23 12 10 17	23 Tota 81 80 56 55 54 51 49 49 49 47 45 42 38 36 34 34 34	2563 4.5 1.5 17.0 2.5 2.5 1.5 3.5 1.0 6.0 2.0 0 8.5	13 FR 1 2 4 4 1 1 1 0 0 0 1 1 0 0 1 0 0 1	In 4300001330050002000	t Bu	$\begin{array}{c} & 1 \\ & 0 \\$
Opponents DEFEXSE Spencer Fortson Scott Foss Tim Thompson Terel Toomer Cody Thomas Derrick Hill Donnie Daniels Terrence Bell Gio Blalock Sam Reynolds William Montford Tracy Flounoy Michael Flood Maunice Leggett Calvin English Fred Dunn Alphonso Hopkins	2706 2205 UT 45 47 29 27 33 29 19 31 24 31 14 15 24 24 24 17 19 14	36 33 27 28 21 22 30 18 23 14 28 23 14 28 23 12 10 17 13 11	23 Tota 81 80 55 55 49 49 47 45 42 38 36 34 34 32 25	2563 4.5 1.5 1.5 1.5 1.5 7.0 2.5 2.5 1.5 3.5 1.0 6.0 2.0 0 8.5 3.0 0 0	13 FR 1 2 4 1 1 1 1 0 0 0 1 1 0 0 1 1 0 0 1 1 0 0	In 430000 133300 5000 20000 20000 20000 20000 20000	t Bu 4 2 3 6 6 0 0 0 0 0 0 1 1 3 3 3 3 1 1 3 3 3 1 1 3 3 3 3	$\begin{array}{cccccccccccccccccccccccccccccccccccc$
Opponents DEFEXSE Spencer Fortson Scott Foss Tim Thompson Terel Toomer Cody Thomas Derrick Hill Donnie Daniels Terrence Bell Gio Blalock Sam Reynolds William Montford Tracy Flounoy Michael Flood Maurice Leggett Calvin English Fred Dunn Alphonso Hopkins Dedrick Morrison	2706 2205 45 47 29 27 33 29 27 31 24 31 24 31 15 24 24 17 19 19 14 4 4	36 33 27 28 21 22 30 18 23 14 28 23 14 28 23 12 10 17 13 11 17	23 Total 81 80 56 55 54 51 49 49 49 47 45 24 88 66 34 34 32 25 21	2563 4.5 1.5 17.0 10.0 2.5 5.5 1.5 3.5 1.5 1.5 3.5 1.0 0.0 0 0 8.5 3.0 0 0 1.0	13 FR 1 2 4 1 1 1 1 0 0 0 1 1 1 0 0 0 1 1 1 0 0 0 0	In 430000 133300 5000 2000 0000 1000	t Bu 4 2 3 6 6 0 0 0 0 0 0 0 1 1 3 3 3 3 1 1 1 3 3 3 3	$\begin{array}{cccccccccccccccccccccccccccccccccccc$
Opponents DEFEXSE Spencer Fortson Scott Foss Tim Thompson Terel Toomer Cody Thomas Derrick Hill Donnie Daniels Terrence Bell Gio Blalock Sam Reynolds William Montford Tracy Floumoy Michael Flood Maurice Leggett Calvin English Fred Duan Alphonso Hopkins Dedrick Morrison Calvin Roberts	2706 2205 45 47 29 27 33 29 19 31 24 25 33 31 14 15 24 24 24 17 19 14 4 11	36 33 27 28 21 22 30 18 23 23 14 28 23 14 28 23 14 28 23 14 28 23 14 28 23 14 28 23 14 28 23 14 28 21 28 20 18 23 19 28 20 28 20 28 20 28 20 28 20 28 20 28 20 28 20 29 20 20 20 20 20 20 20 20 20 20 20 20 20	23 Tota 81 80 56 55 54 49 49 49 49 47 45 54 42 38 6 34 34 34 34 32 52 21 20	2563 4.5 15 17.0 10.0 5.5 7.0 2.5 5.5 2.5 1.5 3.5 1.0 6.0 0 8.5 3.0 0 0 8.5 3.0 0 0 0 8.5 3.0 0 0 0 0 8.5 1.0 0 0 0 0 0 0 0 0 0 0 0 0 0 0 0 0 0 0	13 FR 1 2 4 1 1 1 0 0 0 1 1 0 0 1 0 1 0 0 1 0 0 0 0 0 0 0	In 4 3 0 0 0 1 3 3 0 0 0 1 3 3 0 0 0 0 1 3 3 0 0 0 0	t Bu 2 2 3 6 0 0 0 1 1 3 3 3 3 1 0 0 0 2 2 2 0 0 0 0 0 2 2 2 0 0 0 0	(1)
Opponents DEFEXSE Spencer Fortson Scott Foss Tim Thompson Terel Toomer Cody Thomas Derrick Hill Donnie Daniels Terrence Bell Gio Blalock Sam Reynolds William Montford Tracy Flounoy Michael Flood Maurice Leggett Calvin English Fred Dunn Alphonso Hopkins Dedrick Mortiso	2706 2205 45 47 29 27 33 29 19 31 24 27 33 31 14 15 24 17 19 14 4 4 11 12	36 33 27 28 21 22 30 18 23 14 28 23 14 28 23 14 28 23 12 10 17 13 11 17 9 6	23 Total 81 80 56 55 54 49 949 45 42 38 36 34 34 32 52 21 20 18	2563 4.5 1.5 17.0 10.0 5.5 5.7.0 2.5 5.5 3.5 1.0 6.0 2.0 0 8.5 3.0 0 0 0 0 0 0 0 0 0 0 0 0 0 0 0	13 FR 1 2 4 4 1 1 1 0 0 0 1 1 0 0 1 1 0 0 1 1 0 0 0 1 0		t Bu 2 2 3 6 0 0 0 1 1 3 3 3 1 0 0 0 0 1 1 3 3 3 3 1 0 0 0 0 0 1 1 3 3 3 3 1 0 0 0 0 0 0 0 0 0 0 0 0 0 0 0	$\begin{array}{cccccccccccccccccccccccccccccccccccc$
Opponents DEFEXSE Spencer Fortson Scott Foss Tim Thompson Terel Toomer Cody Thomas Derrick Hill Donnie Daniels Terrence Bell Gio Blalock Sam Reynolds William Montford Tracy Floumoy Michael Flood Maurice Leggett Calvin English Fred Duan Alphonso Hopkins Dedrick Morrison Calvin Roberts	2706 2205 45 47 29 27 33 29 19 31 24 27 31 14 15 24 24 24 24 17 19 14 4 11 28	36 33 27 28 21 22 30 18 23 23 14 28 23 14 28 23 14 28 23 14 28 23 14 28 23 14 28 23 14 28 23 14 28 21 28 20 18 23 19 28 20 28 20 28 20 28 20 28 20 28 20 28 20 28 20 29 20 20 20 20 20 20 20 20 20 20 20 20 20	23 Tota 81 80 56 55 54 49 49 49 49 47 45 54 42 38 6 34 34 34 34 32 52 21 20	2563 4.5 1.5 1.5 1.5 2.5 2.5 2.5 1.5 3.5 1.0 0.0 0 8.5 3.0 0 0 0 0 0 0 0 0 0 0 0 0 0	13 FR 1 2 4 1 1 1 1 0 0 0 1 1 1 0 0 0 1 1 1 0 0 0 0		t Bu	$\begin{array}{cccccccccccccccccccccccccccccccccccc$
Opponents DEFEXSE Spencer Fortson Scott Foss Tim Thompson Terel Toomer Cody Thomas Derrick Hill Donnie Daniels Terrence Bell Gio Blalock Sam Reynolds William Montford Tracy Flounoy Michael Flood Maurice Leggett Calvin English Fred Dunn Alphonso Hopkins Dedrick Mortiso	2706 2205 45 47 29 27 33 29 19 31 24 27 33 31 14 15 24 17 19 14 4 4 11 12	36 33 27 28 21 22 30 18 23 14 28 23 14 28 23 14 28 23 12 10 17 13 11 17 9 6	23 Total 81 80 56 55 54 49 949 45 42 38 36 34 34 32 52 21 20 18	2563 4.5 1.5 17.0 10.0 5.5 5.7.0 2.5 5.5 3.5 1.0 6.0 2.0 0 8.5 3.0 0 0 0 0 0 0 0 0 0 0 0 0 0 0 0	13 FR 1 2 4 4 1 1 1 0 0 0 1 1 0 0 1 1 0 0 1 1 0 0 0 1 0		t Bu	$\begin{array}{cccccccccccccccccccccccccccccccccccc$
Opponents DEFEXSE Spencer Fortson Scott Foss Tim Thompson Terel Toomer Cody Thomas Derrick Hill Donnie Daniels Terrence Bell Gio Blalock Sam Reynolds William Montford Tracy Flounoy Michael Flood Maurice Leggett Calvin English Fred Dunn Alphonso Hopkins Dedrick Morrison Calvin Roberts Shawn Harris Scott Palmer Kevin Adkins	2706 2205 45 47 29 27 33 29 27 31 24 47 31 24 24 24 11 15 24 24 24 17 19 19 14 4 5 7	$\begin{array}{c} 36\\ 33\\ 27\\ 28\\ 21\\ 22\\ 30\\ 18\\ 23\\ 14\\ 28\\ 23\\ 12\\ 10\\ 17\\ 13\\ 11\\ 17\\ 9\\ 6\\ 6\\ 6\end{array}$	23 Tota 81 80 56 55 54 9 9 9 9 49 47 45 54 23 86 36 34 34 32 25 211 20 8 14 13	2563 4.5 1.5 1.5 1.5 2.5 2.5 1.5 3.5 3.0 0 0 0 8.5 3.0 0 0 0 0 0 0 0 0 0 0 0 0 0 0 0 0 0 0	13 FR 1 2 4 1 1 1 0 0 0 1 1 1 0 0 0 1 1 1 0 0 0 0 0		t Bu	$\begin{array}{cccccccccccccccccccccccccccccccccccc$
Opponents DEFEXSE Spencer Fortson Scott Foss Tim Thompson Terel Toomer Cody Thomas Derrick Hill Donnie Daniels Terrence Bell Gio Blalock Sam Reynolds William Montford Tracy Flounoy Michael Flood Maurice Leggett Calvin English Fred Dunn Alphonso Hopkins Dedrick Mortison Dedrick Mortison Calvin Koberts Shawn Harris Scott Palmer Kevin Adkins Fabian Whylly	2706 2205 45 47 29 27 33 29 19 31 24 23 33 24 24 15 24 24 17 19 14 4 11 12 8 7 9	$\begin{array}{c} 36\\ 33\\ 27\\ 28\\ 21\\ 22\\ 30\\ 18\\ 23\\ 14\\ 28\\ 23\\ 12\\ 10\\ 17\\ 13\\ 11\\ 17\\ 9\\ 6\\ 6\\ 6\\ 4\end{array}$	23 Total 81 80 56 55 54 80 56 55 54 9 9 9 9 9 49 47 45 54 23 86 36 34 34 32 25 21 20 0 18 1 32 13 25 54 13 13 25 54 13 14 14 15 15 15 15 15 15 15 15 15 15 15 15 15	2563 4.5 1.5 1.5 1.5 1.5 1.5 1.5 1.5 1	13 FR 1 2 2 4 4 1 1 1 1 0 0 0 1 1 1 0 0 0 1 1 1 0 0 0 0		t         But           4         2           3         6           0         0           1         3           3         3           3         3           3         3           3         3           0         0           0         0           0         0           0         0           0         0           0         0           0         0           0         0           0         0           0         0	$\begin{array}{c} & 1 \\ & 0 \\$
Opponents DEFEXSE Spencer Fortson Scott Foss Tim Thompson Terel Toomer Cody Thomas Derrick Hill Donnie Daniels Terrence Bell Gio Blalock Sam Reynolds William Montford Tracy Flounoy Michael Flood Maurice Leggett Calvin English Fred Dunn Alphonso Hopkins Dedrick Morrisos Dedrick Morrisos Scott Palmer Kevin Adkins Fabian Whylby Latray Walker	2706 2205 45 47 29 27 33 29 19 31 24 47 29 27 33 31 14 15 24 17 19 14 4 11 12 8 7 9 3	$\begin{array}{c} 36\\ 33\\ 27\\ 28\\ 21\\ 22\\ 30\\ 18\\ 23\\ 14\\ 28\\ 23\\ 12\\ 10\\ 17\\ 13\\ 11\\ 17\\ 9\\ 6\\ 6\\ 6\\ 4\\ 9\end{array}$	23 Tota 81 80 56 55 54 51 49 49 49 47 54 23 83 66 34 43 25 21 20 18 14 13 31 22	2563 4.5 1.5 1.5 1.5 1.5 1.5 2.5 1.5 3.5 3.5 3.0 0 0 0 0 0 0 0 0 0 0 0 0 0	13 FR 1 2 2 4 4 1 1 1 1 0 0 0 1 1 1 0 0 0 1 1 1 0 0 0 0		t         But           4         2           5         6           0         0           1         3           3         3           1         0           0         0           0         0           0         0           0         0           0         0           0         0           0         0           0         0           0         0           0         0           0         0           0         0	$\begin{array}{c} & 1 \\ & 0 \\$
Opponents DEFF#SE Spencer Fortson Scott Foss Tim Thompson Terel Toomer Cody Thomas Derrick Hill Donnie Daniels Terrence Bell Gio Blalock Sam Reynolds Williaam Montford Tracy Flounoy Michael Flood Maurice Leggett Calvin English Fred Dunn Alphonso Hopkins Dedrick Morrison Calvin Roberts Shawn Harris Scott Palmer Kevin Adkins Fabian Whylly Latray Walber William Milton	2706 2205 45 47 29 27 33 29 19 31 24 47 29 27 33 31 14 15 24 411 17 19 14 44 11 28 7 9 3 4	$\begin{array}{c} 36\\ 33\\ 27\\ 28\\ 21\\ 22\\ 30\\ 18\\ 23\\ 14\\ 28\\ 23\\ 12\\ 10\\ 17\\ 13\\ 11\\ 17\\ 9\\ 6\\ 6\\ 6\\ 4\\ 9\\ 6\end{array}$	23 Total 81 80 55 54 49 94 47 45 24 23 86 55 54 45 24 25 21 20 20 20 20 20 20 20 20 20 20	2563 4.5 1.5 1.5 1.5 2.5 2.5 1.5 3.5 1.0 6.0 0 0 0 0 0 0 0 0 0 0 0 0 0	13 FR 1 2 4 1 1 1 0 0 0 1 1 1 0 0 0 1 1 1 0 0 0 0		t         But           4         2           5         6           0         0           1         3           3         1           0         0           5         7           0         0           0         0           0         0           0         2           0         0           0         0           0         0           0         0           0         0           0         0           0         0           0         0	$\begin{array}{cccccccccccccccccccccccccccccccccccc$
Opponents DEFFKSE Spencer Fortson Scott Foss Tim Thompson Terel Toomer Cody Thomas Derrick Hill Donnie Daniels Terrence Bell Gio Blalock Sam Reynolds William Montford Tracy Flounoy Michael Flood Maurice Leggett Calvin English Fred Dunn Alphonso Hopkins Dedrick Morrison Calvin Roberts Shawn Harris Scott Palmer Kevin Adkins Fabiau William Milton James Hutley	2706 2205 45 47 29 27 33 29 19 31 24 47 29 27 33 31 24 24 24 24 11 12 8 7 9 3 3 4 2	$\begin{array}{c} 366\\ 333\\ 27\\ 28\\ 21\\ 22\\ 30\\ 18\\ 23\\ 14\\ 28\\ 23\\ 12\\ 10\\ 17\\ 13\\ 11\\ 17\\ 9\\ 6\\ 6\\ 6\\ 4\\ 9\\ 6\\ 5\end{array}$	23 Total 81 80 55 54 51 49 94 97 45 24 28 36 34 34 32 25 21 20 08 18 13 12 13 14 14 14 14 15 15 15 14 14 14 15 15 15 15 15 15 15 15 15 15	2563 4.5 1.5 1.7.0 10.0 5.5 2.5 1.5 3.5 1.0 2.0 0 0 8.5 3.0 0 0 0 0 0 0 0 0 0 0 0 0 0	13 FR 1 2 4 1 1 1 1 0 0 0 1 1 0 0 0 0 0 0 0 0 0 0		at         Bu           i         2           i         6           i         3           i         3           i         3           i         3           i         3           i         3           i         1           i         3           i         1           i         3           i         1           i         3           i         1	$\begin{array}{cccccccccccccccccccccccccccccccccccc$
Opponents DEFFKSE Spencer Fortson Scott Foss Tim Thompson Terel Toomer Cody Thomas Derrick Hill Donnie Daniels Terrence Bell Gio Blalock Sam Reynolds William Montford Tracy Flounoy Michael Flood Maurice Leggett Calvin English Fred Dunn Alphonso Hopkins Dedrick Morrison Calvin Roberts Shawn Harris Scott Palmer Kevin Adkins Fabiau William Milton James Hutley	2706 2205 45 47 29 27 33 29 19 31 24 47 29 27 33 31 14 15 24 411 17 19 14 44 11 28 7 9 3 4	$\begin{array}{c} 36\\ 33\\ 27\\ 28\\ 21\\ 22\\ 30\\ 18\\ 23\\ 14\\ 28\\ 23\\ 12\\ 10\\ 17\\ 13\\ 11\\ 17\\ 9\\ 6\\ 6\\ 6\\ 4\\ 9\\ 6\end{array}$	23 Total 81 80 55 54 49 94 47 45 24 23 86 55 54 45 24 25 21 20 20 20 20 20 20 20 20 20 20	2563 4.5 1.5 1.5 1.5 2.5 2.5 1.5 3.5 1.0 6.0 0 0 0 0 0 0 0 0 0 0 0 0 0	13 FR 1 2 4 1 1 1 0 0 0 1 1 1 0 0 0 1 1 1 0 0 0 0		at         Bu           i         2           i         6           i         3           i         3           i         3           i         3           i         3           i         3           i         1           i         3           i         1           i         3           i         1           i         3           i         1	$\begin{array}{cccccccccccccccccccccccccccccccccccc$
Opponents DEFF#SE Spencer Fortson Scott Foss Tim Thompson Terel Toomer Cody Thomas Derrick Hill Donnie Daniels Terrence Bell Gio Blalock Sam Reynolds Williaam Montford Tracy Flounoy Michael Flood Maurice Leggett Calvin English Fred Dunn Alphonso Hopkins Dedrick Morrison Calvin Roberts Shawn Harris Scott Palmer Kevin Adkins Fabian Whylly Latray Walber William Milton	2706 2205 45 47 29 27 33 29 19 31 24 47 29 27 33 31 24 24 24 24 11 12 8 7 9 3 3 4 2	$\begin{array}{c} 366\\ 333\\ 27\\ 28\\ 21\\ 22\\ 30\\ 18\\ 23\\ 14\\ 28\\ 23\\ 12\\ 10\\ 17\\ 13\\ 11\\ 17\\ 9\\ 6\\ 6\\ 6\\ 4\\ 9\\ 6\\ 5\end{array}$	23 Total 81 80 55 54 51 49 94 97 45 24 28 36 34 34 32 25 21 20 08 18 13 12 13 14 14 14 14 15 15 15 14 14 14 15 15 15 15 15 15 15 15 15 15	2563 4.5 1.5 1.7.0 10.0 5.5 2.5 1.5 3.5 1.0 2.0 0 0 8.5 3.0 0 0 0 0 0 0 0 0 0 0 0 0 0	13 FR 1 2 4 1 1 1 1 0 0 0 1 1 0 0 0 0 0 0 0 0 0 0		at         Bu           i         2           i         6           i         3           i         3           i         3           i         3           i         3           i         3           i         1           i         3           i         1           i         3           i         1           i         3           i         1	$\begin{array}{cccccccccccccccccccccccccccccccccccc$

56 · VALDOSTA STATE FOOTBALL 2005

# THE RECORDS




## **VSU General Records & Information**

**MIKE GAVAN** 

37-22-2



JIM GOODMAN 15-17-1



MIKE KELLY 15-16\*

JIM BERRYMAN

5-6

MARK NELSON 0-2

YEAR	RECORD	COACH	CAPTAINS
1982		Jim Goodman	James Owens, QB; David Gilyard, LB
			Mark Catano, OT; Cliff Fouty, LB
1984			Lenny Parker, LB; Elson Bolar, DT
			Jimmy Francis, FS; Jay Walls, DT
			Jessie Tuggle, LB; R.D. Swain, OG;
1000			Dallis Smith, CB; Dennis Smith, CB
1987	6.4.0	Mike Cavan	Jimmy Brookins, LB; Scott Mowry, LB;
1001			Bryan Banks, OT; John Norris, OT
1988	6.3.1	Mike Cavan	Jimmy Brookins, LB; Scott Mowry, LB;
1000			Eric Clark, FB
1989	5.5.0	Mike Cavan	Randy Fisher, WR; Maurice Jordan, DT
			Tye Cottle, QB; Deon Searcy, FS
			Will O'Steen, C; Chris Dupree, SS
			Chris Hatcher, QB; Calvin Walker, WR;
1992		na Munime	Antonio Edwards, DE; Chris Dupree, SS
1002	820	Hel Marmon	Chris Hatcher, QB; Calvin Walker, WR;
1995		nai Mumme	
1004	11.0.0	HIM	Andre Hampton, DE; Tony Hill, SS
1994		Hal Mumme	Chris Hatcher, QB; Dominique Ross, FB;
1007	650	H-I Marries	Andre Hampton, DE; Tony Hill, SS
1995		Hal Mumme	Lance Funderburk, QB; Drew McPhail, OT;
1000	10.0.0	** 1 **	Ryan Branch, LB; James Hubbard, NG
1990	10-3-0	Hal Mumme	Lance Funderburk, QB; Drew McPhail, OT;
			James Lockhart, LB; Jarmal Stevens, FS
1997		Mike Kelly	Vontrell Mitchell, RB; Kris Gingrow, C;
			Wayne DeVane, P; Terry Turner, NG;
			Antonio Speed, LB; Brad Trout, SS
1998		Mike Kelly	
			Jesse Sutton, LB; Antonio Speed, LB;
			James Lightfoot, K
1999	4-7-0	Mike Kelly*	Greg Cooper, FB; Tully Payne, C;
			Antonio Speed, LB; Michael Williams, LB
2000	10-2-0	Chris Hatcher .	Dusty Bonner, QB; Tully Payne, C;
			Reggie Cockerm, LB; Ced Dickerson, FS
2001	12-1-0	Chris Hatcher	Dusty Bonner, QB; Tully Payne, C; Reggie
			Cockerm, LB; Ced Dickerson, FS; C.J. Lofton,
			TE
2002 .	14-1-0	Chris Hatcher	Reggie Mosley, WR; Tabious Carter,
		LB; Ced Dicker	rson, FS; C.J. Lofton, TE
2003	10-2-0	Chris Hatcher	Buster Faulkner, QB; Lee Tarpley, FB;
			Tyrone Jordan, WR; Wesley Brown, FS;
			Marlin Adams, LB
2004	13-1-0	Chris Hatcher	Fabian Walker, QB; Torrey Howard, OL;
			Leighton Cooley, OL; Tim Thompson, DL;
			Tyran Robinson, RB
			and the second sec

\*Mark Nelson was interim coach for final two games, both losses; Arkansas-Monticello later forfeited its 35-31 win. (Record remains 4-7 per NCAA rules)



Year

2004

2003

2002

2001

2000

1999

1998

1997

1995

1993

1992

1991

1990

1989

1988 1987

1986

1985

1984

1983

1982

1 9

1996 .....

1994 .....

Home Games

..6

6

9

8

.5

.6

.5

.5

HAL MUMME 40-17-1



59-7

	24,602
	32.762
5	
5	
5	
6	
	25.468
6	

**Total Attendance** 

.25,628.

40,466.

48,826

50,382

.37,569.

27,126

23,741

## **Top 5 Home Crowds**

.36,800.

Attendance	Opponent and Score	Date
1. 11,473	Albany State (VSU, 41-6)	Aug. 25, 2001
2. 10,948	Albany State (VSU, 14-7)	Nov. 19, 1994
3. 10,473	Albany State (VSU, 21-3)	Aug. 30, 2003
4. 10,199	Albany State (VSU, 18-6)	Aug. 28, 1999
5. 10,100	Fort Valley State (FVSC, 17-3)	Sept. 14, 1985

### Valdosta State Versus All Opponents

Opponent	W	L	Т
Albany State	10	1	0
American International	1	0	0
Arkansas-Monticello	5	1	0
Arkansas Tech		1	0
Bishop	6 1	0	0
Carson-Newman	2	3	0
Catawba	1	~ 1	0
Central Arkansas	2 1 8 3 3	2	0
Central Florida	3	5	0
Clark Atlanta	3	0	0
Delta State	11	12	1
East Tennessee State	0	1	0
Florida Atlantic	1	0	0
Fort Valley State	12	3	0
Gardner-Webb		0	0
Georgia Southern	2 1	6	1
Grand Valley State	Ô	1	0
Harding	0 3 7 3 3 1	Ô	0
Henderson State	7	Ő	Ő
Jacksonville State	3	8	0
Kentucky State	3	8 0	ŏ
Knoxville	1	Ő	0
Lees-McRae	î	0	0
Mississippi College	5	8	ĩ
Mount Senario	1	0	Ô
New Haven	1	0	0
North Alabama	10	13	1
North Dakota State	0	10	0
Ouachita Baptist	5	Ô	0
Dittohung State	1	0	0
Pittsburg State Savannah State	1 5 1	0	0
Savannan State St. Ambrose	0	0	0
		2	0
Southern Arkansas	6 1	3	
Tarleton State	1	3	0
Texas A&M Kingsville	0	0 1	0
Texas-El Paso	4	1	0
Troy State	4	7	0
Truman State	1	0	0
UT Martin	6	1	0
West Alabama	22	1	0
West Chester	1	0	0
West Georgia	15	7	0
TOTALS	171	87	4



Avg. Attendance

4271

6744

5425

6298

7514

4521

4748

4978

7036

4920

7402

5927

4016

4680

5083

4571 .4100

.5400

.5000

.6183

.5094

4750

7360





**All-Americans** 

1982	Mark Catano, offensive tackle
1984	Lenny Parker, linebacker;
	Chris Dupree (HM),
	Keith Moore, kicker
1986	Jessie Tuggle, linebacker
1988	Robert Morris, defensive line
	Jimmy Brookins, linebacker (2nd)
	Mikeal Lovejoy, safety (2nd)
	Randy Fisher, flanker (HM)
1989	Randy Fisher, flanker
1990	Deon Searcy, free safety
	Jack McTyre, kicker
1991	Antonio Édwards, defensive end®
1993	Chris Hatcher, quarterback
	York Kurinsky, offensive tackle
1994	Chris Hatcher, quarterback
1996	Lance Funderburk, quarterback
1997	Richard Freeman, defensive end
1998	Antonio Speed, linebacker (HM)
2000	Dusty Bonner, quarterback,
	C.J. Lofton, tightend
2001	Dusty Bonner, quarterback; C.J. Lofton,
	tight end; Reggie Mosley, wide receiver; Tully Payne,
	center; Jason King, offensive tackle
2002	Aaron Jenkins, runningback; C.J. Lofton, tight end;
	Reggie Mosley, wide receiver;
	Dewayne Smith, nose guard
2004	Will Rhody, kicker; Torrey Howard, offensive
	line; Tim Thompson, defensive line; Spencer
	Fortson, defensive back; Tyran Robinson,
	· · · · · · · · · · · · · · · · · · ·

nson, runningback; Fabian Walker, quarterback °defensive lineman of the year



Three-time All America C.J. Lofton

## **Superlatives**

## **All-Gulf South Conference Players**

	mi can ovat
1982	Carl Armstrong, WR
	Mark Catano, OT (2nd)
	Cliff Fouty, LB (2nd)
	Jimmy Francis, CB (2nd)
1082	James Owens, QB (2nd)
1983	Lenny Parker, LB Mark Catano, OT
	Cliff Fouty, LB (2nd)
	Dallis Smith, CB (2nd
1984	Lenny Parker, LB
	Dallis Smith, CB (2nd)
	Jessie Tuggle, DE (2nd
	Timmy Massey, SS (2nd)
1007	Chuck Dunmon, OG (2nd)
1985	Jessie Tuggle, LB
	Dallis Smith, CB
	Terry Mallory, P Freddie Thomas, LB (2nd)
	Jimmy Francis, FS (2nd)
	Mark Dace, QB (2nd)
	R.D. Swain, OG (2nd
	Darrien Teals, WR (2nd)
1986	Jessie Tuggle, LB*
	Dallis Smith, CB
	Randy Fisher, WR#
	Terry Mallory, P
	R.D. Swain, OG (2nd)
	James Gibson, DT (2nd) Keith Reddings, DE (2nd)
1987	Randy Fisher, WR
1001	Jimmy Brookins, LB (2nd)
1988	Randy Fisher, WR
	Jimmy Brookins, LB
	Buddy Phillips, OT
	Robert Morris, DT (2nd)
1989	Randy Fisher, WR
	Keith Jones, TE
	Robert Morris, DE Romen Allen BB (2nd)
	Ramon Allen, RB (2nd) Shaun Utley, LB (2nd)
	Randy Williams, C (2nd)
1990	Antonio Edwards, DE
	Jack McTyre, K
	Dexter Holiday, WR (2nd)
1991	Antonio Edwards, DE
	Chris Dupree, SS
	Don Kelly, K
	Will O'Steen, C Marcus Walker, DL (2nd
	Dexter Holiday, WR (2nd)
	Scott Long, TE (2nd)
1992	Antonio Edwards, DE*
	Chris Dupree, SS
	Calvin Walker, WR
	York Kurinsky, OT
	Chris Hatcher, QB (2nd)
	Matt Moore, OG (2nd)
	Andre Hampton, DE (2nd) Frasmus Harvey, LB (2nd)
1993	Erasmus Harvey, LB (2nd) Chris Hatcher, QB
0000000	Calvin Walker, WR
	York Kurinsky, OL
	Andre Hampton, DE
	Erasmus Harvey, LB
	Tony Hill, SS
1994	Stanley Flanders, RS (2nd)
1994	Chris Hatcher, QB+ Dominique Ross, FB
	Robert Williams, WR
	Stanley Flanders, WR
	Matt Moore, OG
	Andre Hampton, DE
	Marcus Johnson, FS
	Erasmus Harvey, LB (2nd)
	Shay Williams, DE (2nd
1005	Edward Mitchell, LB (2nd)
1995	Tanese Letuli, OG Sean Pender, WR
	Lance Funderburk, QB (2nd)
	Ryan Branch, LB (2nd)
	Drew McPhail, OT (2nd)
	Wayne DeVane, P (2nd)
1996	Lance Funderburk, QB+
	Rodney Brown, WR

	Sean Pender, WR
	Felise Muai, OL
	Drew McPhail, OL
	Artie Ulmer, DL
1997	James Lockhart, LB Mike Bowman, WR
1001	Richard Freeman, DE
	Jesse Sutton, LB
	Vontrell Mitchell, RB (2nd)
	David Fox, DE (2nd)
	Arto Vartanian, DT (2nd)
	Brad Trout, SS (2nd)
	James Lightfoot, K (2nd)
1000	Eric Doggett, RS (2nd)
1998	Arto Vartanian, DT
	Antonio Speed, LB*
	Jesse Sutton, LB Dennis Fryzel, WR (2nd)
	Vaughn Clark, CB (2nd)
1999	Antonio Speed, LB*
	Michael Williams, LB
	Vaughn Clark, CB
	Jason King, OT (2nd)
	Travis Francis, RB (2nd)
	Bo Barzilauskas, DT (2nd)
	Willie Caldwell, NG (2nd)
2000	Eric Doggett, RS (2nd)
2000	Dusty Bonner, QB+
	C.J. Lofton, TE Tully Payne, C (2nd)
	Mike Fowler, LB (2nd)
	Reggie Cockerm, LB (2nd)
	Ced Dickerson, FS (2nd)
	Derrick Hill, DE (2nd)
2001	Dusty Bonner, QB+
	Reggie Mosley, WR, ST
	C. J. Lofton, TE
	Aaron Jenkins, RB
	Bill Epps, OG Jason King, OT
	Reggie Cockerm, LB
	Mike Fowler, LB
	Ced Dickerson, Rover
	Shaunta Dismuke, ST
	Keith Gosse, OG (2nd)
	Anthony Poole, DT (2nd)
	Reggie Rhodes, DT (2nd)
2002	Derek Braxton, CB (2nd)
2002	Aaron Jenkins, RB+ Buster Faulkner, QB,
	Reggie Mosley, WR,
	C.J. Lofton, TE,
	Torrey Howard, OG,
	Chance Hutto, OT
	Dewayne Smith, NG,
	Tabious Carter, LB
	Ced Dickerson, DB,
	Reggie Rhodes, DT(2nd)
	Marlin Adams, LB (2nd),
2003	Jason Cost, LB (2nd) Torrey Howard, OG
2003	Tim Thompson, DE
	Jason Cost, LB
	Andre Zellner, WR (2nd)
	Derrick Hill, DE (2nd)
	Dee Williford, LB (2nd)
	Wesley Brown, FS (2nd)
	Elliott Burkes, CB (2nd)
2004	Tyran Robinson, RB
	Torrey Howard, OL
	Tim Thompson, DE Spencer Fortson, DB
	Will Rhody, K
	Derrick Hill, DE (2nd)
	Terel Toomer, DL (2nd)
	Leighton Cooley, OL (2nd)
	Will Shelton, OL (2nd)
	Sam Reynolds, DB (2nd)
	Travis Tidwell, P (2nd)

## Valdosta State Year-by-Year

Ver



VSU	1982 (5-5-1)	Opp
13	Mississippi College	
	Troy State	
27	Georgia Southern	
13	Central Florida	
0	Delta State	
11	Jacksonville State	
36	Albany State	
	North Alabama	
48	Kentucky State	
	West Alabama	
29	Georgia Southern	
230	0	298
Coach:	Jim Goodman	
	ecord: 2-4 (6th)	

### 1983 (5-6-0)

CALCERTON CONTRACTOR
10
233

#### 1984 (5-6-0)

Opp
0
10
181

### 1985 (5-6-0)

VSU		Opp
3Fort Valley State		
27Kentucky State .		0
31UT Martin		
10Jacksonville State	e	
3 Troy State		
5West Alabama		
49West Georgia		
19Bishop		
7Mississippi Colle	ge	
39Delta State	~	
0North Alabama.		
193		163
Coach: Jim Berryman		
GSC Record: 3-5 (6th)		

### 1986 (9-2)

VSU		Opp
17	.Fort Valley State	0
7	.Central Florida	
49	.UT Martin	
29	Jacksonville State	
10	Troy State	
17	West Alabama	
41	West Georgia	
21	.Savannah State	
21	Mississippi College	
31	.Delta State	8
24	North Alabama	
267		174
Coach: M	Aike Cavan	
GSC Re	cord: 7-1 (2nd)	

## 1987 [6-4]

VSU	130/ [0-4]	Opp
21	Fort Valley State	14
	West Alabama	
24	UT Martin	
27	Jacksonville State	10
7	Troy State	
49	West Georgia	
	Savannah State	
12	Mississippi College	
	Delta State	
16	North Alabama	
231		178
Coach:	Mike Cavan	
GSC R	ecord: 4-4 (4th)	

### 1988 (6-3-1)

VSU	Орр
14Fort Valley State	
9UT Martin	
21Jacksonville State .	
21Troy State	
20West Alabama	
17West Georgia	
48Central Florida	
21Mississippi College	e
28Delta State	
35North Alabama	
234	200
Coach: Mike Cavan	
GSC Record: 4-3-1 (4th)	

## 1989 (5-5)

VSU	Opp
10Georgia Southern	
14Central Florida	
35UT Martin	
15Jacksonville State	
20 Troy State	
17West Alabama	
34West Georgia	
3Mississippi College	
16Delta State	
24North Alabama	
188	210
Coach: Mike Cavan	
GSC Record: 5-3 (3rd)	

VSU	1990 (5-5)	Opp
10Geo	rgia Southern	
28UT	Martin	
18Jack	sonville State	
22 Troy	State	
46Wes	t Alabama	
37Wes	t Georgia	2
22East	Tennessee State	
10Miss	sissippi College	
11Delt	ta State	
10Nor	th Alabama	
214		183
Coach: Mike	Cavan	
GSC Record:	5-3 (4th)	

## 1991 (6-3-1)

VSU	Opp
0Central Florida	
7Fort Valley State	0
3Jacksonville State .	
14Troy State	
20West Alabama	
38West Georgia	
59Lees-McRae	
10Mississippi College	
34Delta State	
34North Alabama	
219	167
Coach: Mike Cavan	
GSC Record: 4-1-1 (2nd)	

### 1992 (5-4-1)

15
14
7
210

1993 (8-3)	
VSU	Орр
65Mount Senario	0
30Central Florida	
49Fort Valley State	
41Clark Atlanta	
42West Alabama	
68Tarleton State	
16	
42Mississippi College	
33Delta State	
21North Alabama	
42Henderson State	
449	197
Coach: Hal Mumme	
GSC Record: 5-2 (2nd)	



## Valdosta State Year-by-Year

#### 1994 [11-2]

VSU		Opp
36		0
31	Central Florida	14
58	Fort Valley State	
	Clark Atlanta	
63	West Alabama	0
38	New Haven	
49	West Georgia	
24	Mississippi College	7
	Delta State	
21	North Alabama	
49	Henderson State	7
	Albany State	
24	North Alabama	
527		162
Coach:	Hal Mumme	
CSC R	econd: 6-1 (2nd)	

#### GSC Record: 6-1 (2nd)

#### 1995 (6-5)

VSU		Opp
34	Gardner-Webb	
14	North Dakota State	
24	Texas-El Paso	
	Arkansas Tech	
24	Central Arkansas	
27	West Alabama	
41	St. Ambrose	0
37	Delta State	
9	North Alabama	
42	Mississippi College	
	West Georgia	
286		229
Coach:	Hal Mumme	
CSC B	ecord: 4-3 (5th)	

#### 1996 [10-3] VSU Opp .Gardner-Webb ... 42 . 16 .35 49 Truman State ..... Savannah State ..... ..7 21 43 Arkansas Tech ..... .26 North Alabama ..... .31 34 Arkansas-Monticello .... 24 52 West Alabama..... 50 .16 Southern Arkansas ... ..0 19 Delta State .... .34 28 63 Central Arkansas ... .30 21 West Georgia ..... .42 38 Albany State .. .28 19 .Carson-Newman .. .24 504 313

Coach: Hal Mumme	
GSC Record: 6-2 (1st)	

### 1997 [6-5]

VSU		Opp
26 Georgia So	withern	
7Carson-Ne	wman	
10Fort Valley	State	0
31Arkansas T	lech	
21North Alal	oama	0
58Arkansas-	Monticello	
33West Alab	ama	
7Southern	Arkansas	
23Delta Stat	e	
31Central Ar	kansas	
21West Geor	rgia	
268		222
Coach: Mike Kelly		

#### GSC Record: 5-3 (T-4th)

VSU	Opp
20Albany State	
14Fort Valley State	
12Henderson State	
17Delta State	
31Arkansas Tech	
19West Alabama	
13Southern Arkansa	s
10Central Arkansas	
50Arkansas-Montice	llo10
7North Alabama	
13West Georgia	
206	213
Coach: Mike Kelly	
GSC Record: 4-5 (5th)	

1998 [5-6]

TOT

TOTI

## 1999 (4-7)

18       Albany State       6         13       Fort Valley State       24         39       Henderson State       3         6       Delta State       9         14       Arkansas Tech       21         21       West Alabama       19         14       Southern Arkansas       28         33       Central Arkansas       20         31       Arkansas-Monticello       35         28       North Alabama       31         16       West Georgia       23         233       219       Coach: Mike Kelly*         GSC Record: 3-6 (6th)       5	VSU	Opp
13       Fort Valley State       24         39       Henderson State       3         6       Delta State       9         14       Arkansas Tech       21         21       West Alabama       19         14       Southern Arkansas       28         33       Central Arkansas       20         31       Arkansas-Monticello       35         28       North Alabama       31         16       West Georgia       23         233       219       Coach: Mike Kelly*	18Albany State	
39       Henderson State       3         6       Delta State       9         14       Arkansas Tech       21         21       West Alabama       19         14       Southern Arkansas       28         33       Central Arkansas       20         31       Arkansas-Monticello       35         28       North Alabama       31         16       West Georgia       23         233       219         Coach: Mike Kelly*       219		
14       Arkansas Tech       21         21       West Alabama       19         14       Southern Arkansas       28         33       Central Arkansas       20         31       Arkansas-Monticello       35         28       North Alabama       31         16       West Georgia       23         233       219         Coach: Mike Kelly*       219		
21       West Alabama       19         14       Southern Arkansas       28         33       Central Arkansas       20         31       Arkansas-Monticello       35         28       North Alabama       31         16       West Georgia       23         233       219         Coach: Mike Kelly*       219	6Delta State	
14       Southern Arkansas       28         33       Central Arkansas       20         31       Arkansas-Monticello       35         28       North Alabama       31         16       West Georgia       23         233       219         Coach: Mike Kelly*       219	14Arkansas Tech	
33         Central Arkansas         20           31         Arkansas-Monticello         35           28         North Alabama         31           16         West Georgia         23           233         219           Coach: Mike Kelly*         219	21West Alabama	
31         Arkansas-Monticello         35           28         North Alabama         31           16         West Georgia         23           233         219           Coach: Mike Kelly*         219	14Southern Arkansas	
28	33Central Arkansas	
16         23           233         219           Coach: Mike Kelly*         219	31Arkansas-Monticello.	
233 219 Coach: Mike Kelly*	28North Alabama	
Coach: Mike Kelly*	16West Georgia	
	233	219
	Coach: Mike Kelly*	
and a succession of a sound of the second se	GSC Record: 3-6 (6th)	

\*Mark Nelson was interim coach for final two games.

### 2000 (10-2)

VSU	Opp
42Albany State	6
46Fort Valley State	0
30Southern Arkansas	
53Central Arkansas	
56Henderson State	
35Delta State	
50Harding	
50	
45North Alabama	
49Ouachita Baptist	
45West Georgia	
12Delta State	
513	310
Coach: Chris Hatcher	
GSC Record: 8-1 (1st)	

## 2001 (12-1)

VSU ZUUI [IZ-I]	Opp
41Albany State	
42Fort Valley State	
41Southern Arkansas	
42Central Arkansas	
59Henderson State	
70Delta State	
51Harding	
56West Alabama	
54North Alabama	
56Ouachita Baptist	
31West Georgia	
40Fort Valley State	
617	188
Coach: Chris Hatcher	
GSC Record: 9-0 (1st)	

#### 2002 [14-1]

26       Albany State       0         32       Fort Valley State       6         42       Delta State       0         31       Southern Arkansas       28         51       Ouachita Baptist       10         45       Arkansas-Monticello       17         35       Central Arkansas       11         43       West Alabama       31         45       North Alabama       28         31       Arkansas Tech       24         19       West Georgia       3         24       Catawba       7         31       Carson-Newman       28         21       Texas A&M-Kingsville       12         24       Grand Valley State       31         500       236       Coach- Chris Hatcher	VSU	Opp
42       Delta State       0         31       Southern Arkansas       28         51       Ouachita Baptist       10         45       Arkansas-Monticello       17         35       Central Arkansas       11         43       West Alabama       31         45       North Alabama       28         31       Arkansas Tech       24         19       West Georgia       32         24       Catawba       7         31       Carson-Newman       28         21       Texas A&M-Kingsville       12         24       Grand Valley State       31         500       236	26Albany State	
31       Southern Arkansas       28         51       Ouachita Baptist       10         45       Arkansas-Monticello       17         35       Central Arkansas       11         43       West Alabama       31         45       North Alabama       28         31       Arkansas Tech       24         19       West Georgia       32         24       Catawba       77         31       Carson-Newman       28         21       Texas A&M-Kingsville       12         24       Grand Valley State       31         500       236	32Fort Valley State	
51       Ouachita Baptist       10         45       Arkansas-Monticello       17         35       Central Arkansas       11         43       West Alabama       31         45       North Alabama       28         31       Arkansas Tech       24         19       West Georgia       33         24       Catawba       7         31       Carson-Newman       28         21       Texas A&M-Kingsville       12         24       Grand Valley State       31         500       236	42Delta State	0
45       Arkansas-Monticello.       17         35       Central Arkansas       11         43       West Alabama       31         45       North Alabama       28         31       Arkansas Tech       24         19       West Georgia       3         24       Catawba       7         31       Carson-Newman       28         21       Texas A&M-Kingsville       12         24       Grand Valley State       31         500       236	31Southern Arkans	as
35       Central Arkansas       11         43       West Alabama       31         45       North Alabama       28         31       Arkansas Tech       24         19       West Georgia       3         24       Catawba       7         31       Carson-Newman       28         21       Texas A&M-Kingsville       12         24       Grand Valley State       31 <b>500 236</b>	51Ouachita Baptist	
43       West Alabama       31         45       North Alabama       28         31       Arkansas Tech       24         19       West Georgia       3         24       Catawba       7         31       Carson-Newman       28         21       Texas A&M-Kingsville       12         24       Grand Valley State       31         500       236	45Arkansas-Montic	ello17
45       North Alabama       28         31       Arkansas Tech       24         19       West Georgia       3         24       Catawba       7         31       Carson-Newman       28         21       Texas A&M-Kingsville       12         24       Grand Valley State       31 <b>500 236</b>	35Central Arkansas	
31       Arkansas Tech       24         19       West Georgia       3         24       Catawba       7         31       Carson-Newman       28         21       Texas A&M-Kingsville       12         24       Grand Valley State       31 <b>500 236</b>	43West Alabama	
19	45North Alabama	
24        Catawba	31Arkansas Tech	
31         28           21         Texas A&M-Kingsville         12           24         Grand Valley State         31           500         236	19West Georgia	
21         Texas A&M-Kingsville         12           24         Grand Valley State         31           500         236	24Catawba	
24Grand Valley State	31Carson-Newman	
500 236	21Texas A&M-King	gsville
000 800	24Grand Valley Sta	te
Coach- Chris Hatcher	500	236
Concil: Child Harchel	Coach: Chris Hatcher	

GSC Record: 9-0 (1st)

## 2003 [10-2]

VSU	Орр
21	Albany State
45	Florida Atlantic
28	Delta State17
41	Southern Arkansas
42	Ouachita Baptist
31	Arkansas-Monticello
26	Central Arkansas
58	West Alabama
10	North Alabama
30	Arkansas Tech0
30	West Georgia17
29	Carson-Newman
391	206
	Chris Hatcher
	LOID D

GSC Record: 8-1 (2nd)

#### 2004 (13-1)

VSU		Opp
22	Albany State	
40	Ouachita Baptist	
32	Harding	
22	Central Arkansas	
51	Delta State	
27	Henderson State	
34	West Alabama	
24	North Alabama	
45	Southern Arkansas	
35	West Georgia	
38	Carson-Newman	
38	Albany State	
45	West Chester	
36	Pittsburg State	
489		305
Coach	Choic Hatcher	

Coach: Chris Hatcher GSC Record: 9-0 (1st)



## **VSU Recordbook**

#### INDIVIDUAL GAME

#### RUSHING

Most Rushes: 35, Ramon Allen vs. UT Martin, 1990 Most Yards: 263, Vontrell Mitchell vs. Central Arkansas, 1996

Most Yards Lost: 77, James Owens vs. Jacksonville State, 1982

Best Average: 22.5, Dominique Ross vs. West Alabama, 1994

Longest Run From Scrimmage: 93, Dominique Ross vs. West Alabama, 1994

Most Touchdowns: 4, Donnie Harrell vs. West Georgia, 1985; Michael Williams vs. West Georgia, 1986; Ramon Allen vs. UT Martin, 1990; Aaron Jenkins vs. Ouachita Baptist, 2001

#### PASSING

Most Attempted: 70, Lance Funderburk vs. West Georgia, 1995

Most Completed: 45, Chris Hatcher vs. West Georgia, Mississippi College, 1993

Most Consecutive Completions: 20, Chris Hatcher vs. New Haven, 1994\*

Most Yards: 497, Dusty Bonner vs. Fort Valley State, 2001

Most Touchdowns: 7, Chris Hatcher vs. Clark Atlanta and Delta State, 1994; Dusty Bonner vs. Ouachita Baptist, 2000\*

Best Percentage: .938, Lance Funderburk vs. Tarleton State (15-16), 1993\*

Longest Reception: 90, Chris Hatcher to Calvin Walker vs. Central Florida, 1993

Most Had Intercepted: 5, Chris Hatcher vs. North Alabama, 1993

Most Without An Interception: 56, Chris Hatcher vs. Mississippi College, 1993

#### TOTAL OFFENSE

Most Plays: 74, Lance Funderburk vs. W. Georgia, 1995 Most Yards: 495, Dusty Bonner vs. Fort Valley State (-2R, 497P), 2001

#### SCORING

Most Points: 30, Aaron Jenkins vs. Ouachita Baptist, 2001

Most Touchdowns: 5, Aaron Jenkins vs. Ouachita Baptist, 2001

Most TDs Responsible For: 8, Dusty Bonner vs. Delta State (2 Rushing, 6 Passing), 2001

Most PATs Attempted: 10, Reid Bethea vs. Delta State, 2001

Most PATs Made: 10, Reid Bethea vs. Delta State, 2001 Most FGs Attempted: 5, Will Rhody vs. Central Arkansas, 2004

Most FGs Made: 5, Will Rhody vs. Central Arkansas, 2004

Longest FG: 54, Keith Moore vs. Kentucky St., 1985 Most Points Kicking: 16, Jack McTyre vs. West Alabama, 1990; Will Rhody vs. Central Arkansas, 2004

#### RECEIVING

Most Caught: 20, Sean Pender vs. Mississippi College, 1995\*

Most Yards: 232, Reggie Mosley vs. W. Georgia, 2000 Most Touchdowns: 4, Darrien Teals vs. Central Florida, 1988; Stanley Flanders vs. Fort Valley State, Delta State, 1994

#### PUNTING

Most Punts: 11, Mike McCullough vs. Central Florida, 1989

Longest Punt: 72, Andy Gibbs vs. Delta State, 1998 Best Average: (min. 4 punts) 9-49.8, Terry Mallory vs. West Alabama, 1985

#### PUNT RETURNS

Most Returns: 7, Jimmy Francis vs. West Georgia, 1984; Tony Hill vs. Fort Valley State, 1991

Most Yards: 102, Eric Doggett vs. Henderson St., 1999 Longest for Touchdown: 59, Stanley Flanders vs. Clark Atlanta, 1994

#### **KICKOFF RETURNS**

Most Returns: 5, Kelvin Sheppard vs. N. Alabama, 1982; Derrick Harris vs. Georgia Southern, 1983

Most Yards: 147, Derrick Harris vs. Georgia Southern, 1983

Longest for Touchdown: 100, Aaron Jenkins vs. West Georgia, 2000

#### DEFENSE

Most Interceptions: 3, Jimmy Francis vs. Bishop, 1985 Most Yards Returned: 65, Terrence Bell vs. Pittsburg State, 2004

Most Total Tackles: 24, Ryan Branch vs. Texas-El Paso, 1995

Most Solo Tackles: 17, Jimmy Brookins vs. Mississippi College, 1988

Most Sacks: 4, Robert Morris vs. UT Martin, 1989; Richard Freeman vs. North Alabama, 1997

Most Assists: 18, Harvey Carter vs. Georgia Southern, 1982

Most Fumble Recoveries: 3, Anthony Newsome vs. Delta State, 1983

\*Conference Record

#### INDIVIDUAL SEASON

#### RUSHING

Most Rushes: 256, Dominique Ross, 1994\*

Most Yards: 1503, Aaron Jenkins, 2001 Most Yards Lost: 313, Buster Faulkner, 2002 Best Average: 7.6, Aaron Jenkins, 2001 (199-1503)

Best Game Average: 115.6, Aaron Jenkins, 2001 (1503, 13 games)

Most Touchdowns: 15, Aaron Jenkins, 2001

#### PASSING

Most Attempted: 544, Lance Funderburk, 1995\* Most Completed: 367, Chris Hatcher, 1994\* Most Without an Interception: 177, Chris Hatcher, 1993\*

Best Percentage: .722, Chris Hatcher, 1994\* Most Completions Per Game: 32.4, Lance

Funderburk, 1995\* Most Yards: 4226, Lance Funderburk, 1996\*

Most Yards Per Game: 343.8, Dusty Bonner, 2000

Most Touchdowns: 55, Chris Hatcher, 1994\*; Dusty Bonner, 2000\*

Most Had Intercepted: 17, Buster Faulkner, 2002

#### TOTAL OFFENSE

Most Plays: 611, Buster Faulkner, 2002

Most Yards: 4167, Lance Funderburk, 1996\* Most Yards Per Game: 330.4, Dusty Bonner, 2000

#### SCORING

Most Points: 126, Robert Williams, Stanley Flanders, 1994, Aaron Jenkins, 2001°

Most Touchdowns: 21, Robert Williams, Stanley Flanders, 1994, Aaron Jenkins, 2001\*

Most TDs Responsible For: 56, Dusty Bonner, 2000 (55 passing)\*

Most PATs Attempted: 84, Reid Bethea, 2001\* Most PATs Made: 79, Reid Bethea, 2001\* Most Consecutive PATs: 50, Vernon Loree, 1994 Most FGs Attempted: 24, Will Rhody, 2002 Most FGs Made: 22, Will Rhody, 2004 Most Consecutive FGs: 20, Will Rhody, 2004 \* + Most Points Kieking: 121, Will Rhody, 2004

#### RECEIVING

Most Caught: 111, Sean Pender, 1995\* Most Yards: 1295, Reggie Mosley, 2002 Most Touchdowns: 21, Robert Williams, 1994\*

#### PUNTING

Most Punts: 80, Andy Gibbs, 1998 Best Average: 42.2, Terry Mallory, 1985

#### PUNT RETURNS

Most Returns: 33, Reggie Mosley, 2002; Bama Adams, 2003

Best Average: 13..4, Bama Adams, 2004 Most Yards: 372, Bama Adams, 2003

#### **KICKOFF RETURNS**

Most Returns: 34, Vincent Brown, 2004 Best Average: 29.0, Derrick Harris, 1983 Most Yards: 774, Vincent Brown, 2004

#### DEFENSE

Most Interceptions: 9, Dallis Smith, 1986 Most Yards Returned: 120, Terrence Bell, 2004 Most Total Tackles: 155, Cliff Fouty, 1982 Most Solo Tackles: 67, Ryan Branch, 1995 Most Assists: 135, Cliff Fouty, 1982

Most Sacks: 14, Antonio Edwards, 1990; Richard Freeman, 1997

Most Fumble Recoveries: 4, Erasmus Harvey, 1994; Tim Thompson, 2004

\*Conference Record +National Record

### INDIVIDUAL IN A CAREER

RUSHING	ATT	YARDS	AVG.	TDs
Aaron Jenkins, 2000-03	616	3859	6.3	34
Dominique Ross, 1992-94	576	3237	5.6	36
Ramon Allen, 1988-91	672	3071	4.6	26
Tyran Robinson, 2001-04	532	3029	5.7	24
Vontrell Mitchell, 1995-98	485	2655	5.5	11
Donnie Harrell, 1985-88	407	1904	4.7	10
Eric Clark, 1985-88	292	1301	4.5	3
David Glisson, 1993-96	195	1191	6.1	8
Chad Tanner, 1990-92	244	1156	4.7	4
Henry Chubb, 1982-83	221	1143	5.2	5
PASSING CON	IP AT	T YARDS	S INT	TDs
Chris Hatcher, 91-94 10	47 152	9 11,363		121
	31 112	7 8192		67
	49 91			107
	27 77			50
	81 59			44
	97 46			
	41 47			25
	99 41			23
	69 33			15
	77 18	6 1227	7 14	8
TOTAL OFFENSE PLAY	S RUSE	I PASSI	TAL	. TD
Chris Hatcher, 91-94 164	2 -339	9 11,363	11,024	125
Dusty Bonner, 2000-01 100	3 -16	3 8163	8000	111
Lance Funderburk, 92-96120	6 -233	2 8192	7960	75
Tye Cottle, 87-90 103	4 -4	4 5593	5549	
Aaron Jenkins, 2000-A 48			3306	
Fabian Walker, 2004 53			3465	
Mark Dace, 84-87 85			4065	
Buster Faulkner, 2001-03 72			3809	
Barrett Wilkes, 2002-A 53			3475	
Dominique Ross, 92-94 57			3237	
Tyran Robinson, 2001-04 53			3157	
Ramon Allen, 88-91 67	-	and the second	3075	
Vontrell Mitchell, 95-98 48			2693	
James Owens, 82 40	2 -10	5 2258	2096	15
SCORING	TD	FG	PAT	PTS
Aaron Jenkins, 2000-03	53	0	0	318
Will Rhody, 2002-04	0	50	158	308
Reggie Mosley, 1999-02	49	0	1	296
Dominique Ross, 1992-94	38	0	0	228
Keith Moore, 1983-86	0	32	76	202
Tyran Robinson, 2001-04	33	0	0	198
C. J. Lofton, 1999-02	32	0	2	196
Robert Williams, 1991-94	31	0	0	186
Vernon Loree, 1993-95	0	18	132	186
Stanley Flanders, 1993-94	30	0	0	180
Ramon Allen, 1988-91	28	0	1	170
Jack McTyre, 1988-90	0	34	57	159





_			
Randy Fisher, 1986-89	26	0 0	156
Vernon Loree, 1993-95	0	12 112	148
Rodney Brown, 1995-96	22	0 0	132
Don Kelly, 1990-92	0	22 61	127
RECEIVING	CATCHES	YARDS	TDs
Sean Pender, 1992-96	247°	2072	9
Reggie Mosley, 1999-02	235	3738	48
C.J. Lofton, 1999-02	228	2724	32
Randy Fisher, 1986-89	185	2892	26
Robert Williams, 1991-94	185	2726	31
Steve Greer, 1991-94	179	2025	13
Calvin Walker, 1990-93	167	2026	15
Aaron Jenkins, 2000-03	137	1385	17
Tyran Robinson, 2001-04	126	1201	8
Carlos Johnson, 2000-01	108	1519	13
Darrien Teals, 1985-88	105	1650	16 29
Stanley Flanders, 1993-94	101	1581	29
PUNTING	PUNTS	YARDS	AVG.
	62	2476	39.9
David Ashby, 1993-94 Terry Mallory, 1983-86	272	10,732	39.5
Travis Tidwell, 2004	58	2243	38.7
Wayne DeVane, 1995-97	134	5119	38.2
Chad Mosley, 1991-92	72	2735	38.0
Kenn Barnett, 1999, 2002-		7903	37.6
Brad Bauer, 1982-84	63	2341	37.2
Andy Gibbs, 1998, 2000	118	4331	36.7
Brian Chestnutt, 1989-199	01 68	2442	35.9
PUNT RETURNS	PETIDNE	VIPDE	NC
	RETURNS		AVG.
Eric Doggett, 1997-99	84	1071	12.8
Bama Adams, 2002-04	46	546	11.9
Stanley Flanders, 1993-94	31	358	11.5
Reggie Mosley, 1999-02	63	532	8.4
Randy Fisher, 1986-89	56	473	8.4
Derrick Harris, 1983-84	42	353	8.4
Jimmy Francis, 1982-85	84	473	5.6
KICKOFF RETURNS	RETURNS	YARDS	AVG.
Reggie Mosley, 1999-02	82	1780	21.7
Derrick Harris, 1983-84	48	1144	23.8
Vincent Brown, 2004-A	34	774	22.8
Eric Doggett, 1997-99	27	612	22.7
Tyran Robinson, 2001-04	32	595	18.6
Donnie Harrell, 1985-88	27	566	21.0
Kelvin Sheppard, 1982-83	28	556	19.9
Wendell Olden, 1997	19	427	22.5
KICK SCORING	PAT A/M	FG A/M	PTS
Will Rhody, 2002-04	166-158	66-50	308
Keith Moore, 1983-86	83-76	65-42	202
Vernon Loree, 1993-95	141-132	24-18	186
Jack McTyre, 1988-90	58-57	45-34	159
Don Kelly, 1990-92	62-61	35-22	127
Reid Bethea 2001	84-79	10-5	94
James Lightfoot, 1997-98	55-49	20-11	82
Jason Guzzardo, 2000	68-57	8-5	72
Todd Douthit, 1996	45-37	6-4	49
Brad Bauer, 1982-84	27-24	14-8	48
		VIDEO	-
INTERCEPTIONS		YARDS	TD
Dallis Smith, 1983-86	21	209	0
Jimmy Francis, 1982-85	14		0
Calvin Orr, 1986-89	10		0
Deon Searcy, 1987-90	12	73	0
SACKS			NO.
Andre Hampton, 1992-94			36
Antonio Edwards, 1990-9	3		34
TEAM GAME			
RUSHING			
			_

Most Rushes: 75 vs. Arkansas Tech, 1999 Most Yards: 391 vs. Arkansas Tech, 1999 Most Yards Lost: 103 vs. North Alabama, 1984 Best Average: 13.4 vs. West Alabama, 1994 Most Touchdowns: 6 vs. Lees-McRae, 1991

#### PASSING Most Attempted: 70 vs. West Georgia, 1995 Most Completed: 52 vs. St. Ambrose, 1995 Most Yards: 508 vs. St. Ambrose, 1995 Most Touchdowns: 7 vs. Tarleton State, 1993; Clark Atlanta, Delta State, 1994 Best Percentage: .886 vs. New Haven (39-44), 1994 Most Had Intercepted: 7 vs. Fort Valley State, 1985 Most Without An Interception: 56 vs. Mississippi College, 1993 TOTAL OFFENSE Most Plays: 97 vs. Arkansas Tech, 1999 Most Yards: 659 vs. North Alabama (315R, 344P), 2001 SCORING Most Points: 70 vs. Delta State, 2001 Most Touchdowns: 10 vs. Tarleton State, 1993, Delta State, 2001 Most PATs Attempted: 10 vs. Tarleton State, 1993, Delta State, 2001 Most PATs Made: 10 vs. Delta State, 2001 Most FGs Attempted: 5 vs. Central Arkansas, 2004 Most FGs Made: 5 vs. Central Arkansas, 2004 Most Points Kicking: 16 vs. W. Alabama, 1990; vs. Central Arkansas, 2004 PUNTING Most Punts: 11 vs. Central Florida, 1989 Best Average: (min. 4 punts) 9-49.8 vs. W. Alabama, 1985 PUNT RETURNS Most Returns: 10 vs. W. Alabama, 1984 Most Yards: 117 vs. Henderson State, 1999 Longest for Touchdown: 59 vs. Clark Atlanta, 1994 KICKOFF RETURNS Most Returns: 6 vs. North Alabama, 1982; vs. Troy State, Georgia Southern, 1984; West Georgia, 1995 Most Yards: 147 vs. Georgia Southern, 1983 Longest for Touchdown: 99 vs. West Alabama, 1994 FIRST DOWNS Most Total: 39 vs. West Alabama, 1996 Most Rushing: 26 vs. Arkansas Tech, 1999 Most Passing: 26 vs. St. Ambrose, 1995 Most by Penalty: 6 vs. Delta State, 1994; West Alabama, 1996 PENALTIES Most Penalties: 19 vs. Arkansas-Monticello, 1997 Fewest Penalties: 1 vs. Troy State, 1984; vs. North Alabama, 1985 Most Yards: 170 vs. Albany State, 1999 Fewest Yards: 5 vs. Troy State, 1984; vs. North Alabama, 1985 FUMBLES Most: 7 vs. North Alabama, 1983 Most Lost: 5 vs. N. Alabama, 1983; vs. W. Georgia, 1985 DEFENSE Most Interceptions: 6 vs. UT-Martin, 1986; vs. Arkansas-Monticello, 1998 Most Yards Returned: 117 vs. W. Alabama, 1990

Most Yards Returned: 117 vs. W. Alabama, 1990 Most Fumbles Recovered: 7 vs. Savannah State, 1984 Most Yards Rushing: 545 vs. North Alabama, 1982 Most Yards Passing: 437 vs. Central Florida, 1993 Fewest Yards Rushing: minus 29 vs. Central Florida, 1988 Fewest Yards Rushing: minus 29 vs. Central Florida, 1988 Fewest Yards Total: 22 vs. Mount Senario, 1993 Most Sacks: 7 vs. Fort Valley State, Arkansas Tech, 1997, Arkansas Tech, 1998, Fort Valley State, 1999 Fewest First Downs: 3 vs. Fort Valley State, 2002

# **VSU Recordbook**

#### TEAM SEASON

#### RUSHING

Most Rushes: 548, 2002 Most Net Yards: 2706,2004 Most Yards Lost: 674, 2002 Best Average Per Carry: 5.8, 2001 Best Average Per Game: 193.3, 2004 Most Touchdowns: 32, 2004

#### PASSING

Most Attempted: 594, 1994\* Most Completed: 409, 1994\* Most Yards: 4389, 1994\* Average Yards Gained Per Game: 363.4, 2000 Best Average Per Completion: 14.9, 1983 Most Had Intercepted: 23, 1984 Most Without An Interception: 177, 1993 Most Touchdowns: 56, 2001\*

#### TOTAL OFFENSE

Most Plays: 1095, 2002 Most Yards: 6634, 2001 Best Average: 510.3, 2001

#### SCORING

Most Points: 617, 2001° Most Touchdowns: 86, 2001° Most PATs Attempted: 85, 2001° Most PATs Made: 80, 2001° Most FGs Attempted: 24, 2002, 2004 Most FGs Made: 22,2004 Most 2-Point PATs Attempted: 7, 1995, 1996 Most 2-Point PATs Made: 5, 1984

#### PUNTING

Most Punts: 85, 1998 Best Average: 40.6, 1985

PUNT RETURNS Most Returns: 48, 2002 Most Yards: 424, 2003 Best Average: 11.7, 1994

#### **KICKOFF RETURNS**

Most Returns: 50, 2000 Most Yards: 961, 2000 Best Average: 24.8, 1987

#### FIRST DOWNS

Most Total: 328, 2001 Most Rushing: 125, 2001 Most Passing: 191, 2000\* Most by Penalty: 48, 2002

#### PENALTIES

Most Penalties: 130, 1994 Fewest Penalties: 48, 1987 Most Yards: 1160, 1994 Fewest Yards: 383, 1987

#### FUMBLES

Most: 40, 1984 Most Lost: 21, 1983 Fewest: 14, 1995 Fewest Lost: 8, 1993, 1995, 2003

#### DEFENSE

Fewest Points Allowed: 162, 1994 Most Points Allowed: 313, 1996 Most Interceptions: 32, 1986\* Most Yards Returned: 311, 1987 Most Fumbles Recovered: 24, 1984 Fewest Yards Rushing Allowed: 832, 2002 Most Yards Rushing Allowed: 2664, 1982 Fewest Yards Passing Allowed: 2664, 1982 Fewest Yards Passing Allowed: 2664, 1982 Fewest Yards Passing Allowed: 2607, 1990 Most Yards Total Allowed: 4395, 1982 Takeaway-Giveaway: plus 22, 2004 Most Sacks: 58, 2002

## Blazer Lettermen

- A -Ashley Abrams, DB Bama Adams, WR Marlin Adams, LB Kevin Adkins, DB Timi Aganga-Williams, DB Howard Akers, WR Matt Alexander, OT Jody Allen, DE Ramon Allen, RB Steve Allen, OT Tony Allen, RB Greg Alley, OG Kelvin Anderson, WR Tirrell Andrews, WR Carl Armstrong, WR Cary Arneson, DB David Ashby, P Eddie Ashley, RB Tyler Aurandt, WR Eugene Autry, DB - B -Keith Backstrom, LB Darryl Baker, LB Desmon Baker, DE Mike Baldwin, DB Brvan Banks, OT David Banks, TE Tony Barnes, LB Kenn Barnett, QB/P Rodrigus Bartell, WR Bo Barzilauskas, DL Terrell Battle, DB Brad Bauer, K Marc Beach, WR Reid Bethea, K Pernell Bee, RB Anthony Beedles, DB Terrence Bell, DB Travis Bembry, DB Mike Berry, DL Jason Birt, DB Andy Bishop, K Stacev Blake, OT Gio Blalock, LB Andy Blanchard, LB Jeremiah Blount, RB Oliver Blount, DT Steve Bodi, DE Erik Boland, OG Elson Bolar, DT Keith Bonnell, OT Dusty Bonner, QB Bobby Booker, LB Abram Booty, WR Shawn Bostick, C Mike Bowman, WR Robert Boyette, DL Keith Braddock, DB Delrick Bradley, DB Ryan Branch, LB Shawn Brannen, OT Derek Braxton, DB Michael Brenton, OG Joey Brett, QB

1982 2002-04 2000-03 2004 2002-03 1987-88 1990-91 1982 1988-91 1982 1985 1982-83 1993 1994-96 1982 1982 1993-94 1990 2003-04 1993-94 1988-89 1999-02 1995-96 1990 1984-87 1992-94 1999-00 1999, 2002-04 1986 1999 1996-98 1982-84 1991-92 2001 1983 1999 2004 1992 1992-94









**TIRRELL ANDREWS, WR** 



DESMON BAKER, DE



BRYAN BANKS, OT











Shawn Calhoun, QB Clay Callaway, WR Rod Callaway, DT Bret Calzaretta, LB Cedric Campbell, RB Vince Capece, LB Xavier Carrington, DL Harvey Carter, DL Tabious Carter, DB Mark Catano, OT Dean Chandler, DT Greg Chapman, OG Darryl Cherry. OG Brian Chestnutt, P Mike Christopher, RB Henry Chubb, RB Eric Clark, RB Iosten Clark, C Tommy Clark, C 1990-92, 1994 Vaughn Clark, DB Julanda Clavton, DB Dantra Clements, WR Reggie Cockerm, LB 1997, 1999-01 Cary Cody, WR 1982, 1984-86 Jay Coley, WR Richard Collier, OT Keith Cooksey, WR 1993, 1995-97 Leighton Cooley, C Greg Cooper, RB Nikko Cooper, WR Marcus Copeland, FB Roger Copeland, LB Jeff Corley, DS Jason Cost, LB Tye Cottle, QB Vic Crawford, DB Jeff Creveling, QB Elkannah Crockett, DB Nathan Cronic, QB Kevin Crosby, FB - D Mark Dace, QB

Rod Dalton, WR 2000, 2002-04 Johnnie Daniels, LB J.D. Daniels, WR Chris Davenport, LB Calvin Davis, LB Gerald Davis, OG Kelvin Davis, DT Mike Davis, WR Reginald Davis, WR Rick Davis, QB

2000-02 1994, 1996 1984 1989 1985 1999, 2001-02 2000-01 1996

1995-96

2000-03

2003-04

1987-90

1983-85

2000-03

1999-02

1982-83

1999-00

1989-91

1999-00

1982-83

1985-88

1991-94

2001-03

1987-90

1984

2003

1982

1992

1997-99

1984-87

2004

1982

1984

1982

1996

1994


2004



JIMMY BROOKINS, LB



HENRY CHUBB, RB



CARY CODY, WR



TYE COTTLE, QB



**REGINALD DAVIS, RB** 



WAYNE DEVANE, P



**BANDY FISHER, WR** 

Doug Garrity, DL

2000-03





Dustin DeHaven, DE

2004

Dusun Denaven, DE	2004
Fran Delaney, DS	1988-89
Stephen Delk, K	2002-04
Jamie Deloach, QB	1992-95
Wayne DeVane, P	1994-97
Richard DeWees, LB	1989
Ced Dickerson, DB	1999-02
Jerry Dillard, K	1993
Shaunta Dismuke, DB	1999, 2001
Derek Dixon, DB	1997-98
Dustin Dodson, C	2001-03
Eric Doggett, WR	1997-99
Artie Dovers, OG	1982
Eddie Dowdell, WR	2002-03
Derek Dragon, DB	1999
Todd Douthit, K	1995-96
Jody Dowda, OT	1990-91
Blake Duncan, FB	1989-91, 1993
Chuck Dunmon, OT	1982-85
Fred Dunn, LB	2001-04
Chris Dupree, DB	1989-91
- E -	
	1060
John Eaton, OG	1982
Jos Edison, OT	2003-04
Antonio Edwards, DE	1989-92
Kewon Edwards, LB	1999
Rodney Edwards, LB	2001-02
Calvin English, DE	2002-04
	97-98, 2000-01
	1-50, 2000-01
-F-	1005
Albert Fanoga, DB	1995
Leon Farmer, LB	1985
Ken Fasnacht, WR	1983
Buster Faulkner, QB	2001-03
Eric Faulkner, DE	1984-87
Jeffery Felton, WR	2004
Matt Fiorelli, DE	1992-95
Randy Fisher, WR	1986-89
Mike Fitzpatrick, WR	1990
Stanley Flanders, WR	1993-94
Brad Fleming, OG	2002-03
Tim Fleming, OG	1993
Michael Flood, DB	2002-04
Tracy Flounoy,DL	2003-04
Steve Foote, C	1994-95
Reggie Ford, WR	1982
Spencer Fortson, DB	2002-04
Scott Foss, DB	2002-04
Cliff Fouty, LB	1982-83
Chris Fowler, DB	
	2002-03
Mike Fowler, LB	1999-01
David Fox, DE	1996-98
Walt Foy, DB	1991-94
Jimmy Francis, DB	1982-85
Travis Francis, RB	1999-00
Richard Freeman, DE	1996-97
Dennis Fryzel, WR 199	
Rodney Fulk, K	1987
J.T. Fuller, LB	1996-99
Darrell Funderburk, Ql	B 1985-88
Lance Funderburk, QB 1	
-G-	and the second of
Cedric Gantt, DL	1986










Chris Gaston, LB Bert Gelis, DL Tommy George, DL Andy Gibbs, P Erik Gibson, WR James Gibson, DL Mike Gibson, DB Dorian Gilliam, RB David Gilvard, LB Kris Gingrow, OL John Gladden, LB leff Glazer, DB David Glisson, RB Alex Godfrey, RB Gary Goff, WR Glen Gosier, DL Keith Gosse, OG Chad Grabowski, DE Matt Grabowski, WR John Gray, DL Kevin Gray, WR Michael Green, K Leon Gray, LB Shadrick Green, TE leff Greer, DE Michael Greer, WR Steve Greer, WR Lewis Grier, QB/WR Steve Griffin, OB Ryan Grubbs, LB John Gulyas, OT Jason Guzzardo, K

- H -Jack Hall, DE Paul Hall, LB 1990-91 Stanley Hall, RB 1989-90 Todd Hall, C 1996 Wayne Hamm, TE 1982-84 Andre Hampton, DE 1992-94 Dennis Hampton, DE 1993 Roshod Hampton, DL 2001 Jeff Hanton, DB 1982-83, 1985-86 Rico Harley, OT 1999-00 Austin Harmon, DB 1996-98 Donnie Harrell, RB 1985-88 Brvce Harrington, K 2001 Antwan Harris, DB 2003-04 Derrick Harris, DB 1983-84 Ionathan Harris, TE 1992-94 Shawn Harris, DB John Harrison, DS 2002-04 Dwayne Hart, DB 1987-90 Erasmus Harvey, LB 1991-94 Chris Hatcher, QB 1991-94 Ross Hawthorne, LB 2000-01 Ashley Henderson, OG 2000-01 Mike Henry, C 1983-84 Chester Hightower, LB 1986 Derrick Hill, DE 2000. 2002-04 Tony Hill, DB 1991-94 John Hinson, DL 1992-94 2000 John Hobdy, QB Craig Hodge, DL 1999 Rory Hogan, DL 1997-00 1986, 1989-91 Dexter Holiday, WR Hobie Holiday, DE 2003

1997 1985-88 1999 1998-00 1997-98 1983-86 1993-95 TONY HILL, DB 2001-04 1982 1995-97





JEROME JACKSON, RB

1991-94



**KEITH JONES, TE** 



MAURICE JORDAN, DT



**JAMES LOCKHART, LB** 



Mendez Hollis, DB Cedric Holton, DB Jimmy Holton, OG Jeff Hooks, LB Carlos Hope, WR 1995, 1997-99 Alphonso Hopkins, DB Averil Houston, DB Bo Houston, OG Greg Hoven, WR Torrey Howard, OG James Hubbard, OG, NG Doug Hunter, QB James Hutley, DT Chance Hutto, OT - J -Chris Jackson, CB Edward Jackson, DB Jerome Jackson, RB 1982-83, 1986 Stonewall Jackson, RB Eric Jarvis, C Willie Jefferson, LB Jason Jelks, DB Aaron Jenkins, RB Kenny Jennings, DB Brandon Jernigan, OL Carlos Johnson, WR Casey Johnson, DE Chris Johnson, DE Emanuel Johnson, DL Marcus Johnson, DB Tommy Johnson, DE Willy Johnson, NG Donnie Johnston, QB Barry Jones, FB Keith Jones, TE Maurice Jordan, DL Tyrone Jordan, WR 2000. 2002-03 Dominic June, LB - K -Don Kelly, K John Kenny, OL, DL

lason King, OT Jimmy King, TE Scott Klees, QB York Kurinsky, OL - L -

Trevor Lansford, RB Lance Laskey, TE Mike Laussen, DL Mark Lawson, LB Maurice Leggett, LB Michael Leslie, RB Tauese Letuli, OL Archie Lewis, DB James Lightfoot, K Ray Lloyd, C James Lockhart, LB C.J. Lofton, TE Greg Lofton, WR Scott Long, TE Scottie Long, LB Stan Long, OG Vernon Loree, K Mikeal Lovejoy, DB Eric Luke, DB Jeremy Lundy, OL

1997-99 1998 1987 1985-86 2004 1995 HAROLD MCCLAIN, DT 1990-91 1984-85



1985

1983

1982-83

1993-95

2000-03

1983-84

1996-97

2000-01

1998-01

1993-94

1991-94

1994-95

1995-98

1992-93

1986-89

1986-89

1990-92

1989-91

1998-01

1993-94

1992-93

1990

1994

1988

1995

2004

2001

1994

1982-84

1994-95

1997-98

2004

1990

JAMES MCCRAE, TE



**JACK MCTYRE, K** 



1997-98



SCOTT MOWRY, LB



1983-86 1993-96 1999-02 2002-03 1989-91 1986 1983 1993-95 1986-88



1994-96



Marcellas Lyles, DE 1997, 1999 Fatari Lyons, DE 2001-02 - M . George Mackey, DE 1982 Kevin Maddox, P 1987 Pat Magennis, OL 1995 Terry Mallory, QB-P 1983-86 Brad Martin, WR 1983 Derryl Mason, WR 1983-84 Timmy Massey, DB 1982-85 William Massey, RB 1985 Octavio Matamoros, OG 1992 Alvoid Mays, DB 1984 Mike McBride, RB 1982 Paul McCall, K 1996-97 Derick McCant, DB 1989-91 Harold McClain, DL 1989-92 Wade McCool, OG 1999 Rvan McCormick, TE 1995 Clint McCrory, DL 1982 Mike McCullough, P 1988-89 Kelvin McDavis, OG 2001-04 Deon McGhee, DE 1999-01 Alex McKinnie, RB 1982-83 Drew McPhail, OL 1994-96 James McRae, TE 1986-87 Jack McTyre, K 1988-90 Danny Metcalf, LB 1987-88, 1990 Keith Miles, DE 1987 Vic Miller, LB 1999-00 Jerome Mills, DB 1996-97 William Milton, RB 2002-04 Herbert Mingo, RB 1991 Charles Mitchell, LB 1984-86 Edward Mitchell, LB 1993-94 Rob Mitchell, WR 1983 Vontrell Mitchell, RB 1995-98 William Montford, LB 2004 Clifton Montgomery, RB 1984 Donald Monts, OG 1982 Demetrick Moore, DB 2001 Harvey Moore, OL 1996, 2000 Keith Moore, K 1983-86 Matt Moore, OL 1991-94 Robert Morris, DE 1986-89 Dedrick Morrison, DL 2002-04 Gary Morton, DB 1992 Chad Mosley, P 1991-92 Jackson Mosley, DB 1982 Reggie Mosley, WR 1999-02 Scott Mowry, LB 1985-88 Felise Muai, OL 1995-96 Matt Mumme, QB 1994, 1996 Tony Murphy, LB 1987 Darrell Mydell, DB 1993-94 - N -J.R. Neal, OT 2000-01 Tremaine Neal, LB 1997-98 Carlton Nelson, RB 1996-97 Clay NeSmith, DL 1986 Anthony Newsome, DE 1983 David Niemeyer, DL 1982 John Norris, OT 1984-87 Alberto Nurse, LB 1995-98 FELISE MUAI, OL -0-

VALDOSTA STATE UNIVERSITY 2005 · 65

1988

Alex Oakes, LB

## **Blazer Lettermen**

Sammy Ogletree, LB Wendell Olden, RB Calvin Orr. DB Willie Osborn, WR Will O'Steen, C James Owens, QB

. P.

Don Page, DE Brent Palma, P Scott Palmer, RB Ted Palmer, DS Josh Parker, DL Lenny Parker, LB Michael Parker, OT Tommy Parker, WR Zach Parker, WR George Parsons, LB Oscar Patterson, DB Tully Payne, C Sean Pender, WR 1992-93, 1995-96 Buddy Phillips, OT Desmond Phillips, WR Larry Pividal, TE Alan Pohalski, DL Anthony Poole, DT Billy Poole, RB Richard Popkin, OT Eric Porter, LB Patrick Prewitt, OB Sammie Price, DL Tyler Pruitt, RB Don Pumphrey, OT R.

Ryan Rackley, DB Todd Ragle, DE Jerry Randall, DL Andre Randle, DL Jessie Randle, DB Buddy Ratledge, OT Jason Ray, OL Marcus Ray, RB Ben Reaves, TE Charles Reddick, DL Keith Reddings, DE Quinton Reed, DB Jack Reeves, DE Robert Renfro, DL Luis Reveiz, K Sam Reynolds, DB Jason Richards, OL Freddie Richardson, LB Rodney Rigdon, DE Andrew Riley, TE Rusty Rivers, OG Reggie Rhodes, DT Will Rhody, K James Richards, OT Barry Roberson, LB Calvin Roberts, DB Julian Roberts, DE Joe Robinson, WR Tyran Robinson, RB Tyrone Rogers, RB Dominique Ross, FB Lee Rourk, LB John Royal, LB

2003

2001

2004

1997

2004

2004

2004

1988-90

1983-84

1987-90

1992-93

1998-01

1987-88

1995

1982

1982

1992

1988

2000-01

1993-94

1993-94

1983-84

1983

2004

1990

1990

1994

1984

2003

2004

1996

1999

1991

1983

1987

2001-03

1992-94

2000-01

2001-02

2002-04


1989-91

WILL O'STEEN, C





SEAN PENDER, WR



BEN REAVES, TE



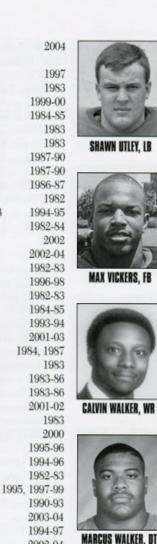




Davis Russell, OG S

Kevin Sams, DB Homer Sanders, WR Shaun Sanders, DL Drew Sauls, WR Mike Scantling, TE Richard Schilie, TE Clifford Scott, DB Deon Searcy, DB Mike Sellars, C Brock Sellers, C Cornelius Seymour, LB Andy Sharpless, OG Twion Shealer, OG Will Shelton, OT Kelvin Sheppard, WR Jimbo Shubert, LB Pete Shutters, DL Dean Siegel, DE James Sirmans, LB Steve Skeen, RB Albert Smith, RB Anthony Smith, LB Dallis Smith, DB Dennis Smith, DB Dewayne Smith, DT Jerome Smith, DE Larry Smith, WR Tavaris Smith, LB Terry Smith, DB Tracy Soles, RB Antonio Speed, LB Chuck Stamey, OT Darrell Stephens, WR Jarmal Stevens, DB Mitch Stewart, OB Paul Streacker, C Dan Strickland, DT James Strickland, C Mel Stripling, OT Ryan Sulkowski, C Roger Sullivan, OL Jesse Sutton, LB Ricky Sutton, DL R.D. Swain, OG Ricky Swales, DE - T -Greg Talley, DE

Chad Tanner, RB Lee Tarpley, RB Darrell Tarver, DE Brad Tate, LB Larry Tatum, C Hunter Taylor, DL John Taylor, TE Travis Taylor, WR Darrien Teals, WR Cody Thomas, LB Freddie Thomas, LB Raymond Thomas, WR Curtis Thompson, LB Hugh Thompson, QB Jay Thompson, OG Tim Thompson, DE Anthony Thornton, DL





1982

1990

1992

1990-92

2000-03

1986-89

1992

1984

1997

2004

1996-97

1985-88

2003-04

1984-85

2003-04

1996-97

2002-04

1990-91

1983


1982

1983-86






**COREY WEED, TE/DE** 







	Travis Tidwell, P	2004
L	Terel Toomer, DL	2003-04
Ŀ	Brad Trout, DB 1993-94,	
L	Jason Troutman, OT	2002
i.		
Ľ	Tony Troutman, OG	2000-01
J.	Jessie Tuggle, LB	1983-86
	Mike Tuggle, OG	1991
	John Turley, DE	1984
	Darren Turner, DL	1991
	Marquis Turner, DB	2000-03
	Sandy Turner, DB	2001-02
	Terry Turner, DL	1995-98
٩.	- U -	
Ŀ	Artie Ulmer, DL	1996
	Shawn Utley, LB	1989
	Shawn Odey, LD	1000
	- V -	
	Arto Vartanian, DT	1997-98
	Jason Vaughan, QB	1997
	Max Vickers, FB	1983-86
Ľ	- W -	
Ŀ	Calvin Walker, WR	1000.02
Ŀ		1990-93
L	Fabian Walker, QB	2004
Ľ	Latray Walker, RB	2002-04
L	Marcus Walker, DL	1989-92
Ŀ	Reggie Walker, RB	1992-94
	Jay Walls, DL	1983-85
	Charles Walsh, OT	
		1992-94
Π.	Geoff Walters, TE	1984-85
L	Marcellus Washington, DT	2003-04
L	Emmett Watkins, LB	1984-87
Ŀ	Zim Watters, DL	1986
L	Arthur Webb, WR	1984
L	Corey Weed, TE-DE	
	Corev weed, IE-DE	
ι.		1995-96
L	Kelly Wells, OT	1988-90
	Kelly Wells, OT Tony Wesley, RB 2000-4	
	Kelly Wells, OT	1988-90
	Kelly Wells, OT Tony Wesley, RB 2000- Regional West, DE	1988-90 01, 2003 1992-93
	Kelly Wells, OT Tony Wesley, RB 2000- Regional West, DE Javaris Weston, RB	1988-90 01, 2003 1992-93 2002-03
	Kelly Wells, OT Tony Wesley, RB 2000- Regional West, DE Javaris Weston, RB Derwin Whatley, DB	1988-90 01, 2003 1992-93 2002-03 1986
	Kelly Wells, OT Tony Wesley, RB 2000-4 Regional West, DE Javaris Weston, RB Derwin Whatley, DB Robert Wheeler, TE	1988-90 01, 2003 1992-93 2002-03 1986 1989
	Kelly Wells, OT Tony Wesley, RB 2000- Regional West, DE Javaris Weston, RB Derwin Whatley, DB Robert Wheeler, TE Billy White, RB	1988-90 01, 2003 1992-93 2002-03 1986 1989 1994
	Kelly Wells, OT Tony Wesley, RB Regional West, DE Javaris Weston, RB Derwin Whatley, DB Robert Wheeler, TE Billy White, RB David White, LB	1988-90 01, 2003 1992-93 2002-03 1986 1989
	Kelly Wells, OT Tony Wesley, RB 2000- Regional West, DE Javaris Weston, RB Derwin Whatley, DB Robert Wheeler, TE Billy White, RB	1988-90 01, 2003 1992-93 2002-03 1986 1989 1994
	Kelly Wells, OT Tony Wesley, RB 2000- Regional West, DE Javaris Weston, RB Derwin Whatley, DB Robert Wheeler, TE Billy White, RB David White, LB Fabian Whilly, LB	1988-90 01, 2003 1992-93 2002-03 1986 1989 1994 1988
	Kelly Wells, OT Tony Wesley, RB Regional West, DE Javaris Weston, RB Derwin Whatley, DB Robert Wheeler, TE Billy White, RB David White, LB Fabian Whilly, LB Bill Wilhelm, TE	1988-90 01, 2003 1992-93 2002-03 1986 1989 1994 1988 2004 1983-86
	Kelly Wells, OT Tony Wesley, RB Regional West, DE Javaris Weston, RB Derwin Whatley, DB Robert Wheeler, TE Billy White, RB David White, LB Fabian Whilly, LB Bill Wilhelm, TE Barrett Wilkes, QB	1988-90 01, 2003 1992-93 2002-03 1986 1989 1994 1988 2004 1983-86 2002-03
	Kelly Wells, OT Tony Wesley, RB 2000- Regional West, DE Javaris Weston, RB Derwin Whatley, DB Robert Wheeler, TE Billy White, RB David White, LB Fabian Whilly, LB Bill Wilhelm, TE Barrett Wilkes, QB Angelo Williams, WR 1992,	1988-90 01, 2003 1992-93 2002-03 1986 1989 1994 1988 2004 1983-86 2002-03 1994-95
	Kelly Wells, OT Tony Wesley, RB 2000-4 Regional West, DE Javaris Weston, RB Derwin Whatley, DB Robert Wheeler, TE Billy White, RB David White, LB Fabian Whilly, LB Bill Wilhelm, TE Barrett Wilkes, QB Angelo Williams, WR 1992, David Williams, TE	1988-90 01, 2003 1992-93 2002-03 1986 1989 1994 1988 2004 1983-86 2002-03 1994-95 1982
	Kelly Wells, OT Tony Wesley, RB 2000- Regional West, DE Javaris Weston, RB Derwin Whatley, DB Robert Wheeler, TE Billy White, RB David White, LB Fabian Whilly, LB Bill Wilhelm, TE Barrett Wilkes, QB Angelo Williams, WR 1992, David Williams, TE Demeakey Williams, DB	1988-90 01, 2003 1992-93 2002-03 1986 1989 1994 1988 2004 1983-86 2002-03 1994-95
	Kelly Wells, OT Tony Wesley, RB 2000-4 Regional West, DE Javaris Weston, RB Derwin Whatley, DB Robert Wheeler, TE Billy White, RB David White, LB Fabian Whilly, LB Bill Wilhelm, TE Barrett Wilkes, QB Angelo Williams, WR 1992, David Williams, TE	1988-90 01, 2003 1992-93 2002-03 1986 1989 1994 1988 2004 1983-86 2002-03 1994-95 1982
	Kelly Wells, OT Tony Wesley, RB 2000- Regional West, DE Javaris Weston, RB Derwin Whatley, DB Robert Wheeler, TE Billy White, RB David White, LB Fabian Whilly, LB Bill Wilhelm, TE Barrett Wilkes, QB Angelo Williams, WR 1992, David Williams, TE Demeakey Williams, DB Fitzgerald Williams, DB	1988-90 01, 2003 1992-93 2002-03 1986 1989 1994 1988 2004 1983-86 2002-03 1994-95 1982 1997-00 1985-86
	Kelly Wells, OT Tony Wesley, RB 2000-4 Regional West, DE Javaris Weston, RB Derwin Whatley, DB Robert Wheeler, TE Billy White, RB David White, LB Fabian Whilly, LB Bill Wilhelm, TE Barrett Wilkes, QB Angelo Williams, WR 1992, David Williams, TE Demeakey Williams, DB Fitzgerald Williams, DB Lamar Williams, DE	1988-90 01, 2003 1992-93 2002-03 1986 1989 1994 1988 2004 1983-86 2002-03 1994-95 1982 1997-00 1985-86 1996
	Kelly Wells, OT Tony Wesley, RB 2000- Regional West, DE Javaris Weston, RB Derwin Whatley, DB Robert Wheeler, TE Billy White, RB David White, LB Fabian Whilly, LB Bill Wilhelm, TE Barrett Wilkes, QB Angelo Williams, WR 1992, David Williams, TE Demeakey Williams, DB Fitzgerald Williams, DB Lamar Williams, DE Michael Williams, RB	1988-90 01, 2003 1992-93 2002-03 1986 1989 1994 1988 2004 1983-86 2002-03 1994-95 1982 1997-00 1985-86 1996 1985-86
	Kelly Wells, OT Tony Wesley, RB 2000-4 Regional West, DE Javaris Weston, RB Derwin Whatley, DB Robert Wheeler, TE Billy White, RB David White, LB Fabian Whilly, LB Bill Wilhelm, TE Barrett Wilkes, QB Angelo Williams, WR 1992, David Williams, TE Demeakey Williams, DB Fitzgerald Williams, DB Lamar Williams, DE Michael Williams, RB Michael Williams, LB	1988-90 01, 2003 1992-93 2002-03 1986 1989 1994 1988 2004 1983-86 2002-03 1994-95 1982 1997-00 1985-86 1996 1985-86 1997-99
	Kelly Wells, OT Tony Wesley, RB 2000- Regional West, DE Javaris Weston, RB Derwin Whatley, DB Robert Wheeler, TE Billy White, RB David White, LB Fabian Whilly, LB Bill Wilhelm, TE Barrett Wilkes, QB Angelo Williams, WR 1992, David Williams, TE Demeakey Williams, DB Fitzgerald Williams, DB Lamar Williams, DE Michael Williams, RB Mike Williams, RB	1988-90 01, 2003 1992-93 2002-03 1986 1989 1994 1988 2004 1983-86 2002-03 1994-95 1982 1997-00 1985-86 1996 1985-86 1997-99 1984
	Kelly Wells, OT Tony Wesley, RB 2000- Regional West, DE Javaris Weston, RB Derwin Whatley, DB Robert Wheeler, TE Billy White, RB David White, LB Fabian Whilly, LB Bill Wilhelm, TE Barrett Wilkes, QB Angelo Williams, WR 1992, David Williams, WR 1992, David Williams, TE Demeakey Williams, DB Fitzgerald Williams, DB Lamar Williams, DE Michael Williams, RB Michael Williams, RB Randy Williams, C	1988-90 01, 2003 1992-93 2002-03 1986 1989 1994 1988 2004 1983-86 2002-03 1994-95 1982 1997-00 1985-86 1996 1985-86 1997-99
	Kelly Wells, OT Tony Wesley, RB 2000- Regional West, DE Javaris Weston, RB Derwin Whatley, DB Robert Wheeler, TE Billy White, RB David White, LB Fabian Whilly, LB Bill Wilhelm, TE Barrett Wilkes, QB Angelo Williams, WR 1992, David Williams, WR 1992, David Williams, TE Demeakey Williams, DB Fitzgerald Williams, DB Lamar Williams, DE Michael Williams, RB Michael Williams, C Robert Williams, WR	1988-90 01, 2003 1992-93 2002-03 1986 1989 1994 1988 2004 1983-86 2002-03 1994-95 1982 1997-00 1985-86 1996 1985-86 1997-99 1984
	Kelly Wells, OT Tony Wesley, RB 2000- Regional West, DE Javaris Weston, RB Derwin Whatley, DB Robert Wheeler, TE Billy White, RB David White, LB Fabian Whilly, LB Bill Wilhelm, TE Barrett Wilkes, QB Angelo Williams, WR 1992, David Williams, WR 1992, David Williams, TE Demeakey Williams, DB Fitzgerald Williams, DB Lamar Williams, DE Michael Williams, RB Michael Williams, RB Randy Williams, C	1988-90 01, 2003 1992-93 2002-03 1986 1989 1994 1985 2004 1983-86 2002-03 1994-95 1982 1997-00 1985-86 1996 1985-86 1997-99 1984 1988-89
	Kelly Wells, OT Tony Wesley, RB 2000- Regional West, DE Javaris Weston, RB Derwin Whatley, DB Robert Wheeler, TE Billy White, RB David White, LB Fabian Whilly, LB Bill Wilhelm, TE Barrett Wilkes, QB Angelo Williams, WR 1992, David Williams, WR 1992, David Williams, TE Demeakey Williams, DB Fitzgerald Williams, DB Lamar Williams, DE Michael Williams, RB Michael Williams, C Robert Williams, WR Rod Williams, OT	1988-90 01, 2003 1992-93 2002-03 1986 1989 1994 1983-86 2004-03 1994-95 1982 1997-00 1985-86 1996 1985-86 1996 1985-86 1997-99 1984 1988-89 1991-94 1982
	Kelly Wells, OT Tony Wesley, RB 2000- Regional West, DE Javaris Weston, RB Derwin Whatley, DB Robert Wheeler, TE Billy White, RB David White, LB Fabian Whilly, LB Bill Wilhelm, TE Barrett Wilkes, QB Angelo Williams, WR 1992, David Williams, WR 1992, David Williams, TE Demeakey Williams, DB Fitzgerald Williams, DB Lamar Williams, DE Michael Williams, RB Michael Williams, RB Randy Williams, C Robert Williams, OT Shay Williams, DL	1988-90 01, 2003 1992-93 2002-03 1986 1989 1994 1983-86 2002-03 1994-95 1982 1997-00 1985-86 1996 1995-86 1997-99 1984 1988-89 1991-94 1982 1992-94
	Kelly Wells, OT Tony Wesley, RB 2000- Regional West, DE Javaris Weston, RB Derwin Whatley, DB Robert Wheeler, TE Billy White, RB David White, LB Fabian Whilly, LB Bill Wilhelm, TE Barrett Wilkes, QB Angelo Williams, WR 1992, David Williams, WR 1992, David Williams, TE Demeakey Williams, DB Fitzgerald Williams, DB Lamar Williams, DE Michael Williams, RB Michael Williams, RB Randy Williams, C Robert Williams, OT Shay Williams, DL Williams, RB	1988-90 01, 2003 1992-93 2002-03 1986 1989 1994 1983-86 2004-03 1994-95 1982 1997-00 1985-86 1996 1985-86 1997-99 1984 1988-89 1991-94 1982 1992-94 1984-85
	Kelly Wells, OT Tony Wesley, RB 2000- Regional West, DE Javaris Weston, RB Derwin Whatley, DB Robert Wheeler, TE Billy White, RB David White, LB Fabian Whilly, LB Bill Wilhelm, TE Barrett Wilkes, QB Angelo Williams, WR 1992, David Williams, WR 1992, David Williams, TE Demeakey Williams, DB Fitzgerald Williams, DB Fitzgerald Williams, DB Lamar Williams, DE Michael Williams, RB Michael Williams, C Robert Williams, C Robert Williams, OT Shay Williams, DL Wilbur Williams, RB Winston Williams, WR	1988-90 01, 2003 1992-93 2002-03 1986 1989 1994 1983-86 2004-03 1994-95 1982 1997-00 1985-86 1996 1985-86 1996 1985-86 1997-99 1984 1988-89 1991-94 1982 1992-94 1984-85 1997-99
	Kelly Wells, OT Tony Wesley, RB 2000- Regional West, DE Javaris Weston, RB Derwin Whatley, DB Robert Wheeler, TE Billy White, RB David White, LB Fabian Whilly, LB Bill Wilhelm, TE Barrett Wilkes, QB Angelo Williams, WR 1992, David Williams, WR 1992, David Williams, TE Demeakey Williams, DB Fitzgerald Williams, DB Lamar Williams, DE Michael Williams, RB Michael Williams, RB Michael Williams, C Robert Williams, C Robert Williams, OT Shay Williams, DL Wilbur Williams, RB Winston Williams, WR Dee Williams, WR	1988-90 01, 2003 1992-93 2002-03 1986 1989 1994 1983-86 2004-03 1983-86 2002-03 1994-95 1982 1997-00 1985-86 1996-89 1997-99 1984 1988-89 1991-94 1982 1992-94 1984-85 1997-99 2003
	Kelly Wells, OT Tony Wesley, RB 2000- Regional West, DE Javaris Weston, RB Derwin Whatley, DB Robert Wheeler, TE Billy White, RB David White, LB Fabian Whilly, LB Bill Wilhelm, TE Barrett Wilkes, QB Angelo Williams, WR 1992, David Williams, WR 1992, David Williams, TE Demeakey Williams, DB Fitzgerald Williams, DB Lamar Williams, DE Michael Williams, RB Michael Williams, RB Michael Williams, C Robert Williams, C Robert Williams, OT Shay Williams, DL Wilbur Williams, RB Winston Williams, WR Dee Williams, WR	1988-90 01, 2003 1992-93 2002-03 1986 1989 1994 1983-86 2004-03 1994-95 1982 1997-00 1985-86 1996 1985-86 1996 1985-86 1997-99 1984 1988-89 1991-94 1982 1992-94 1984-85 1997-99
	Kelly Wells, OT Tony Wesley, RB 2000- Regional West, DE Javaris Weston, RB Derwin Whatley, DB Robert Wheeler, TE Billy White, RB David White, RB Fabian Whilly, LB Bill Wilhelm, TE Barrett Wilkes, QB Angelo Williams, WR 1992, David Williams, TE Demeakey Williams, DB Fitzgerald Williams, DB Fitzgerald Williams, DB Lamar Williams, DE Michael Williams, RB Michael Williams, RB Michael Williams, C Robert Williams, C Robert Williams, OT Shay Williams, DL Wilbur Williams, RB Winston Williams, WR Dee Williams, WR	1988-90 01, 2003 1992-93 2002-03 1986 1989 1994 1983-86 2004-03 1983-86 2002-03 1994-95 1982 1997-00 1985-86 1996-89 1997-99 1984 1988-89 1991-94 1982 1992-94 1984-85 1997-99 2003
	Kelly Wells, OT Tony Wesley, RB 2000- Regional West, DE Javaris Weston, RB Derwin Whatley, DB Robert Wheeler, TE Billy White, RB David White, LB Fabian Whilly, LB Bill Wilhelm, TE Barrett Wilkes, QB Angelo Williams, WR 1992, David Williams, WR 1992, David Williams, TE Demeakey Williams, DB Fitzgerald Williams, DB Lamar Williams, DE Michael Williams, RB Michael Williams, RB Michael Williams, C Robert Williams, C Robert Williams, C Robert Williams, DL Williams, DL Williams, DL Williams, MR Dee Williams, WR Dee Williams, TE Hershel Wooten, DL	1988-90 01, 2003 1992-93 2002-03 1986 1989 1994 1983-86 2004-03 1983-86 2002-03 1994-95 1982 1997-00 1985-86 1996 1985-86 1996 1985-86 1997-99 1984 1988-89 1991-94 1982-94 1984-85 1997-99 2003 2003-04
	Kelly Wells, OT Tony Wesley, RB 2000- Regional West, DE Javaris Weston, RB Derwin Whatley, DB Robert Wheeler, TE Billy White, RB David White, LB Fabian Whilly, LB Bill Wilhelm, TE Barrett Wilkes, QB Angelo Williams, WR 1992, David Williams, WR 1992, David Williams, TE Demeakey Williams, DB Fitzgerald Williams, DB Fitzgerald Williams, DB Lamar Williams, DE Michael Williams, RB Michael Williams, C Robert Williams, C Robert Williams, C Robert Williams, C Robert Williams, DL Williams, DL Williams, DL Williams, MR Dee Williams, WR Dee Williams, WR Dee Williams, TE Hershel Wooten, DL	1988-90 01, 2003 1992-93 2002-03 1986 1989 1994 1983-86 2002-03 1994-95 1982-00 1985-86 1997-00 1985-86 1996-89 1997-99 1984 1988-89 1991-94 1982-89 1991-94 1982-94 1984-85 1997-99 2003 2003-04 1985-86



Andre Zellner, TE


2002-03

66 · VALDOSTA STATE UNIVERSITY 2005





MARK CATANO Pittsburgh




**RICHARD FREEMAN** Atlanta




**RANDY FISHER** New Orleans



**ARTIE ULMER** Atlanta



**ERASMUS HARVEY** Winnipeg



**ANTONIO EDWARDS** Carolina





LANCE FUNDERBURK Montreal



**REGGIE RHODES** Miami





JESSIE TUGGLE Atlanta



CED DICKERSON Winnipeg



**MIKE BOWMAN** Green Bay



**BRAD TROUT** Atlanta



MIKE BERRY



**ROBERT WILLIAMS** Kansas City



ANDRE HAMPTON Shreveport



YORK KURINSKY Birmingham



DOMINIQUE ROSS Tampa



DUSTY BONNER Atlanta



## **All Americans**






YORK KURINSKY



**JIMMY BROOKINS** 



**DUSTY BONNER** 




C.J. LOFTON



CHRIS HATCHER



RANDY FISHER



ar a

JESSIE TUGGLE

ANTONIO EDWARDS



LANCE FUNDERBURK





**AARON JENKINS** 







**ANTONIO SPEED** 



**CHRIS DUPREE** 

DEON SEARCY



MARK CATANO





LENNY PARKER



**REGGIE MOSLEY** 

TULLY PAYNE

JACK MCTYRE



JASON KING



**MIKEAL LOVEJOY** 



DEWAYNE SMITH



**All Americans** 

**KEITH MOORE** 



TIM THOMPSON



WILL RHODY



SPENCER FORTSON





**TORREY HOWARD** 



**TYRAN ROBINSON** 

## **Athletic Hall of Fame**





Initiated in 1997, the Valdosta State University Athletic Hall of Fame is an honorary society begun six years ago to further enhance the sparkling reputation of VSU athletics. Seven former student-athletes and one former coach/administrator comprised the inaugural class, four more standouts were added in 1998, six more (including two alumni from Georgia State Womans College) entered in 1999, and four more joined the elite list each year from 2000 to 2005, bringing the membership to 42.

Five former football players are members of the Hall. Jessie Tuggle was a member of the inaugural class, Antonio Edwards entered in 1999, current VSU head coach Chris Hatcher came on board in 2001, Keith Moore was inducted in 2002 and Lance Funderburk was added in 2004.

The formal induction ceremony is held in January or February each year.



JESSIE TUGGLE







CHRIS HATCHER







LANCE FUNDERBURK

## King Of The Hill

Valdosta State football has played a large role in the selection of the Division II player of the year, who receives the coveted Harlon Hill Trophy during festivities held in conjunction with the national championship game in early December each year.

In 1994 current Valdosta State head coach Chris Hatcher won the Hill trophy by the second largest vote margin in the 19-year history of the award.

Two years later, Lance Funderburk, his successor as Blazer quarterback, was runnerup for the prestigious honor.

In 2000, then junior quarterback Dusty Bonner was a landslide winner of the award, making Valdosta State one of only three schools to boast multiple winners. And in 2001, Bonner took home the gold once again, becoming only the second player in the history of the award to win it backto-back.

## **Passing In Review**

Year-by-Year Statistics of Valdosta State's Three Most Prolific Quarterbacks

#### Chris Hatcher

1991-94 • 1994 Harlon Hill Trophy Winner

Year	Att	Comp	Int	Pct.	Yards	TDs	
1991	150	81	4	.540	1088	8	
1992	400	264	14	.660	2548	21	
1993	471	335	11	.711	3651	37	
1994	508	367	10	.722	4076	55	
TOTALS	1529	1047	39	.685	11,363	121	

#### Lance Funderburk


1992-96 • 1996 Harlon Hill Trophy Runnerup

Year	Att	Comp	Int	Pct.	Yards	TDs
1992	10	5	1	.500	40	0
1993	41	28	0	.683	220	3
1995	544	356	12	.654	3706	26
1996	532	342	14	.643	4226	38
TOTALS	1127	731	27	.649	8192	67


#### **Dusty Bonner**

#### 2000-01 • 2000 & 2001 Harlon Hill Trophy Winner

Year	Att	Comp	Int	Pct.	Yards	TDs
2000	488	351	8	.719	4126	55
2001	425	298	14	.701	4037	52
TOTAL	S 913	649	22	.711	8163	107



Dusty Bonner - 2000 and 2001



Chris Hatcher 1994 Lance Funderburk 1996 Runner-up

# **Cleveland Field/Bazemore-Hyder Stadium**



## Football Home Of The Blazers

Valdosta State plays its home football games at Cleveland Field/Bazemore-Hyder Stadium, located across the street from University Center, a former shopping plaza acquired by the university which has been beautifully renovated to house additional classrooms and offices for the rapidly growing institution.

The stadium, built in 1922 and named for the late Dr. A.G. Cleveland, who was superintendent of Valdosta City Schools from 1919-1949, was leveled and rebuilt from the ground up following the 2003 season. The result is a state-of-the-art facility featuring a field turf playing surface, locker rooms and press boxes on each side of the stadium. Three prime sections of seating feature theatre-type seats with the remainder having back rests. The stadium seats 10,100 fans.


In the spring of 1996, two legendary Valdosta High School coaches were honored, and the stadium now bears the names of the late Wright Bazemore and the late Nick Hyder.

The Blazers played their first seven seasons at Cleveland Field and returned to the facility 13 years ago to take advantage of its convenient location adjacent VSU's main campus. Facilities in University Center will be available to accommodate Blazer Boosters, and parking is available for tailgate parties on game days.

Blazer football's goal in 2005 for the six regular season home dates will be to improve on the school's 86-28-1 record at Cleveland Field over the years. Since 1994, the Blazers have compiled an impressive 56-13 record at the historic facility.

## CLEVELAND FIELD FACTS

Field Runs: East-West Capacity: 10,100 Built in: 1922 Rebuilt in: 2004 Field Turf Visitors Lockerroom at East End Blazers Locker Room at West End Visitors use North Sideline Blazers Use South Sideline





# Valdosta State 2005 Composite Schedule Of Opponents

* Night Games	Aug. 27	Sept. 3	Sept. 10	Sept. 17	Sept. 24	Oct .1	Oct. 8	Oct. 15	Oct. 22	Oct. 29	Nov. 5
Valdosta State	at Fort Valley State <sup>*</sup> (Macon)	Albany State*	Ouachita Baptist*	at Harding*	Central Arkansas®	at Delta State	Henderson State	at West Alabama	North Alabama (10/20)	at Southern Arkansas	West Georgia
Fort Valley State	Valdosta State <sup>®</sup> (Macon)	at Morehouse*	Lane*	Clark Atlanta (Brunswick)	at Benedict	Miles*	at Kentucky State	at Tuskegee	Stillman	OPEN	Albany State (Columbus)
Albany State	at Miles*	at Valdosta State*	Kentucky State°	at Lane°	at Southern°	Tuskegee*	OPEN	at Clark Atlanta	Benedict	Morehouse*	Fort Valley State (Columbus
Ouachita Baptist	Missouri Southern®	OPEN	at Valdosta State*	West Georgia°	Southern Arkansas* (9/22)	at West Alabama	Arkansas- Monticello	at Arkansas Tech	Central Arkansas	at Delta State	at Harding
Harding	at Southwest Baptist	Missouri Southern*	at West Georgia*	Valdosta State*	at North Alabama*	at Henderson State	Central Arkansas*	at Arkansas- Monticello* (10/13)	at Delta State*	Arkansas Tech	Ouachita Baptist
Central Arkansas	Eastern New Mexico° (Little Rock) (8/25)	at UT Martin° (9/1)	Southern Arkansas*	Henderson State*	at Valdosta State°	North Alabama* (9/29)	at Harding*	Delta State*	at Ouachita Baptist	Arkansas- Monticello*	at Arkansas Tech <sup>*</sup> (11/3)
Delta State	at Pittsburgh State*	- at Texas State®	West Alabama°	at North Alabama*	at Henderson State*	Valdosta State*	Arkansas Tech* (10/6)	at Central Arkansas°	Harding*	Ouachita Baptist	at Arkansas- Monticello
Henderson State	Arkansas- Monticello*	at Stephen F. Austin <sup>*</sup> (9/1)	at Arkansas Tech*	at Central Arkansas	Delta State°	Harding	at Valdosta State	at North Alabama	West Georgia	West Alabama*	at Southern Arkansas
West Alabama	Concordia* 8/25	Lambuth* (9/1)	at Delta State*	Arkansas- Monticello*	at Arkansas Tech*	Ouachita Baptist	at West Georgia	Valdosta State	Southern Arkansas*	at Henderson State*	at North Alabama*
North Alabama	OPEN	Tusculum*	at Arkansas- Monticello*	Delta State*	Harding*	at Central Arkansas* (9/29)	at Southern Arkansas	Henderson State*	at Valdosta State <sup>°</sup> (10/20)	at West Georgia®	West Alabama
Southern Arkansas	Texas A&M- Commerce*	at East Texas Baptist	at Central Arkansas*	Arkansas Tech*	at Ouachita Baptist* (9/22)	at Arkansas- Monticello*	North Alabama	at West Georgia*	at West Alabama°	Valdosta State	Hendersor State
West Georgia	at Presbyterian	Carson- Newman (Rome)	Harding*	at Ouachita Baptist®	Arkansas- Monticello	at Arkansas Tech	West Alabama	Southern Arkansas®	at Henderson State	North Alabama*	at Valdosta State





## 2005 VSU BLAZER FOOTBALL SCHEDULE

DATE	<u>OPPONENT</u>	TIME
Aug. 27	Fort Valley State (Macon)	6 pm
Sept. 3	Albany State	7 pm
Sept. 10	Ouachita Baptist*	7 pm
Sept. 17	at Harding*	7 pm
Sept. 24	Central Arkansas*	7 pm
Oct. 1 (TV)	at Delta State*	7 pm
Oct. 8	Henderson State*+	1 pm
Oct. 15	at West Alabama*	2 pm
Oct. 20 (Thursday - TV)	North Alabama*	8 pm
Oct. 29	at Southern Arkansas*	3 pm
Nov. 5	West Georgia*	1 pm
	* GSC Games +Homecoming	

Colson Printing Company 3305